Export markets and labor allocation in a low-income country

Workshop on Macroeconomic Policy and Income Inequality IMF February 10, 2017

Brian McCaig Wilfrid Laurier University Nina Pavcnik Dartmouth College

Motivation

- Low-income countries have drastically increased their engagement in international trade (Hanson (2012))
 - Low and middle income country share of world exports grows from 21 to 43% between 1992 and 2008
 - Their share of exports in GDP more than doubles from 26 to 55% between 1992 and 2008

Motivation

- 70 to 80% of employment in low-income countries in small, informal, household-run businesses
 - o Gollin (2002, 2008), Nataraj (2011)
- Informal businesses are less productive than formal counterparts
 - La Porta and Shleifer (2008, 2014), Nataraj (2011)
- Systematic negative relationship between prevalence of employment in informal, household businesses and economic development
 - Aggregate income differences across countries reflect inefficient allocation of resources across sectors and firms (Hsieh and Klenow (2009), Restuccia and Rogerson (2008))
 - Reallocation of workers from informal businesses to more productive establishments can increase aggregate productivity

Motivation

- International trade can contribute to economic development through reallocation of workers out of household businesses toward more productive establishments
 - Large literature on trade and labor markets in less developed countries (Goldberg and Pavcnik (2007), Harrison, McMillan, and McLaren (2011))
- An unexplored margin of labor reallocation in response to trade due to a combination of data limits:
 - Only data on formal sector workers,
 - Only data on urban workers, or
 - Unable to observe this margin in the data

This paper

- Examines the relationship between international trade and allocation of labor across the informal and formal sectors in a low-income country
- The labor force module of the Vietnam Household Living Standards Survey includes information on the household business sector
 - The survey records whether a person works for an employer in household business or registered enterprise sector
 - Focus on reallocation across this margin
 - 85% of workers economy wide (66% in manufacturing) employed in household business sector
- Large export shock due to the U.S.-Vietnam Bilateral Trade Agreement (BTA) implemented in December 2001
 - Main policy change is a decline in U.S. tariffs on VN exports
- Evaluate the impact of this reallocation on aggregate labor productivity in manufacturing

Related Literature

- International trade and labor markets
 - Goldberg and Pavcnik (2007), Harrison, et. al. (2011), Kovak (2010), Topalova (2010), McCaig (2011), Menezes-Filho and Muendler (2011)
- Policy distortions and aggregate productivity in developing countries
 - Restuccia and Rogerson (2008), Hsieh and Klenow (2009), Bloom and Van Reenan (2007), McMillan and Rodrik (2011)
 - Prevalence of microenterprises notable component of firm distribution in LDCs
 - Gollin (2002, 2008), Hsieh and Olken (2014), La Porta and Shleifer (2014)
 - Many studies focus on the effects of supply-side constraints on the growth and formalization of microenterprises (Banerjee and Duflo (2005), de Mel, McKenzie, Woodruff (2013))
 - We examine the role of trade distortions, which disproportionally lower profitability of more productive establishments (Melitz (2003))

Roadmap

- Conceptual framework
- The nuts and bolts of the study
 - The U.S-Vietnam Bilateral Trade Agreement
 - Household business definition
 - Data description
 - Empirical methodology
- Findings
- Aggregate productivity gains from reallocation
- Conclusions

Export Costs and Household Business Employment

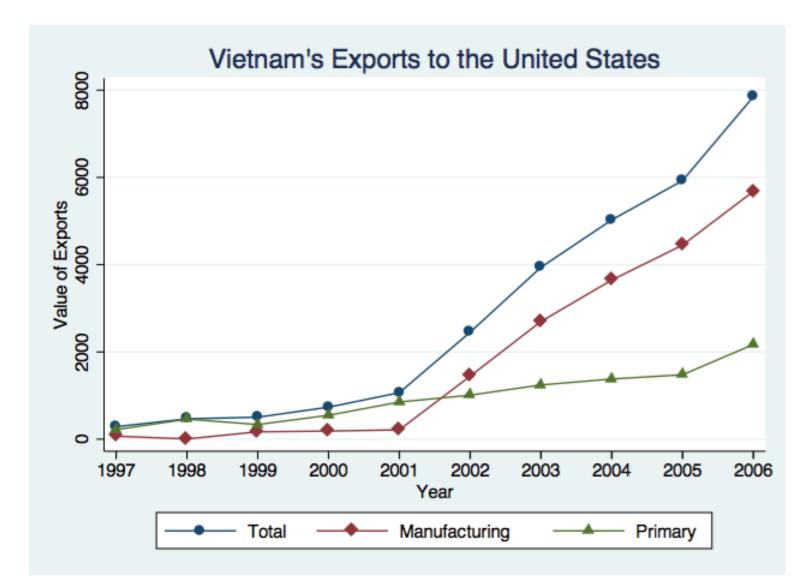
- Expansion in exports due to declines in US tariffs on Vietnamese exports
- Firms differ in profitability due to heterogeneity in marginal cost of production
 - Marginal costs differences could reflect entrepreneurial ability (Lucas (1978)) or productivity (Melitz (2003))
 - Hh businesses relatively less productive (Gollin (2008), La Porta and Shleifer (2014))
- Fixed cost of exporting
 - Declines in export costs disproportionally benefit more productive firms
- Labor reallocates from household businesses toward more productive firms

Export Costs and Household Business Employment

- Household businesses do not need to directly compete with exporting firms in product markets
- General equilibrium effects through labor market
 - Declines in export cost increase aggregate labor demand
 - This increases the opportunity costs of working in a household business (Lucas (1978))
 - Labor reallocates away from household businesses toward other employers
- This channel consistent with increased wages in areas of VN with greater pre-BTA concentration of exporting industries (McCaig (2011))

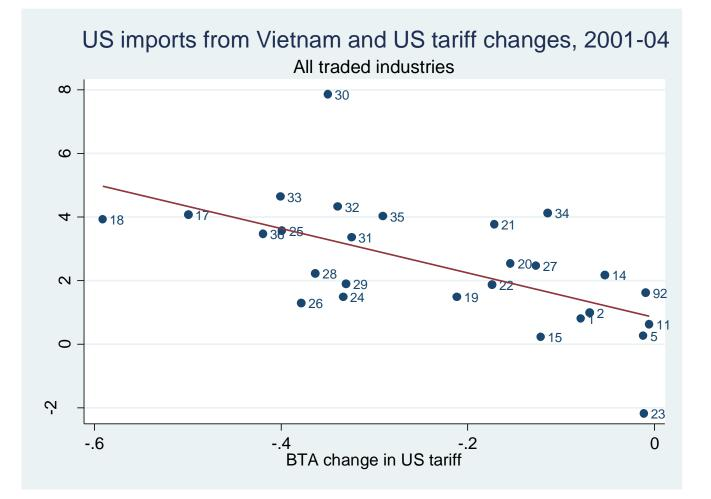
U.S.-Vietnam Bilateral Trade Agreement

- Implemented in December 2001
- Negligible changes in VN import tariff commitments to US
 - MFN tariffs to the US prior to the agreement
 - Long term commitment to improve market access in services, IPR, FDI
- US grants Vietnam "Most Favored Nation" status
 - Vietnam moved from Column 2 to MFN tariff schedule
- Tariffs decline on average by 21.1 percentage points
 - from 23.4 to 2.4%
 - declines vary across industries (St. dev. is 17.9 ppt)
 - largest in manufacturing



- rapid expansion of trade, concentrated in manufacturing
- value of exports to the US more than triples 2001-2004

U.S. Tariff declines and export expansion



- Industries with bigger tariff declines experience bigger export growth
- This pattern not pronounced for exports to the EU, nor in pre-reform data ¹⁶

US tariffs and exports: other high-income market

Industries	Traded	Manufacturing	Traded	Manufacturing	
Destination market	US	US	EU	EU	
Panel A: Change in In exports, 2001 to 2004					
Tariff change	-5.677***	-4.331*	0.372	0.142	
	(1.474)	(2.111)	(0.675)	(1.070)	
Observations	24	19	24	19	
R-squared	0.283	0.119	0.009	0.001	
Panel B: Change in In exports, 1997 to 2000					
Tariff change	-0.808	0.181	0.362	0.823	
	(1.896)	(1.722)	(0.599)	(0.904)	
Observations	24	19	24	19	
R-squared	0.011	0.001	0.011	0.035	

Worker-level Data

- Vietnam Household Living Standards Surveys
 - Nationally representative hh survey with labor market module
 - Two cross sections 2002, 2004
 - 12 month recall (cover 2001 and 2003)
 - Panel subcomponent
 - 1993 and 1998 household surveys for falsification checks
- Usual information on worker demographic characteristics, education, location, industry affiliation
- Information on the industry of employment
 - 60 overall, 34 traded industries, 22 manufacturing
 - Link to industry level measures of tariffs

Household businesses

- Informality is a multidimensional concept
- Vietnam differentiates between household businesses vs. registered enterprises
 - All foreign, state, and collective businesses have to legally register as an enterprise
 - Private businesses can legally operate as a
 - household business
 - registered private enterprise
- Consistent with definition in other countries based on registration of firms

Household business employment

- Information on employer type
 - Self-employment (household farm or a household businesses)
 - Work for another household's business
 - Enterprise sector (private, foreign, state, collectives)
- Indicator for working in a household business
 - 1 if self-employed or work for another household's business
 - 0 if other employer (i.e., enterprise sector)
- Abstract from reallocation of workers within employer groups

Vietnamese non-farm HH businesses

- Predominantly operate in services (70%)
 - 40% in retail, 10% in hotels and restaurants
- 30% operate in manufacturing
- The most common activities within the manufacturing sector
 - Food and beverages (42.6%)
 - Wood processing (17.9%)
 - Clothing and apparel; dressing and dyeing of fur (11.0%)
 - Manufacture of furniture; manufacturing n.e.c. (8.4%)
 - Textiles (7.9%)

Household business employment and tariffs

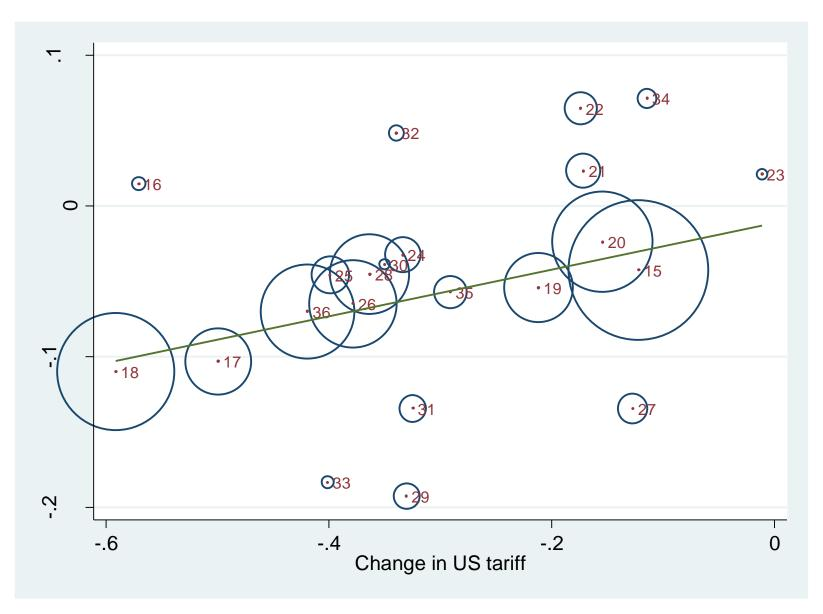
• The relationship between employment in a household business and industry tariffs:

$$H_{ijt} = X_{ijt}b_D + btariff_{jt} + I_j + t_t + p_p + e_{ijt}$$

where

- H is an indicator for employment in hh business
- X is a vector of individual characteristics (age, age squared, education indicators, gender, minority, rural indicator)
- tariff is the U.S. tariff in industry j at time t
- $\circ \ \lambda$ is an industry fixed effect
- t is a time fixed effect
- *p* is a province fixed effect

Hh business employment and tariffs: manufacturing



Household business employment and tariffs

	(1)	(2)	(3)
	Traded	All industries	Manufacturing
Industry tariff	0.209***	0.127***	0.156***
	(0.014)	(0.032)	(0.020)
Worker characteristics	Yes	Yes	Yes
Year fixed effects	Yes	Yes	Yes
Industry fixed effects?	Yes	Yes	Yes
Province fixed effects	Yes	Yes	Yes
Number of industries	34	60	22
Observations	176,546	248,793	27,072
R-squared	0.415	0.591	0.293

- Traded: Avg. tariff declines 21.1 pct. point → 4.4 pct. point decline in hh business employment
- Manufacturing: Avg. tariff decline 30.3 pct. point \rightarrow 4.7 pct point decline

Additional Results

- Falsification Check: No relationship prior to reform
- Greater effects for individuals in internationally integrated provinces
- Greater effects for younger cohorts
- Greater effects for the least and for the most educated
- Results robust to controls for unobserved individual heterogeneity (in a panel subsample)
- Movement across industries in response to tariffs:
 - Structure of industry employment changing *within* the enterprise sector
 - Overall though, little change in industry structure of employment

Potential Aggregate Labor Productivity Gain

- Labor allocation across heterogeneous economic units (sectors, employers) has consequences for aggregate productivity
- Policy distortions and aggregate productivity in developing countries
 - Restuccia and Rogerson (2008), Hsieh and Klenow (2009), Bloom and Van Reenan (2007), McMillan and Rodrik (2011)
- BTA might increase aggregate labor productivity through the reallocation of workers into the enterprise sector

- Focus on manufacturing
- Use standard development accounting approach to compute associated productivity change (Caselli (2005), Gollin, Lagakos, Waugh (2014))
 - Previously applied to productivity gaps between agriculture and nonagriculture

$$\Delta P = s^{BTA} \left(P_e - P_h \right)$$

Where

- *s*^{BTA} is the share of manufacturing workers reallocated to the enterprise sector due to the BTA
- P_e is productivity in the enterprise sector
- $\circ P_h$ is productivity in the household business sector

• We start with the "standard" Cobb-Douglas production function for thinking about how to measure productivity differences across sectors

$$Y_i = A_i K_i^{\alpha} L_i^{1-\alpha}$$

• Under assumptions of perfect competition and markets, this leads to the familiar result:

$$w_i = MRPL_i = (1 - \alpha)ARPL_i$$

- This suggests two approaches for measuring labor productivity gap:
 - ARPL (Gollin, Lagakos, and Waugh (2014))
 - Wages (Vollrath (2014), Herrendorf and Schoellman (2015))

$$\frac{w_e}{w_h} = \frac{MRPL_e}{MRPL_h} = \frac{ARPL_e}{ARPL_h}$$

	Average revenue product of labor	Earnings
Productivity ratio	9.0	1.82
Adjusted for hours & human capital	6.0	1.24
Importance of worker heterogeneity	37%	70%

- Productivity is higher in the enterprise than in the household business sector
 - Consistent with La Porta and Schleifer (2008, 2014), Nataraj (2011), Hsieh and Olken (2014)
- Reallocation of workers would be productivity-enhancing
- Adjust the gap for worker heterogeneity across the two sectors
 - Hours worked
 - Education
 - Accounting for worker heterogeneity matters

- How can one reconcile the estimates of the gap based on ARPL vs. earnings?
- Distortions facing the firms (Hsieh and Klenow (2009))
 - **Profit function:**

$$\pi_{i} = (1 - \tau_{Yi}) P_{i} Y_{i} - (1 + \tau_{Li}) w_{i} L_{i} - (1 + \tau_{Ki}) r_{i} K_{i}$$

• Relationship between ARPL and wage gaps:

$$\frac{w_e}{w_h} \frac{\left(1+\tau_{Le}\right)/\left(1-\tau_{Ye}\right)}{\left(1+\tau_{Lh}\right)/\left(1-\tau_{Yh}\right)} = \frac{MRPL_e}{MRPL_h} = \frac{\left(1-\alpha_e\right)}{\left(1-\alpha_h\right)} \frac{ARPL_e}{ARPL_h}$$

	Average revenue product of labor	Earnings
Productivity ratio	9.0	1.82
Adjusted for hours & human capital	6.0	1.24
Share of hours reallocated	0.050	0.050
Annual productivity change	3.5%	0.5%

- After adjusting for heterogeneity, the ratio is 6.0
- The associated percentage change in productivity due to BTA reallocation from household businesses to enterprises is then 3.5%
- Similar results within textiles and apparel as well as within one major manufacturing centre

Aggregate labor productivity gains

- Allow output-labor elasticity to differ across the two sectors
 - Output-elasticity of 1 and 0.68 in informal and formal sector (Restrepo-Echavarria (2014))
 - Elasticity ratio of about 1.5, MRPL gap drops from 6 to 4
- Measurement concerns:
 - Use of two different surveys:
 - Earnings per worker similar in enterprise sector
 - Gap exists even in data from 2006 from one survey
 - Measurement concerns more severe for microenterprises
 - Understate revenue up to 30% (de Mel et al. (2009)): 6 drops to 4.2
 - Overstate effective hours work (Fafchamps et al. (2014))
- Gap drops from 6 to 3.7 if adjusted for both and to 2.5 if adjusted for outputlabor elasticity as well (1.1% annual gain)

Conclusions

- We find that labor reallocates from hh businesses to the enterprise sector with increased export opportunities
 - Effects bigger for individuals in more internationally integrated provinces and for younger workers
- Demand-side policies, which disproportionally benefit initially more productive firms, aid relative expansion of jobs in the registered enterprise sector in low income countries
- Employment shifts toward industries with greater declines in export costs among VN employers in the enterprise sector
 - Employers in the enterprise sector most directly impacted
- Removal of export distortions predicted to improve aggregate labor productivity through the reallocation to the enterprise sector

Thank you