Kuwait: 2009 Article IV Consultation—Staff Report; Staff Statement; and Public Information Notice on the Executive Board Discussion

Under Article IV of the IMF's Articles of Agreement, the IMF holds bilateral discussions with members, usually every year. In the context of the 2009 Article IV consultation with Kuwait, the following documents have been released and are included in this package:

- The staff report for the Article IV consultation, prepared by a staff team of the IMF, following discussions that ended on February 9, 2009, with the officials of Kuwait on economic developments and policies. Based on information available at the time of these discussions, the staff report was completed on March 25, 2009. The views expressed in the staff report are those of the staff team and do not necessarily reflect the views of the Executive Board of the IMF.
- A staff statement of April 10, 2009, updating information on recent developments.
- A Public Information Notice (PIN) summarizing the views of the Executive Board as expressed during its April 10, 2009, discussion of the staff report that concluded the Article IV consultation.

The policy of publication of staff reports and other documents allows for the deletion of market-sensitive information

Copies of this report are available to the public from

International Monetary Fund • Publication Services 700 19th Street, N.W. • Washington, D.C. 20431 Telephone: (202) 623-7430 • Telefax: (202) 623-7201 E-mail: publications@imf.org • Internet: http://www.imf.org

International Monetary Fund Washington, D.C.

INTERNATIONAL MONETARY FUND

KUWAIT

Staff Report for the 2009 Article IV Consultation

Prepared by Staff Representatives for the 2009 Consultation with Kuwait

Approved by Juan Carlos Di Tata and David Marston

March 25, 2009

- **Discussions:** Held in Kuwait during January 25–February 9, 2009 with Mr. Al-Shamali, Minister of Finance; Sheikh Salem Al-Sabah, Governor of Central Bank of Kuwait; other senior government officials; the Financial Committee of Parliament; and private sector representatives.
- Team: Messrs. Senhadji (Head), Hasan, Charap, Prasad, and Williams (all MCD).
- **Mission Focus:** Impact of the global crisis on the Kuwaiti economy and the appropriate policy response to preserve financial stability and support economic growth.
- **Previous Consultation:** was concluded on April 18, 2008. The PIN of the Executive Board's discussion is available at http://www.imf.org/external/np/sec/pn/2008/pn0867.htm
- Exchange Arrangement: The exchange regime has been reclassified as conventional peg to a basket. Kuwait has accepted the obligations of Article VIII, Sections 2, 3, and 4, and maintains an exchange system free of restrictions on payments and transfers for current international transactions, other than certain security-related restrictions notified to the Fund pursuant to Decision 144-(52/51).
- **Data:** Data are adequate for surveillance but further progress regarding timeliness is needed.

Contents	Page
Executive Summary	3
I. Introduction	4
II. Recent Developments	4
III. Economic Outlook	7
IV. Policy Discussions A. Preserving Financial Stability B. Macroeconomic Policy Mix C. Oil Sector Prospects D. Structural reforms and statistical issues	9 13 15
V. Staff Appraisal	17
Tables 1. Kuwait: Selected Economic Indicators, 2004–09. 2. Kuwait: Summary of Government Finance, 2004/05–09/10. 3. Kuwait: Summary Balance of Payments, 2004–13. 4. Kuwait: Monetary Survey, 2004–09. 5. Kuwait: Illustrative Macroeconomic Baseline Scenario, 2005–13. 6. Kuwait: Financial Soundness Indicators, 2004–08. 7. Kuwait: Vulnerability Indicators, 2004–08.	
Boxes 1. Investment Companies and Financial Sector Vulnerabilities	12

EXECUTIVE SUMMARY

The 2009 Article IV consultation discussions with Kuwait focused on policies to contain the impact of the global financial crisis on the domestic economy.

Economic developments and outlook

Kuwait's macroeconomic performance in 2008 was strong but the outlook has been adversely affected by the global crisis and the sharp fall in oil prices. Real GDP is projected to contract by about 1 percent and inflation is expected to return to single digits. The sharp drop in oil prices will reduce substantially the fiscal and external current account surpluses. The outlook is projected to improve gradually over the medium term with the global recovery, but risks are tilted to the downside. The contentious relationship with parliament has resulted in the resignation of the cabinet—the fourth in two years—in mid-March 2009 and may delay key legislations, including a financial stability plan.

The authorities' views

- The authorities are working on a comprehensive plan to preserve financial stability and support economic activity. While the related legislation is still being debated in parliament, the objective is to restructure systemically important financial institutions that are under stress but solvent, facilitate the exit of insolvent ones, and encourage lending to productive economic activities.
- Fiscal prudence through lower transfers and current expenditure while maintaining capital spending is necessary in light of the sharp decline in revenues and the uncertainty surrounding future oil prices.
- The return to a basket peg has enhanced the flexibility of monetary policy and has kept the Kuwaiti dinar (KD) broadly in line with fundamentals.
- The authorities will continue their ambitious investment plan in the oil sector despite the sharp decline in oil prices.

Staff recommendations

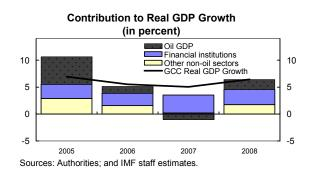
- The authorities' financial stability plan should not prevent the necessary consolidation and restructuring of the financial sector, favor upfront recognition of losses, avoid rewarding excessive risk taking, and minimize fiscal cost. The central bank should strengthen oversight of risk management practices and conduct comprehensive stress tests to assess the impact of a further decline in asset prices and a prolonged period of low growth. These tests would help determine how and whether the authorities should intervene.
- The authorities' financial plan should be complemented by a fiscal stimulus package
 focused on key infrastructure projects. Fiscal reform is key to reducing the dependence
 on oil revenue and preserving long-term sustainability.
- The KD is broadly aligned with fundamentals and the basket peg remains appropriate in the run up to the GCC monetary union.
- Implementation of structural reforms that are critical to private-sector led growth should be expedited.

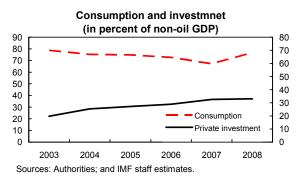
I. Introduction

- 1. The 2009 consultation discussions were held against the backdrop of the global economic slowdown and continued political stalemate.
- While Kuwait continues to enjoy a relatively strong economic and financial position, the sharp decline in oil prices and possibly large losses to the assets managed by the Kuwait Investment Authority (KIA) have weakened this position.
- The cabinet resigned on March 16, 2009—the fourth time in two years—after parliamentarians filed a motion against the prime minister. The Emir dissolved parliament and elections will be held in two months. This contentious relationship with parliament has significantly hampered the pace of economic reforms.
- 2. The main elements of the authorities' economic strategy is to use oil wealth to boost non-oil GDP growth in order to generate private sector employment for Kuwaitis while accumulating public financial assets for future generations. Policy discussions focused on preserving financial stability and cushioning the impact of the global slowdown.

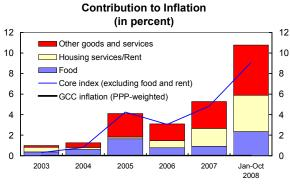
II. RECENT DEVELOPMENTS

- 3. The global crisis has started to weaken economic activity and affected adversely the financial system and the fiscal position.
- **Growth:** Reflecting higher oil production, real GDP growth is estimated at 6.4 percent in 2008, up from 2.5 percent in 2007 (Table 1). Non-oil GDP growth remained robust at about 7.3 percent, supported by strong domestic investment and consumption.





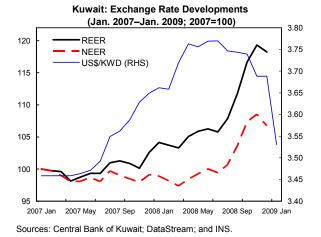
• Inflation: Inflation increased during the first eight months of 2008, peaking at 11.6 percent in August 2008 (year-on-year), driven by higher rent and food prices. It moderated somewhat toward the end of the year, reaching 10.4 percent in November, owing to weaker domestic demand and lower import prices.





Sources: Central Bank of Kuwait; and IMF staff estimates.

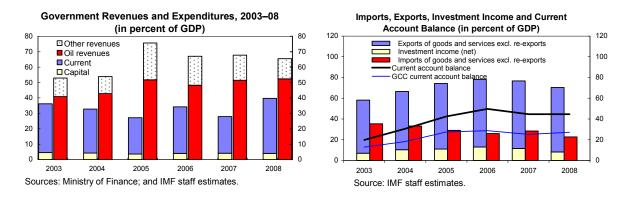
- Exchange rate: After switching back from a dollar to a basket peg in May 2007, the authorities let the KD appreciate against the U.S. dollar in order to slow inflation. This, along with high inflation, led to a 7 percent appreciation in the real effective exchange rate (REER) in 2008.
- **Fiscal and external balances:** High oil prices in the first half of 2008 led to substantial fiscal and current account surpluses. The overall budget surplus



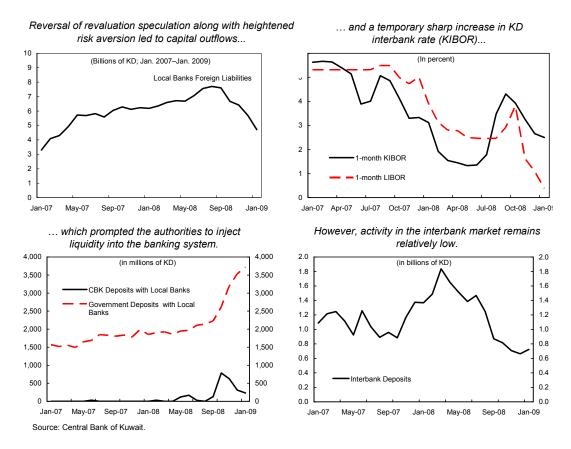
reached 40 percent of GDP in 2007/08 and is estimated at 26 percent in 2008/09, despite a large increase in spending due mainly to the recapitalization of the pension fund (10.5 percent of GDP). The non-oil deficit (excluding oil revenue, income from investments, and recapitalization transfers to the pension fund) as a ratio to non-oil GDP—a measure of the budget's contribution to aggregate demand—rose by 2 percentage points to 61 percent of non-oil GDP in 2008/09 (Table 2). Despite rising imports, the current account is estimated to have recorded a surplus of \$70 billion (45 percent of GDP) (Table 3). Kuwait continues to enjoy a strong economic and financial position (Table 7), but this position is expected to weaken owing to the sharp decline in oil prices and potentially large losses in the value of assets managed by the KIA.

_

¹ The fiscal year starts April 1.

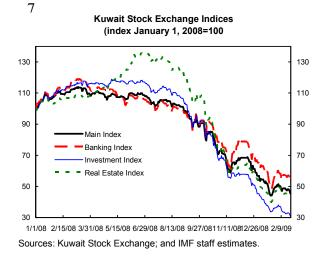


• Money and credit: Broad money and credit growth declined from 19 percent and 36 percent (y-o-y), respectively, in 2007 to 16 percent and 19 percent in 2008, owing to measures introduced by the Central Bank of Kuwait's (CBK) to contain credit growth in the first half of 2008 and tight liquidity conditions in the second half of the year (Table 4).



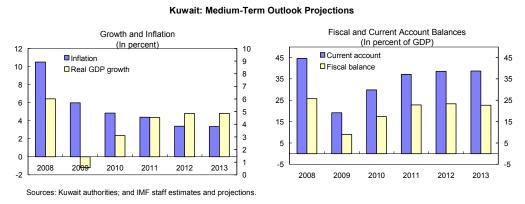
• Financial system: The global financial crisis has affected adversely Kuwait's financial system. Liquidity conditions tightened in the second half of 2008, reflecting capital outflows and rising concerns about counterparty risk. Since the deepening of the global crisis after the fall of Lehman Brothers, the Kuwait Stock Exchange (KSE) index fell by 50 percent, with larger declines in indices for investment and real estate companies. In

October 2008, the third largest bank lost \$1.4 billion, mostly on derivative transactions; in December 2008, the largest investment company in Kuwait defaulted on most of its \$3 billion debt obligations (and is currently negotiating a debt restructuring); and a large Islamic investment company was reported to be seeking to refinance up to \$1 billion in debt.



III. ECONOMIC OUTLOOK

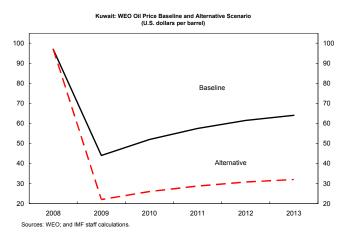
- 4. The economic outturn in 2009 will be driven largely by the fallout from the global slowdown. Real GDP is projected to contract by 1.2 percent in light of lower oil production (-5 percent)² and a decline in non-oil growth to 1 percent owing to weaker activity, particularly in the financial and construction sectors. Lower import prices, weaker domestic demand, and a moderation in rents should bring inflation down from an estimated 10 percent in 2008 to 6 percent in 2009. The fiscal and current accounts surpluses are projected to decline significantly in 2009, owing to lower oil revenue (Table 5).
- 5. The medium-term outlook will depend largely on developments in the global oil market. Implementation of government investment plans and progress with structural reforms to promote private investment are also critical to increase annual growth to the 4–5 percent range. The fiscal and current account positions should improve gradually over the medium-term in line with the projected increase in oil prices.



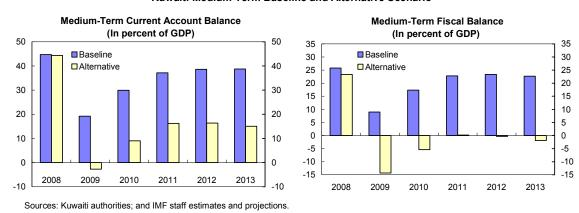
² While Kuwait's production of crude oil averaged 2.68 million barrels per day (mbpd) in 2008, output was reduced to about 2.5 mbpd in February 2009, in line with OPEC's decisions.

6. The major risks to the economic outlook are a rapid deterioration in the balance sheet of financial institutions and a prolonged global recession that could maintain oil prices significantly below the fiscal and current account breakeven points.³ These risks would affect adversely investor and consumer confidence, limit fiscal space, and worsen the growth prospects. An illustrative alternative medium-term scenario assuming a 50 percent

reduction in oil prices relative to the baseline suggests that the fiscal and current account balances would plunge initially into deficit and recover only gradually thereafter. While a deterioration in the geopolitical environment remains an important risk, an improvement in security conditions in Iraq could help the construction and the services sectors since Kuwait has the potential to function as a gateway to Iraq.



Kuwait: Medium-Term Baseline and Alternative Scenario



IV. POLICY DISCUSSIONS

The key challenge for economic policies in the near term is to contain the fallout from the global crisis on the domestic economy. Therefore, discussions focused on the policy response to restore liquidity in the interbank market, clear the credit channel to the private sector, preserve the soundness of the financial system, and support growth.

_

³ The fiscal/current account breakeven point is the oil price at which the fiscal/current account position is balanced. The fiscal and current account breakeven points for 2009 are estimated at \$33 and \$30 per barrel, respectively.

A. Preserving Financial Stability

- 7. The authorities have responded forcefully to stabilize the interbank market and restore liquidity. Following the tightening of liquidity conditions in October 2008, the CBK resorted to direct injection of liquidity in the banking system, supplemented by deposits from government institutions. The CBK expanded its monetary policy tool kit by introducing KD-dollar swaps and repos of varying maturities to facilitate liquidity provision to the financial system. Consequently, interbank rates have come down significantly but activity in the interbank market remains subdued. The authorities attributed the low volumes to heightened uncertainty in global financial markets.
- The authorities indicated that the banking sector has shown strong resilience 8. and remains generally sound, but agreed that risks associated with banks' exposure to asset markets and distressed investment companies have emerged. Despite the difficult conditions, banks maintained a relatively good profitability in 2008.⁴ The authorities reaffirmed that the banking sector have capital adequacy ratios well above the required regulatory norm, low NPLs, and relatively low liquidity risk, 5 owing in part to the CBK's loan-to-deposit prudential ratio that encouraged banks to seek stable domestic sources of funds (Table 6 (FSI)). Staff argued that banks' capital and reserve buffers could deteriorate significantly over the near term as a result of their large exposure to weakening real estate and equity markets and distressed investment companies (ICs).

Banking Sector Pe	rforman	ce and So	oundness	(2004–0	08)							
	(in percent)											
	2004	2005	2006	2007	2008							
					Sept 1/							
Capital Adequacy Ratio	17.3	21.1	21.8	18.5	16							
NPLs to total loans	5.3	5.0	3.9	3.2	3.1							
Before invasion2/	2.9	2.2	1.8	1.4	1							
Since liberation	2.4	2.8	2.1	1.8	2.1							
Provisions for NPLs	82.5	107.2	95.8	92.0	85							
Net Interest Margins	2.8	3.1	3.2	2.5	_							
Return on Assets	2.5	3.0	3.2	3.4	3.2							
Return on Equity	20.9	22.9	27.1	28.1	27.8							
Cost-Income Ratio	25.9	27.3	28.6	28.5	-							



Sources: Kuwaiti authorities: and IMF staff estimates.

2/ Fully provisioned.

9. Investment companies, which invest heavily in stock markets and depend largely on leverage, could be the main source of vulnerability in the financial system. ICs have grown rapidly, their number almost doubling to 99 since 2005, with on-and off-balance sheet

^{1/} Based on 8 major banks.

⁴ Preliminary results for 2008 (covering only 5 out of 9 local banks) report profits, albeit 20 percent lower than in 2007, reflecting in part large provisions.

⁵ Private deposits accounted for about 54 percent, while foreign liabilities accounted for only 15 percent of total bank liabilities at end-2008.

assets representing more than 100 percent of the banking system assets, making them systemically important. Refinancing difficulties and the deterioration of the solvency of some ICs could affect adversely banks' profitability and asset quality directly through lending, and indirectly by exacerbating the negative impact on asset prices, investors' confidence, and corporate sector balance sheet (Box 1). If prolonged and in the absence of an appropriate policy response, these conditions could pose a systemic risk to the financial system and eventually increase the cost of preserving its soundness (Box 2).

- 10. The authorities have taken several measures to preserve financial stability. In addition to restoring liquidity and stabilizing the interbank market, the CBK eased credit conditions—especially for ICs (see below). Following losses recorded by the third largest bank, the CBK successfully facilitated its recapitalization—with shareholders providing 68 percent of the new capital and KIA the rest—and a law guaranteeing customer deposits at local banks was passed. To support the equity market, the government established a long-term fund to invest in the KSE with an initial capital of about \$5.5 billion funded by the KIA and other public entities.
- 11. The authorities have also been working on a comprehensive strategy to maintain financial stability. A draft Financial Stability Law (FSL) was recently adopted by the cabinet and submitted to parliament. The authorities view the law as a precautionary step and while the law covers both banks and ICs, its focus is on preserving the stability of the banking system. While details are still unavailable (the draft law is still being debated in parliament), the objective of the FSL is to restructure systemically important financial institutions that are under stress but solvent, facilitate the exit of insolvent ones, and encourage lending to productive economic activities. The authorities estimated the upfront fiscal cost for the initial FSL draft at about \$5 billion but the cost is likely to be higher for the final draft. Potential help to distressed institutions will carry conditionality, including the right to merge institutions. The draft also provides a resolution framework for insolvent financial institutions. Some parliamentarians have advocated major changes to the FSL and have sought to tie its approval to providing public assistance for household debt, a request that was rejected by the government in the past.
- 12. A key element in the overall strategy for financial stability is to restore normal credit access to the private sector. To facilitate credit growth, the CBK raised the loan-to-deposit ratio from 80 percent to 85 percent, increased bank-specific caps on credit growth by 5 percentage points, and encouraged banks to maintain and renew credit lines to deserving ICs and avoid selling collateral shares in their possession. The FSL envisages providing partial loan guarantees to encourage lending to productive domestic economic activities. Nevertheless, the authorities are aware of the need to strike an appropriate balance between encouraging credit growth and preserving the quality of banks' assets.

Box 1. Investment Companies and Financial Sector Vulnerabilities

Activities and structure: ICs' activities include both proprietary and fiduciary investments. ICs provide asset management services such as brokerage, portfolio management, forward trading, IPOs, local and international fund management and financial services such as corporate finance advisory services (mergers, acquisitions, underwriting, and private placements) and private equity. ICs have grown rapidly, their number almost doubling to 99 since 2005, with \$65 billion and \$95 billion of on- and off-balance sheet assets, respectively, higher than the banking system's assets.

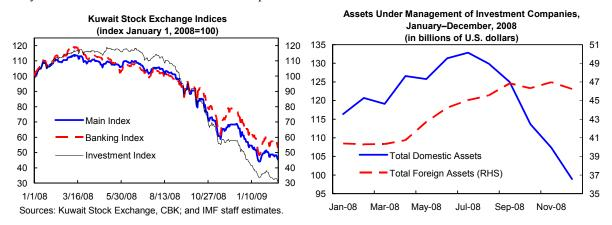
Sources of vulnerability: Several structural characteristics created vulnerabilities in the sector. These include (i) highly leveraged positions, (ii) significant dependence on external financing, (iii) maturity mismatch between assets and liabilities (long term assets such as private equities are financed by short term liabilities), (iv) large exposure to asset markets (equity and real estate), (v) weak disclosure, and (vi) fragmentation of the industry (an average of KD 0.40 billion of assets per investment company).

Investment Companies: Assets and Liabilities

(in billion U.S. dolla	ars)		
	2006	2007	2008
Total Assets	45.0	58.8	64.9
Investments in equities and real estate	28.8	41.2	42.9
of which: foreign assets	16.0	21.5	25.2
Equity	15.8	19.8	22.2
Borrowings from local banks	5.3	9.6	10.6
Other debt	16.3	20.2	22.0
of which: foreign liabilities	8.2	11.5	15.6

Source: The Central Bank of Kuwait.

Global crisis impact: Tight global liquidity conditions exposed vulnerabilities i, ii and iii. Many ICs are facing difficulties maintaining and renewing existing lines of credit, especially foreign lines (\$16 billion), and some have defaulted or are on the brink of default. The fall in assets prices has exposed vulnerability iv. IC assets contracted by \$30 billion to \$148 billion between August and December 2008, reflecting both losses and redemptions by investors. Preliminary nine-month results for 46 listed ICs show a 27 percent decline (\$1 billion) in investment income and \$0.3 billion of unrealized losses. The deepening of the global crisis is likely to have induced further losses and redemptions.



Transmission channels: Bank loans to ICs (12 percent of banks' total loans) have deteriorated in quality. With ICs and banks accounting respectively for 13 percent and 34 percent of KSE market capitalization, deterioration in the solvency of ICs would affect directly the asset quality of banks and indirectly by putting further downward pressure on equity prices; weakening household and non-financial corporate balance sheets. As banks' asset quality deteriorates, so will access to credit, setting in motion a vicious circle.

¹ For example, at end-September 2008, 35 real estate companies with total assets of \$20 billion had invested up to \$4 billion in the KSE. Bank loans to individuals for investing in stocks represent 12 percent of banks' total loans.

Box 2. Banking Sector Stress Test

Scenarios: The stress tests cover various macroeconomic scenarios that differ in their severity. A further

slowdown in the global economy would lower oil revenues, reduce investor and consumer confidence, constrain access to credit, especially for ICs, and depress asset prices. Consequently, loan defaults and losses would increase, especially from risky sectors (construction, real estate, individuals who borrowed to invest in securities, and ICs). This would erode banks' capital due to losses arising from impairment charges (both for lending and investments) and negative mark-to-market valuations. The degree of severity of the scenarios is reflected in the percent of default in loans and the percent of losses in investments.

Banks' Relatively High Risky Assets, 2008

	Share of	Share of	Share of
	total assets	capital	total loans
	(percent)	(percent)	(percent)
Lending to construction	4.3	38.4	7.2
Lending to real estate	14.5	130.2	24.4
Lending for purchase of securities	6.8	63.1	11.8
Lending to investment companies	7.0	64.7	12.1
Other local investments 1/	4.5	40.9	
Foreign investments 1/	5.0	45.5	
Total exposure	42.0	382.8	141.8

Sources: CBK data and IMF staff calculations.

Assumptions: For simplicity and in the absence of detailed information, the analysis assumes that the capital adequacy ratio (CAR) for the banking sector is 16 percent (September 2008 level), no growth in the credit portfolio in 2009, a decline in risk weighted assets equivalent to the increase in NPLs, a 75 percent loss-given-default ratio, a default rate in loans to other sectors equal to ¼ of the default rate of loans to risky sectors, loss in investment equal to the default rate of loans to risky sectors, and regulatory capital equal to owners' equity in December 2008.

Results: The first two scenarios, which assume 5 to 10 percent default/loss rates, indicate that the banking system would remain adequately capitalized although some banks would become undercapitalized. The third and fourth scenarios (15–20 default/loss rates) would make the system undercapitalized. Recapitalizing the banking system to a 12 percent CAR under the fourth scenario would require the injection of at least \$5 billion, equivalent to 5 percent of GDP.

Kuwait: Results of Stress Test for Credit and Market Risk

		Scenarios: D	efault rate in	n loans to ris	sky sectors
	Baseline	and inv	estment loss	s rate (in per	rcent)
	2008	5%	10%	15%	20%
Banks regulatory capital (in million KD)	4,425	3,643	2,861	2,080	1,298
Banks risk weighted assets (in million KD)	27,658	26,275	24,892	23,509	22,126
Capital adequacy ratio (CAR) (in percent)	16.0	13.9	11.5	8.8	5.9
NPLs to total loans (in percent)	3.1	5.9	8.6	11.4	14.2
Recapitalization needs (in million U.S. dollars) 1/	0.0	0.0	443.2	2,617.8	4,792.5
Recapitalization needs (in percent of 2009 GDP)	0.0	0.0	0.4	2.6	4.8

Sources: CBK data and IMF staff analysis

13. The authorities agreed that the following principles should guide the financial stability strategy:

- The strategy should not delay or prevent necessary consolidation and restructuring of the financial sector.
- The strategy should favor upfront recognition of losses, as in the case of the recent bank recapitalization.

^{1/} upper bound

^{1/} This number is a lower bound given that banks differ in CAR.

- Recapitalization of banks should, to the extent possible, rely on the participation of existing shareholders or new private investors.
- To reduce monitoring costs, enhance transparency, and speed up implementation, measures to address stress in financial institutions should be relatively simple.
- An effective communication and coordination plan that details actions and communication at each stage by all necessary parties is key to the success of the strategy.
- 14. The authorities plan to tighten regulatory oversight, especially of ICs. The global financial turmoil has focused attention on the need for stricter regulation and closer supervision of non-bank financial institutions. The authorities are cognizant of the importance of conducting comprehensive stress tests for the financial system, including ICs, particularly to assess the impact of a pronounced decline in real estate prices and further losses in the stock market. To address difficulties in assessing the value of some ICs' foreign assets, the CBK has appointed international experts. The authorities requested an FSAP update in late 2009.

B. Macroeconomic Policy Mix

- 15. While the 2009/10 budget has not been finalized, the authorities announced that capital expenditures will be maintained but current expenditures could be cut. Furthermore, the previously-planned transfer of KD 5.5 billion to the pension fund will be postponed. While some withdrawal of fiscal stimulus is expected, the 2009/10 budget will not imply a significant change in the fiscal stance, given the limited scope for reducing current spending. The non-oil deficit as a share of non-oil GDP is estimated to fall by 3 percentage points to 58 percent in 2009/10.
- 16. In light of the expected economic slowdown, the mission urged the authorities to complement the financial stability package with a fiscal stimulus package. The authorities noted that fiscal prudence was warranted in light of the sharp decline in revenues and the uncertainty surrounding oil price developments. While they agreed with staff that a fiscal stimulus would increase demand, shore up investor confidence, and help stabilize asset markets, they argued that it would have a limited impact on the Kuwaiti economy given the significant leakages through remittances and imports. They also noted that capacity constraints limit their ability to expand capital spending significantly, as evidenced by relatively low implementation rates in recent years.
- 17. If oil prices were to remain low for a prolonged period, the fiscal stance would have to be adjusted to preserve long-term fiscal sustainability and intergenerational equity. This adjustment could be supported by:

- Reducing subsidies for fuel, electricity, and water which, in addition to their substantial fiscal cost (9.5 percent of GDP and 25 percent of total government expenditures), distort prices, misallocate resources, and damage the environmental.
- Reforming the pension system through a restructuring of the contribution and benefit rules so as to ensure its long-term viability.
- Linking salaries and benefits in the public sector to performance in order to limit fiscal costs and increase the incentives to acquire marketable skills.
- Stepping up efforts to introduce the VAT in coordination with other GCC countries.

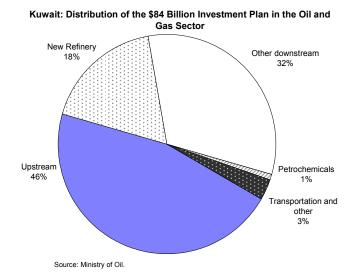
To assess the medium-term impact of short-term policy measures and anchor yearly budgets by medium-term goals, it would be useful to formulate fiscal policy within a medium-term framework. A recent IMF technical assistance mission has made detailed recommendations in this regard.

- 18. The authorities' monetary policy stance remains appropriate in light of the projected weakening of economic activity. The recent easing of the monetary stance and supportive measures—such as the injection of liquidity and the relaxation of the loan-to-deposit ratio—will support macroeconomic and financial stability. Nevertheless, as in many countries, the interest and credit channels of monetary transmission are likely to remain impaired until global market confidence returns. Real interest rates should return to positive territory given the expected decline in inflation.
- 19. The CBK noted that the move to the basket peg has enhanced its flexibility in fine tuning interest rates and managing inflation. The authorities abandoned the peg to the U.S. dollar in May 2007 and reverted to pegging the KD to a basket of currencies with undisclosed weights. This move was motivated partly by rising inflation over the past few years.
- 20. The authorities consider that the current level of the KD is consistent with domestic and external stability. A CGER-type analysis finds the KD to be broadly aligned with its fundamentals (Box 3). The *Equilibrium Real Exchange Rate* (ERER) method finds that the appreciation of the REER in 2008, along with the reversal of terms-of-trade gains toward the end of the year, have brought the REER broadly in line with its equilibrium level by end-2008. Both the Macro Balance (MB) and External Sustainability approaches find the KD to be somewhat overvalued in 2008 but the MB expects the overvaluation to turn to a small undervaluation by 2013.
- 21. The authorities believe that the global crisis provides additional impetus to expedite preparation for the GCC monetary union. At their last meeting in late 2008, the GCC Heads of States reaffirmed their commitment to achieving monetary union by 2010 and agreed to establish a monetary council—a precursor to a GCC central bank—by end-2009.

Regarding the exchange rate regime for the monetary union, the authorities said that all options will be considered.

C. Oil Sector Prospects

22. The authorities reaffirmed that the recent decline in oil prices would not affect Kuwait's upstream and downstream investment plans, as the mediumand long-term outlook for global oil demand remains strong. They plan to increase oil production capacity from the current level of 2.7 mbpd to 3.0 mbpd in 2010 and to 3.2 mbpd in 2013-14. Kuwait finished the first stage of its gas project and is currently producing 150 million cubic feet (mcf). The second stage



(2011–12) would boost production to 400 mcf, while the third stage (2015–16) would increase production to 1.0 billion cubic feet. These expansions will not involve international oil companies (IOCs). The authorities highlighted that these projects would be self-financed, although a need for borrowing might arise if oil prices declined or remained low for a prolonged period. They expected the cost (\$84 billion) to decline, given market developments. Expanding production capacity would not only improve Kuwait's long-term outlook but would also ensure proper utilization/recovery of current fields. While IOCs would bring advanced technology that could lower costs and enhance recovery, lack of political consensus has hindered their involvement.

D. Structural reforms and statistical issues

- 23. **Progress with structural reforms is slow.** With the exception of the capital market law, little progress has been achieved in enacting companies, competition, public-private partnership, and privatization laws. While Kuwait has reduced the marginal corporate tax rate on foreign companies from 55 percent to 15 percent in 2008, some companies underscored the absence of information about the necessary implementing regulations. Slow pace of structural reforms, limited access to land, and heavy bureaucracy have discouraged FDI inflows to Kuwait.
- 24. The authorities are revising the Anti Money Laundering and Combating Financing of Terrorism (AML/CFT) law to make it compatible with international standards. The revised draft law is currently with the Ministry of Finance.

Box 3. Exchange Rate Assessment

A CGER-type analysis indicates that the KD is broadly in line with fundamentals. The results are subject to the well-known estimation difficulties, especially for oil exporting countries.

The equilibrium real exchange rate (ERER) approach¹ suggests that the strengthening of the KD in 2008 and the sharp deterioration in the terms of trade in the second half of 2008 reversed the undervaluation of the KD in 2007 to a small overvaluation (6 percent) by end-2008. The depreciation of the KD in early 2009 should help close this small gap.

An assessment based on the macroeconomic balance (MB) approach using panel estimates for the GCC countries indicates that the current account surplus is slightly below its "norm", but the gap is expected to close over the medium term and by 2013 the KD will slightly be undervalued.²

Under the external sustainability (ES) approach, the projected current account surplus is too low relative to the norm derived from the annuity that would finance a constant per capita non-oil CA deficit, suggesting larger surpluses might be needed to maintain intergenerational equity.³

Projected Current Account and Norms Based on MB and ES Approaches (in percent of GDP)

	Estimated/		
	Projected CA	MB norm	ES norm
2008	44.7	45.4	51.1
2013	38.8	34.6	53.0

Source: IMF staff projections and calculations.

¹ Staff found evidence of a long-run cointegration relationship between the ERER and key fundamentals (notably terms of trade, government expenditure, and investment income).

² Explanatory variables for the current account norm include the fiscal balance, net foreign assets, oil balance, population, and output growth.

³ The calculations assume: (i) reserves of 102 billion barrels; (ii) a 64 percent recovery rate; (iii) production peaking at 2.9 mbd in 2030 and then declining by 2 percent per annum; (iv) beyond 2013 oil prices and the GDP deflator increasing by 3.5 percent a year, real GDP by 2.8 percent, and population by 2 percent; (v) a nominal discount rate and rate of return on assets of 6.5 percent; and (vi) an initial financial wealth of \$0.3 trillion.

25. **More progress is needed to address data weaknesses.** The CPI, national accounts, and especially trade data are made available with a considerable lag.

V. STAFF APPRAISAL

- 26. Kuwait's economy performed strongly in 2008 but important challenges lie ahead. The key short-term challenge is preserving financial stability and cushioning the impact of the global slowdown. Maintaining strong non-oil growth over the medium term will require public spending focused primarily on expanding the economy's productive capacity, as well as implementation of structural reforms that promote private investment.
- 27. Policies to safeguard the soundness of the financial sector should not prevent the necessary consolidation and restructuring of the sector. The government's financial stability package should favor upfront recognition of losses, avoid rewarding excessive risk taking, and minimizes fiscal cost. Staff encourages the authorities to conduct comprehensive stress tests for the overall financial system to assess the impact of a further decline in asset prices and a prolonged period of low growth. This would help determine how and whether the government should intervene. Given the lack of political consensus and low investor confidence, an effective communication strategy would be key to success.
- 28. The central bank should strengthen oversight of risk management practices and encourage restructuring of the IC sector. This would require ensuring the existence of adequate policies and procedures for identifying, monitoring and controlling risks, adopting tighter conditions for granting IC licenses, introducing a minimum set of *fit and proper* criteria for the appointment of IC managers and board members, and enhancing disclosure. These measures, if enforced strictly, would encourage consolidation in the sector, lead to fewer and well-managed institutions, and provide a quality hurdle to entry. Staff welcomes the authorities' interest in undertaking an FSAP update.
- 29. In light of the expected economic slowdown, staff urges the authorities to complement the financial stability package with a well-designed fiscal stimulus package. These packages along with strengthening capital spending capacity would be key to mitigate the negative feedback loop between weakening balance sheets of financial institutions and lower economic activity. A fiscal stimulus would support economic activity not only through the standard multiplier channel but also by shoring up investor confidence. Kuwait's fiscal cushion should allow it to maintain a healthy level of quality capital spending over the next few years without jeopardizing medium-term fiscal sustainability.
- 30. The recent decline in oil prices highlights the importance of fiscal reforms aimed at reducing dependence on oil revenue and rationalizing fiscal spending. These include reducing large subsidies and transfers, reforming the pension system to ensure its long-term viability, linking public sector salaries and benefits to merit, and introducing the VAT in coordination with other GCC countries.

- 31. Staff encourages the authorities to continue implementing their investment program in the hydrocarbon sector to enhance economic prospects and support oil market stability. Participation of IOCs would bring the necessary know-how for the efficient development of the sector.
- 32. **The KD is broadly aligned with its fundamentals.** The current exchange rate regime remains appropriate in the run up to the GCC monetary union.
- 33. The authorities should expedite the structural reforms that are vital to private-sector investment, including key laws regulating private sector activity. Other important measures include streamlining business registration and other administrative barriers to investment, and enhancing access to land for private businesses and individuals.
- 34. Staff welcomes the signing of the treaty to establish the GCC Monetary Union as well as the adoption of the charter for the Monetary Council. Meeting the remaining key prerequisites by the stated deadline of 2010—including developing a monetary and exchange rate policy framework and building the GCC-wide data requirements—remains a challenge.
- 35. A sustained effort to address weaknesses in macroeconomic statistics is needed. In this connection, staff encourages the authorities to conduct a comprehensive review of the role and resources of the General Statistical Office.
- 36. **Kuwait's generous external assistance program is commendable.** The size of Kuwait's foreign aid program is estimated to have averaged about 2 percent of GDP over the past 20 years. Staff encourages Kuwait to continue providing debt relief to all eligible-HIPC countries.
- 37. It is recommended that the next Article IV consultation take place on the standard 12-month cycle.

Table 1. Kuwait: Selected Economic Indicators, 2004-09

				Est.	Proj.	
	2004	2005	2006	2007	2008	2009
Oil and gas sector						
Total oil and gas exports (in billions of U.S. dollars)	27.8	44.1	55.7	60.1	84.1	35.2
Average oil export price (in U.S. dollars/barrel)	34.1	49.1	60.2	67.8	92.4	40.0
Crude oil production (in millions of barrels/day)	2.29	2.57	2.64	2.58	2.68	2.56
Matter all accounts and auton	(Annua	al percentag	e change, u	nless otherw	vise indicated	l)
	17.5	23.6	29.5	31.8	42.5	28.1
	59.4	80.8	101.6	111.8	158.1	99.2
Real GDP (at factor cost)	10.2	10.7	5.2	2.5	6.4	-1.2
Real oil GDP	8.1	11.4	2.9	-2.3	4.2	-4.5
Real non-oil GDP	12.1	10.6	8.3	7.8	7.3	1.0
` ",	1.3 3.9	4.1 3.8	3.1 4.0	5.5	10.5	6.0
Onemployment rate (Nuwaiti Hationals)	3.9					
Investment and savings		(in perce	ent of GDP a	at market pri	ces)	
Total oil and gas exports (in billions of U.S. dollars) Average oil export price (in U.S. dollars/barrel) Crude oil production (in millions of barrels/day) National accounts and prices Nominal GDP (market prices, in billions of Kuwaiti dinar) Nominal GDP (market prices, in billions of U.S. dollars) Real GDP (at factor cost) Real oil GDP Real non-oil GDP CPI inflation (average) Unemployment rate (Kuwaiti nationals) Investment and savings Investment and savings Investment Public Private 1/ Gross national savings Public Private 1/ Savings/investment balance Budgetary operations 2/ Revenue Oil Non-oil, of which: Investment income Expenditures and net lending Current 3/ Capital Balance Domestic financing External financing Non-oil balance (in percent of non-oil GDP) 4/ Total gross debt (calendar year-end) Money and credit Net foreign assets 5/ Net domestic assets Claims on nongovernment sector Broad money Kuwaiti dinar 3-month deposit rate (year average; in percent) Stock market unweighted Index (annual percent change) 6/ External sector Exports of goods Of which: non-oil exports Annual percentage change Imports of goods Annual percentage change	18.2	16.4	16.2	19.4	17.6	14.7
Total oil and gas exports (in billions of U.S. dollars) Average oil export price (in U.S. dollars/barrel) Crude oil production (in millions of barrels/day) lational accounts and prices Nominal GDP (market prices, in billions of Kuwaiti dinar) Nominal GDP (market prices, in billions of U.S. dollars) Real GDP (at factor cost) Real oil GDP Real non-oil GDP CPI inflation (average) Unemployment rate (Kuwaiti nationals) nestment and savings Investment and savings Investment Public Private 1/ Gross national savings Public Private 1/ Savings/investment balance sudgetary operations 2/ Revenue Oil Non-oil, of which: Investment income Expenditures and net lending Current 3/ Capital Balance Domestic financing External financing Non-oil balance (in percent of non-oil GDP) 4/ Total gross debt (calendar year-end) Money and credit Net foreign assets 5/ Net domestic assets Claims on government (net) Claims on nongovernment sector Broad money Kuwaiti dinar 3-month deposit rate (year average; in percent) Stock market unweighted index (annual percent change) 6/ External sector Exports of goods Of which: non-oil exports Annual percentage change Current account In percent of GDP External debt including private sector of which External public and publicly guaranteed debt International reserve assets In months of imports of goods and services Memorandum items: Exchange rate (U.S. dollar per KD, period average) Nominal effective exchange rate (NEER) Nominal effective exchange rate (REER)	3.7	3.0	2.8	3.4	3.1	5.2
	14.5	13.5	13.4	15.8	14.5	9.5
	48.7	58.9	66.1	64.2	62.2	33.9
	36.2 12.5	56.2 2.7	60.8 5.3	57.0 7.1	46.3 15.9	39.6 -5.7
	30.6	42.5	49.8	44.7	44.7	-5.7 19.2
carrigo invocation, salatice	00.0			at market pri		
Budgetary operations 2/		(III perce	int of ODI (at market pin	003)	
	53.8	75.6	67.0	67.8	65.5	48.1
	42.9	51.7	48.3	51.5	52.4	36.8
•	10.9	23.9	18.7	16.3	13.1	11.4
	7.5 32.8	21.4 27.2	15.8 34.2	13.0 27.9	10.0 39.7	7.1 39.2
	28.6	23.6	30.1	23.8	35.7	33.3
	4.2	3.6	4.1	4.1	4.0	5.8
·	21.0	48.5	32.8	39.9	25.8	9.0
•	-5.7	-1.2	-2.8	-3.1	-4.4	-0.8
	-15.4	-47.3	-30.1	-36.8	-21.4	-8.2
, ,	-60.3 17.3	-57.0 11.8	-58.9 8.3	-58.9 6.9	-61.0 5.3	-58.1 8.0
Total gross dest (calcinal year-end)						
Money and credit	(Cital	nges in perc	ent or begin	illing broad i	noney stock)	
	10.3	3.2	12.5	1.1	10.0	1.2
Net domestic assets	1.8	9.1	9.1	18.2	5.6	7.2
	-10.4	-2.6	-6.4	-6.8	-9.0	-1.1
	14.5	17.6	24.5	35.6	19.2	6.4
· · · · · · · · · · · · · · · · · · ·	12.1 1.6	12.3 2.9	21.7 5.0	19.3 5.2	15.6 3.3	8.4 1.6
	33.8	78.6	-12.0	23.6	-37.5	-11
					se indicated)	
External sector	(111 011	1110113 01 0.0	. dollars, un	icos ou ici wi	oc malcatca)	
Exports of goods	30.1	47.0	58.9	63.7	88.2	40.0
	2.3	2.9	3.3	3.6	4.1	4.7
	4.6	23.0	14.5	10.3	13.0	16.0
, ,	-11.7 18.1	-14.2 22.1	-15.4 8.3	-18.5 20.0	-21.2 14.4	-19.7 -7.1
	18.2	34.3	50.6	50.0	70.6	19.0
	30.6	42.5	49.8	44.7	44.7	19.2
Investment Public Private 1/ Gross national savings Public Private 1/ Savings/investment balance udgetary operations 2/ Revenue Oil Non-oil, of which: Investment income Expenditures and net lending Current 3/ Capital Balance Domestic financing External financing Non-oil balance (in percent of non-oil GDP) 4/ Total gross debt (calendar year-end) Ioney and credit Net foreign assets 5/ Net domestic assets Claims on government (net) Claims on nongovernment sector Broad money Kuwaiti dinar 3-month deposit rate (year average; in percent) Stock market unweighted index (annual percent change) 6/ xternal sector Exports of goods Of which: non-oil exports Annual percentage change Imports of goods Annual percentage change Current account In percent of GDP External debt including private sector of which External public and publicly guaranteed debt International reserve assets In months of imports of goods and services Idemorandum items: Exchange rate (U.S. dollar per KD, period average) Nominal effective exchange rate (NEER)	12.1	16.5	26.4	26.3	26.7	
National accounts and prices Nominal GDP (market prices, in billions of Kuwaiti dinar) Nominal GDP (market prices, in billions of U.S. dollars) Real GDP (at factor cost) Real oil GDP Real non-oil GDP CPI inflation (average) Unemployment rate (Kuwaiti nationals) Investment and savings Investment Public Private 1/ Gross national savings Public Private 1/ Savings/investment balance Budgetary operations 2/ Revenue Oil Non-oil, of which: Investment income Expenditures and net lending Current 3/ Capital Balance Domestic financing External financing Non-oil balance (in percent of non-oil GDP) 4/ Total gross debt (calendar year-end) Money and credit Net foreign assets 5/ Net domestic assets Claims on government (net) Claims on nongovernment sector Broad money Kuwaiti dinar 3-month deposit rate (year average; in percent) Stock market unweighted index (annual percent change) 6/ External sector Exports of goods Of which: non-oil exports Annual percentage change Imports of goods Annual percentage change Current account In percent of GDP External debt including private sector of which External public and publicly guaranteed debt International reserve assets In months of imports of goods and services Memorandum items: Exchange rate (U.S. dollar per KD, period average) Nominal effective exchange rate (REER) Real effective exchange rate (REER)	0.7	1.8				
	7.3	8.1	11.8	15.9	17.8	16.9
in months of imports of goods and services	4.6	4.3	5.5	5.7	6.0	6.0
Memorandum items:	(I	Percentage	cnange; unl	ess otherwis	se noted)	
	3.39	3.42	3.45	3.52	3.72	
	-3.9	0.4	0.5	-2.2	0.3	
Real effective exchange rate (REER)	-5.1	2.0	0.9	0.4	7.2	
Sovereign rating (S&P)	A+	A+	A+	AA-	AA-	

Sources: Data provided by the authorities; and Fund staff estimates and projections.

^{1/} Also includes government entities.
2/ Kuwaiti fiscal year ending March 31, e.g. 2007 refers to fiscal year 2007/2008.
3/ In 2006/07 KD 2 billion was transferred to partly cover the actuarial deficit of the Public Pension Fund.

In 2008/09, KD 5.5 billions are budgeted.

^{4/} Excluding investment income and pension recapitalization.
5/ Excludes SDRs and IMF reserve position.
6/ Change in the KSE as of February 5, 2009 for 2009.

20

Table 2. Kuwait: Summary of Government Finance, 2004/05-2009/10 1/

				<u>Budget</u>	Prel.	<u>Budget</u>	Pro	oj.
	2004/05 2	2005/06 2	2006/07	2007/08		2008/09	2008/09	2009/10
				,	ns of KD)			
Total revenue	10.2	19.0	20.1	8.3	23.3	12.5	25.5	14.0
Oil and gas	8.2	13.0	14.5	7.5	17.7	11.7	20.4	10.7
Investment income and transfer of profits of	1.1	E 4	4.7	0.0	4.5	0.0	2.0	0.4
public entities 2/ Other current revenue 3/	1.4 0.6	5.4 0.6	4.7 0.9	0.0 0.9	4.5 1.1	0.0 0.8	3.9 1.2	2.1 1.2
Capital revenue	0.0	0.0	0.0	0.0	0.0	0.0	0.0	0.0
·	6.2	6.8	10.3	11.1	9.6	18.7	15.4	11.4
Total expenditure Current	5.4	5.9	9.0	8.5	8.2	16.7	13.4	9.7
Current excluding recapitalization of social security	5.4	5.9	7.0	8.5	8.2	11.2	9.8	9.7
Wages and salaries	1.9	2.1	2.5	3.0	2.8	3.6	3.5	3.7
Goods and services 4/	1.4	1.4	1.6	1.9	1.8	2.0	2.0	2.1
Interest on domestic debt 5/	0.1	0.1	0.1	0.0	0.1	0.0	0.1	0.1
Transfers abroad	0.1	0.2	0.2	0.4	0.4	0.6	0.5	0.5
Subsidies and transfers 6/7/	1.9	2.1	4.7	3.2	3.2	10.5	7.9	3.3
Of which:								
Recapitalization of social security	0.0	0.0	2.0	0.0	0.0	5.5	4.1	0.0
Capital	0.8	0.9	1.2	2.6	1.4	2.1	1.5	1.7
Overall balance (excluding KIA income)	3.0	9.5	4.9	• •	11.3	• •	7.9	1.5
Overall balance Overall balance exc. oil rev.	4.0 -4.2	12.1 -0.8	9.9 -4.6	-2.8 -10.2	13.7 -4.0	-6.3 -17.9	10.0 -10.4	2.6 -8.1
Overall balance exc. oil rev. and inv. income	-4.2 -5.6	-0.8 -6.2	-4.6 -9.4	-10.2	-4.0 -8.5	-17.9	-10.4	-0.1 -10.1
Financing Demostic (not)	-4.0 -1.1	-12.1 -0.3	-9.9 -0.8	2.8	-13.7 -1.1	6.3	-10.0 -1.7	-2.6 -0.2
Domestic (net) Banks	-1.1 -1.1	-0.3 -0.3	-0.8		-1.1 -1.1		-1.7 -1.7	-0.2 -0.2
Nonbanks	0.0	0.0	0.0		0.0		0.0	0.0
External	0.0	0.0	0.0		0.0		0.0	0.0
Reserve funds 8/	-2.9	-11.8	-9.0		-12.7		-8.3	-2.4
				(In perce	nt of GDP)		
Revenue	53.8	75.6	67.0	24.2	67.8	32.0	65.5	48.1
Oil and gas	42.9	51.7	48.3	21.6	51.5	30.0	52.4	36.8
Investment income	7.5	21.4	15.8	0.0	13.0	0.0	10.0	7.1
Other current revenue 3/	3.1	2.4	2.8	2.5	3.3	2.0	3.0	4.2
Expenditure	32.8	27.2	34.2	32.2	27.9	48.2	39.7	39.2
Current	28.6	23.6	30.1	24.6	23.8	42.9	35.7	33.3
Current excluding recapitalization of social security	28.6	23.6	23.4	24.6	23.8	28.8	25.3	33.3
Wages and salaries	10.2 7.5	8.5 5.8	8.2 5.2	8.7 5.5	8.1 5.2	9.3 5.2	9.0 5.1	12.8 7.2
Goods and noninterest services 4/ Subsidies and transfers	9.8	8.3	15.7	9.2	9.2	26.9	20.2	11.3
Of which: recapitalization of social security	0.0	0.0	6.7	0.0	0.0	14.1	10.5	0.0
Capital	4.2	3.6	4.1	7.6	4.1	5.3	4.0	5.8
				n percent o				
Revenue	110.5	175.0	160.6	57.9	162.5	74.7	152.8	80.1
Expenditure	67.3	62.8	81.9	77.1	66.8	112.4	92.7	65.2
Current excluding recapitalization of social security	58.7	54.6	56.2	58.9	56.9	67.2	59.0	55.5
Wages and salaries	20.9	19.6	19.7	20.7	19.3	21.6	21.0	21.3
Goods and noninterest services 4/	15.3	13.3	12.6	13.2	12.4	12.2	11.8	11.9
Capital	8.6	8.3	9.8	18.2	9.9	12.4	9.3	9.7
Overall balance/GDP	21.0	48.5	32.8	-8.0	39.9	-16.1	25.8	9.0
Non-oil deficit/Non-oil GDP	-44.9	-7.5	-37.1	-71.1	-27.7	-107.6	-62.1	-46.3
Non-oil primary deficit/Non-oil GDP (excluding								
recapitalization of social security and investment income)	-44.9	-57.0	-58.9		-58.9		-61.0	-58.1
Memorandum items: Average oil export price (in U.S. dollar/barrel)	37.8	51.8	62.1	36.0	73.9	50.0	79.3	41.9

Sources: Ministry of Finance; Central Bank of Kuwait; and Fund staff estimates and projections.

^{1/} Coverage of budgetary operations includes the operation of the KIA. Data are on an accrual basis. 2/ Excluded from the national budget presentation. Estimated by Fund staff.

^{3/} Excludes revenues from utility tariffs (which are included in the national budget presentation), but includes UN (Iraq) compensations.

^{4/} Includes other miscellaneous expenditures in FY 07/08 and 08/09.

^{5/} Covers interest payments on the treasury bills and bonds, and on the DCP bonds. Only the latter is included in the national budget presentation.

^{6/} In 2006/07 KD 2 billion was transferred to partly cover the actuarial deficit of the social security fund. In 2008/09 KD 5.5 billion is budgeted.

^{7/} The 2006/07 budget reflects KD195 million on account of a KD 200 one off grant transfer to each Kuwaiti citizen.

Table 3. Kuwait: Summary Balance of Payments, 2004-13

		•			•					
	2004	2005	<u>Prel.</u> 2006	<u>Prel.</u> 2007	<u>Est.</u> 2008	2009	2010	Proj. 2011	2012	2013
	2004	2005	2000			of U.S. do		2011	2012	2013
Current account	18.2	34.3	50.6	50.0	70.6	19.0	33.4	46.2	52.1	56.6
Goods (trade balance)	18.4	32.7	43.5	45.2	67.1	20.3	26.0	30.2	32.2	33.4
Exports	30.1	47.0	58.9	63.7	88.2	40.0	47.7	54.2	58.6	62.6
Oil exports	27.8	44.1	55.7	60.1	84.1	35.2	42.6	48.6	52.6	56.1
Non-oil exports including re-exports 1/	2.3	2.9	3.3	3.6	4.1	4.7	5.2	5.6	6.0	6.5
Of which: re-exports	0.5	0.6	0.5	0.5	0.6	0.7	0.8	0.8	0.9	1.0
Imports	-11.7	-14.2	-15.4	-18.5	-21.2	-19.7	-21.7	-24.0	-26.4	-29.2
Services	-3.8	-3.9	-2.5	-3.1	-3.4	-2.0	-2.1	-2.2	-2.3	-2.5
Transportation	-0.6	-0.6	-0.4	-0.7	-0.7	-0.3	-0.4	-0.5	-0.7	-0.9
Insurance	0.0	0.0	-0.1	-0.1	-0.1	-0.1	-0.1	-0.2	-0.2	-0.2
Travel	-3.5	-4.1	-5.0	-5.9	-6.7	-6.4	-6.8	-7.2	-7.6	-8.0
Other services	0.3	0.9	3.0	3.6	4.1	4.8	5.2	5.7	6.1	6.6
Investment income	6.1	8.9	13.2	12.9	12.9	6.3	15.5	24.8	29.4	33.4
Receipts	6.6	9.4	14.7	15.7	14.2	6.9	16.7	27.0	31.7	35.6
General government 2/	5.2	6.5	9.4	8.5	7.9	3.9	9.3	15.0	17.6	19.9
Other sectors 3/	1.4	2.9	5.3	7.1	6.3	3.1	7.4	12.0	14.0	15.8
Payments	-0.5	-0.6	-1.5	-2.8	-1.3	-0.6	-1.3	-2.2	-2.3	-2.3
General government	0.0	0.0	0.0	0.0	0.0	0.0	0.0	0.0	0.0	0.0
Other	-0.4	-0.5	-1.5	-2.7	-1.3	-0.6	-1.2	-2.2	-2.2	-2.2
Current transfers	-2.6	-3.4	-3.6	-5.1	-6.0	-5.6	-6.0	-6.5	-7.1	-7.7
Capital and financial account	-16.4	-30.1	-50.4	-42.8	-68.6	-19.9	-31.9	-44.6	-50.3	-54.6
Capital account 4/	0.4	8.0	0.9	1.6	1.7	1.7	1.7	1.8	1.8	1.9
Financial account	-16.8	-30.9	-51.3	-44.4	-70.3	-21.6	-33.6	-46.3	-52.1	-56.5
Direct investment	-2.5	-4.9	-8.1	-13.6	-8.6	-2.2	-3.9	-5.3	-6.0	-6.5
Abroad	-2.5	-5.1	-8.2	-13.7	-8.7	-2.3	-4.0	-5.5	-6.2	-6.7
In Kuwait	0.0	0.3	0.1	0.1	0.1	0.1	0.1	0.1	0.1	0.1
Portfolio investment	-13.9	-10.5	-29.1	-40.0	-55.8	-12.5	-21.8	-31.9	-35.6	-37.9
Other investment (net)	-0.4	-15.4	-14.1	9.2	-6.0	-6.9	-7.9	-9.1	-10.5	-12.1
Net errors and omissions 5/	-1.1	-3.4	3.5	-3.1	0.0	0.0	0.0	0.0	0.0	0.0
Overall balance	0.7	8.0	3.7	4.0	2.0	-0.9	1.5	1.7	1.8	2.0
					(In perce	ent of GD	P)			
Memorandum items					•					
Current account/GDP (in percent)	30.6	42.5	49.8	44.7	44.7	19.2	29.9	37.1	38.6	38.8
Current account (excl. oil)/GDP (in percent)	-16.1	-12.1	-5.0	-9.1	-8.6	-16.3	-8.2	-1.9	-0.3	0.3
Investment income/GDP (in percent)	10.3	11.0	13.0	11.6	8.2	6.4	13.9	19.9	21.8	22.9
WEO oil price (dollars per barrel)	37.8	53.4	64.3	71.0	97.0	44.0	52.0	57.5	61.5	64.0
Import growth (in percent)	18.1	22.1	8.3	20.0	14.4	-7.1	10.4	10.4	10.3	10.3
International reserve assets (in millions of U.S. dollars) 6/	7.3	8.1	11.8	15.9	17.8	16.9	18.5	20.2	22.0	23.9
In months of imports of goods and services	4.6	4.3	5.5	5.7	6.0	6.0	6.0	6.0	6.0	6.0

Sources: Central Bank of Kuwait; and Fund staff estimates.

^{1/} Also includes unrecorded oil exports.

^{2/} Kuwait Investment Authority, Kuwait Petroleum Corporation, Kuwait Fund for Arab Economic Development, Public Institute for Social Security, Xuwait Rivestment Authority, Ruwait Petroleum Corporation, Ruwait Fund for Alab Economic Development, Fublic histilute in Kuwait Airways Corporation, and Bank of Savings and Credit.

3/ CBK, local banks, investment companies, exchange companies, insurance companies, and the nonfinancial private sector.

4/ Includes UN war compensation.

5/ Includes other unclassified private sector flows.

6/ Includes SDRs and IMF reserve position.

Table 4. Kuwait: Monetary Survey, 2004-09

End of period	2004	2005	2006	2007	2008	Proj. 2009
			n millions of I		2000	2000
Foreign assets (net) 1/	3,535	3,904	5,545	5,718	7,610	7,876
Central bank	2,165	2,370	3,416	4,327	4,510	4,263
Local banks	1,370	1,534	2,129	1,392	3,100	3,613
Domestic assets (net)	8,120	9,182	10,375	13,269	14,341	15,927
Claims on government (net)	1,246	948	113	-968	-2,675	-2,910
Central bank (net)	-662	-520	-617	-920	-1,124	-1,006
Claims	0	15	0	0	0	0
Deposits	662	534	617	920	1,124	1,006
Local banks (net) Claims	1,908 2,750	1,467	731 2,165	-47 1 012	-1,550 1,095	-1,904 1,985
Government debt bonds	604	2,463 378	176	1,912 0	1,985 0	0
Public debt instruments	2,146	2,085	1,989	1,912	1,985	1,985
Other claims	0	0	0	0	0	0
Deposits	842	996	1,434	1,959	3,535	3,889
Claims on nongovernment sector	10,886	12,937	16,148	21,822	25,460	26,875
Credit facilities	9,867	11,827	14,934	20,139	23,660	24,851
Local investments	1,019	1,109	1,215	1,683	1,800	2,024
Other items (net)	-4,011	-4,702	-5,886	-7,585	-8,444	-8,038
Broad money 2/	11,655	13,086	15,921	18,987	21,950	23,804
Money	3,174	3,727	3,550	4,147	4,370	4,739
Quasi money	8,481	9,359	12,370	14,841	17,580	19,064
Of which: Foreign currency deposits	1,169	1,548	2,245	1,710	1,899	2,060
		(Annua	al percentage	change)		
Foreign assets (net)	43.5	10.4	42.0	3.1	33.1	3.5
Central Bank	10.1	9.5	44.1	26.6	4.2	-5.5
Local banks	175.4	12.0	38.8	-34.6	122.8	16.6
Domestic assets (net)	2.3	13.1	13.0	27.9	8.1	11.1
Claims on Government (net) Claims on nongovernment sector	-46.4 16.1	-24.0 18.8	-88.0 24.8	-953.4 35.1	176.4 16.7	-8.8 5.6
Other items (net)	-6.6	-17.2	-25.2	-28.9	11.3	4.8
, ,	12.1	12.3	21.7	19.3	15.6	8.4
Broad money Money	21.6	17.4	-4.8	16.8	5.4	8.4 8.4
Quasi money	8.9	10.4	32.2	20.0	18.5	8.4
Of which: Foreign currency deposits	18.0	32.4	45.0	-23.8	11.1	8.4
	(Change in	percent of be	eginning of pe	eriod broad i	money sto	ck)
Foreign assets (net)	10.3	3.2	12.5	1.1	10.0	1.2
Central bank	1.9	1.8	8.0	5.7	1.0	-1.1
Local banks	8.4	1.4	4.5	-4.6	9.0	2.3
Domestic assets (net)	1.8	9.1	9.1	18.2	5.6	7.2
Claims on government (net)	-10.4	-2.6	-6.4	-6.8	-9.0	-1.1
Claims on nongovernment sector	14.5	17.6	24.5	35.6	19.2	6.4
Other items (net)	-2.4	-5.9	-9.0	-10.7	-4.5	1.9
Broad money	12.1	12.3	21.7	19.3	15.6	8.4
Money	5.4	4.7	-1.4	3.7	1.2	1.7
Quasi money Of which: Foreign currency deposits	6.6 1.7	7.5 3.3	23.0 5.3	15.5 -3.4	14.4 1.0	6.8 0.7
Momerandum items:			(In norsert)			
Memorandum items: Non-oil GDP/M2	76.4	79.4	(In percent) 76.4	71.9	75.3	71.9
Foreign currency deposits/M2	10.0	19. 4 11.8	76.4 14.1	9.0	8.7	8.7
Private credit/non-oil GDP	115.0	114.8	121.3	144.7	140.7	142.4

Sources: Central Bank of Kuwait; and Fund staff estimates.

^{1/} Excludes SDRs and IMF reserve position.
2/ Excludes deposits with financial institutions which are marginal. For 2007, it was KD 26.1 million.

Table 5. Kuwait: Illustrative Macroeconomic Baseline Scenario, 2005–13

			Est.	Est.			ojections			
	2005	2006	2007	2008	2009	2010	2011	2012	2013	2014
			(P	ercentage cl	hange, unles	s otherwise	specified)			
Production and prices					00.4					
Nominal GDP (KD billions)	23.6	29.5	31.8	42.5	28.1	31.7	35.3	38.3	41.3	44.6
Nominal GDP	34.7	24.9	7.7	33.8	-33.9	12.7	11.3	8.6	7.9	7.8
Nominal non-oil GDP	16.8	17.1	12.2	21.0	3.6	7.4	9.1	8.8	8.8	8.8
Real GDP	10.7	5.2	2.5	6.4	-1.2	2.3	4.4	4.8	4.8	4.8
Real oil GDP	11.4	2.9	-2.3	4.2	-4.5	0.9	1.9	2.1	2.1	1.9
Real non-oil GDP	10.6	8.3	7.8	7.3	1.0	3.0	5.5	6.0	6.0	6.0
Kuwait crude export price (U.S. dollars per barrel)	49.1	60.2	67.8	92.4	40.0	47.9	53.7	56.9	57.5	60.0
Crude oil output (millions of barrels per day)	2.57	2.64	2.58	2.68	2.56	2.58	2.63	2.69	2.75	2.8
Consumer price index	4.1	3.1	5.5	10.5	6.0	4.8	4.4	3.4	3.4	3.4
Public finance 1/			(Percent of 0	GDP, unless	otherwise sp	ecified)			
Revenue, of which:	75.6	67.0	67.8	65.5	48.1	55.1	59.7	59.9	58.8	57.3
	51.7	48.3	51.5	52.4	36.8	39.3	40.1	39.6	38.3	38.2
Oil and gas	21.4	46.3 15.8	13.0	10.0	7.1	11.9	15.9	16.7	36.3 17.0	15.7
Investment income 2/	27.2	34.2								
Expenditure			27.9	39.7	39.2	37.8	36.9	36.5	36.2	32.
Current 3/	23.6	30.1	23.8	35.7	33.3	31.9	30.8	30.0	29.3	25.
Capital	3.6	4.1	4.1	4.0	5.8	5.9	6.1	6.5	6.9	7.4
Fiscal balance (deficit -)	48.5	32.8	39.9	25.8	9.0	17.3	22.8	23.4	22.6	24.8
Fiscal balance excl. inv. income (deficit -)	27.1	17.1	26.9	15.8	1.9	5.4	6.9	6.7	5.6	9.
Non-oil primary deficit/Non-oil GDP (in percent) 4/	-57.0	-58.9	-58.9	-61.0	-58.1	-58.7	-58.4	-57.6	-56.8	-50.2
Money and credit			(Change	in percent o	f beginning o	of period broa	ad money st	ock)		
Foreign assets (net)	3.2	12.5	1.1	10.0	1.2					
Domestic assets (net)	9.1	9.1	18.2	5.6	7.2					
Claims on government (net)	-2.6	-6.4	-6.8	-9.0	-1.1			•••	•••	
Claims on government (net) Claims on nongovernment sector	17.6	24.5	35.6	19.2	6.4					
Broad money	12.3	21.7	19.3	15.6	8.4	***			•••	
bload money	12.3	21.7				 otherwise sp				
Exchange rates			,	r ercent cha	ilige, ulliess	otilei wise sp	ecilieu)			
Exchange rates (U.S. dollar per KD, period average)	3.42	3.45	3.52	3.72	3.53					
Nominal effective exchange rate	0.4	0.5	-2.2	0.3						
Real effective exchange rate	2.0	0.9	0.4	7.2						
			(Percent of 0	GDP, unless	otherwise sp	ecified)			
Balance of payments 5/										
Exports of goods and services excl. re-exports	61.4	64.1	64.0	61.3	49.9	54.2	54.7	54.4	53.8	53.2
Of which: oil and refined products	54.6	54.8	53.8	53.2	35.5	38.1	39.0	38.9	38.4	37.9
Imports of goods and services excl. re-exports	-25.7	-23.7	-26.3	-21.0	-31.5	-32.8	-32.2	-32.3	-32.7	-33.
Investment income (net)	11.0	13.0	11.6	8.2	6.4	13.9	19.9	21.8	22.9	25.8
Current account	42.5	49.8	44.7	44.7	19.2	29.9	37.1	38.6	38.8	40.6
Current account (excluding oil exports)	-12.1	-5.0	-9.1	-8.6	-16.3	-8.2	-1.9	-0.3	0.3	2.
Public sector external assets, billions of U.S. dollars	200.1	245.5	307.4	349.7	388.9	427.5	477.8	535.0	596.5	596.
Public sector external assets 5/	247.6	240.9	264.3	227.0	392.0	382.2	383.8	395.7	408.7	379.2
Saving-investment balance			(Percent of (GDP, unless	otherwise sp	ecified)			
Final consumption	47.9	43.3	42.9	42.2	66.9	58.7	55.2	55.6	56.0	57.
Government	14.9	13.3 30.0	14.0	12.3 29.8	20.3	19.1 39.6	18.1 37.2	17.5 38.1	17.0 39.0	13.8
Private	33.0		28.9		46.6					43.4
Gross domestic investment	16.4	16.2	19.4	17.6	14.7	19.9	22.3	22.4	22.8	22.
Government	3.0	2.8	3.7	3.1	5.2	5.2	5.4	5.7	6.2	6.0
Private	13.5	13.4	15.8	14.5	9.5	14.7	16.9	16.6	16.6	16.
Savings	58.9	66.1	64.2	62.2	33.9	49.8	59.4	60.9	61.5	63.3
Government Saving	56.2	60.8	57.0	46.3	39.6	34.4	40.4	42.4	42.1	43.8
Private Savings	2.7	5.3	7.1	15.9	-5.7	15.4	19.0	18.6	19.4	19.5

Sources: Kuwait authorities; IMF World Economic Outlook; and Fund staff estimates and projections.

^{1/} Fiscal year ending March 31.
2/ Includes profits of public enterprises.
3/ In 2006/07 KD 2 billion was transferred to partly cover the actuarial deficit of the social security fund. In 2008/09 KD 5.4 billions are budgeted.
4/ Non-oil primary deficit is defined as total revenues excluding oil revenues and KIA investment income minus non-interest expenditures and recapitalization of pension.
5/ Staff estimates and projections, based mainly on balance of payment flow data and assuming return on foreign assets close to the LIBOR.

Table 6. Kuwait: Financial Soundness Indicators, 2004-08

	2004	2005	2006	2007	Sept. 2008
Core Set:		(I	n percent)	
Regulatory capital to risk-weighted assets	17.3	21.3	21.8	18.5	16.0
Nonperforming loans net of provisions to capital	5.9		15.2	12.6	15.2
Nonperforming loans to gross loans	5.3	5.0	3.9	3.2	3.1
Nonperforming loans from before invasion	2.9	2.2	1.8	1.4	1.0
Nonperforming loans since liberation	2.4	2.8	2.1	1.8	2.1
Return on assets	2.5	3.0	3.2	3.4	3.2
Return on equity	20.9	22.9	27.1	28.1	27.8
Liquid assets to total assets	13.2	11.1	8.1	7.0	7.7
Liquid assets to short-term liabilities	52.0	47.8			
Net open position in foreign exchange to capital and reserves	8.7	7.4	1.4	1.1	0.4
Encouraged Set:		(In percent)			
Capital to assets	12.1	12.7	11.7	12.0	11.6
Average lending rate 1/	5.6	7.5	8.8	8.3	6.4
Average deposits rate 1/	2.7	3.5	5.5	5.3	4.2
Spread over 3-month deposit rate 1/	3.0	4.0	3.3	3.0	
Foreign-currency-denominated assets to total assets	21.2	18.3	21.4	22.8	25.7
Foreign-currency-denominated liabilities to total assets	20.2	17.3	21.8	24.0	24.1
Loan provisions to nonperforming loans	82.5	107.2	95.8	92.0	84.7
Ratio of banks' lending to banks' capital					
Stock market related 2/	39.3	44.6	50.6	48.2	61.3
Real estate 3/	87.8	90.7	103.7	115.9	124.5
Total (stock market plus real estate)	127.1	135.3	154.3	164.1	185.8
Investment companies' capital and reserves to total assets 4/	30.3	36.2	35.4	34.8	36.0

Source: Central Bank of Kuwait.

^{1/} For local banks.

^{2/} Includes lending for stock purchases of listed and unlisted domestic and foreign companies.

^{3/} Includes only credit to developers (excludes credit to home buyers). Ratios may be overestimated due to problems with loan classification by the local banks.

^{4/} Excluding Islamic institutions.

Table 7. Kuwait: Vulnerability Indicators, 2004–08

	2004	2005	2006	<u>Prel.</u> 2007	<u>Proj.</u> 2008
	(In perd	cent, unle	ss otherv	vise indic	ated)
External solvency indicators					
REER (CPI based, period average) 1/	-5.1	2.0	0.9	0.4	7.2
External debt including private sector (in billions of U.S. dollars)	12.1	16.5	26.4	26.3	26.7
Short-term debt (original maturity; in billions of U.S. dollars) 2	5.9	8.0	12.8	12.7	12.9
Medium- and long-term debt (in billions of U.S. dollars) 3/	6.3	8.5	13.6	13.6	13.8
External debt/GDP 4/	20.4	20.4	26.0	23.5	16.9
External debt/total exports of goods and services	35.8	31.9	39.5	35.9	26.9
Short-term debt/total exports of goods and services	17.4	15.5	19.1	17.4	13.0
External debt service/total exports of goods and services	3.7	1.7	2.3		
Public sector solvency indicators					
General government domestic debt/GDP 5/	17.3	11.8	8.3	6.9	5.3
Interest payments/total revenue	0.8	0.5	0.5	0.4	0.3
Distribution of the public domestic debt by holders					
Local commercial banks	90.7	88.4	89.0	87.7	88.1
Other (including nongovernment public institutions)	9.3	11.1	11.0	12.3	11.9
Oil revenue/total revenue	79.2	70.1	71.2	75.1	79.0
External liquidity indicators					
CBK net foreign assets (in billions of U.S. dollars)	7.3	8.1	11.8	15.8	16.8
CBK gross foreign assets (in billions of U.S. dollars) 6/	7.5	8.5	12.3	16.4	16.7
In months of imports of goods and services	4.6	4.5	5.7	6.3	5.7
Relative to short-term external debt	126.9	106.2	96.0	128.6	129.4
Relative to M0	279.3	268.1	294.6	243.1	278.8
Relative to M1	69.2	66.5	100.0	107.9	102.6
Local banks' net foreign assets (in billions of U.S. dollars)	4.6	5.3	7.4	5.1	11.6
Foreign assets	10.8	13.0	18.1	28.0	32.8
Foreign liabilities	6.2	7.7	10.8	22.9	21.3
Oil exports/total exports	92.3	93.9	94.4	94.3	95.4

Sources: Central Bank of Kuwait; and Fund staff estimates.

^{1/} Percentage changes in period's average.
2/ Short-term data are obtained from the joint BIS-IMF-OECD-World Bank database.

^{3/} Medium- and long-term debt is estimated as a residual.

^{4/} Include private sector's debt.

^{5/} Treasury bills and bonds, and debt purchase bonds.

^{6/} Excludes SDRs and IMF reserve position.

INTERNATIONAL MONETARY FUND

KUWAIT

2009 Article IV Consultation

Informational Annex

Prepared by the Middle East and Central Asia Department

March 25, 2009

Contents	Pag		
I. Fund Relations	2		
II. Relations with the World Bank Group	4		
III. Statistical Issues	6		

APPENDIX I: KUWAIT—FUND RELATIONS

(As of February 28, 2009)

I. **Membership Status:** Joined September 13, 1962 Article VIII on April 5, 1963

II.	General Resources Account:	SDR Million	% Quota
	Quota	1,381.10	100.00
	Fund holdings of currency	1,207.35	87.42
	Reserve position in Fund	173.77	12.58
III.	SDR Department:	SDR Million	% Allocation
	Net cumulative allocation	26.74	100.00
	Holdings	152.67	570.85

IV. Outstanding Purchases and Loans: None

V. Financial Arrangements: None

VI. Lending to the Fund and Grants:

Kuwait has made a contribution to the PRGF-HIPC Trust in support of Fund's concessional assistance to low-income countries. These include an interest-free deposit of SDR 4.2 million with a maturity at end-2018, and a grant contribution of SDR 0.1 million to the PRGF-HIPC Trust.

VII. Exchange Rate Arrangement:

Since May 2007, the Kuwaiti dinar has been pegged to an undisclosed currency basket, reverting to the exchange system before January 2003. Between January 1, 2003 and May 2007, the Kuwaiti dinar had been pegged to the U.S. dollar with a margin of 3.5 percent on either side around the parity exchange rate of 299.63 fils/U.S. dollar. On April 2, 2002 Kuwait notified the Fund, under Decision 144-(52/51), of exchange restrictions it introduced in order to implement UN Security Council resolutions 1373 (2001), 1333 (2000) and 1267 (1999).

VIII. Article IV Consultations:

The last Article IV consultation was completed by the Executive Board on April 18, 2008. The authorities decided to publish the report.

IX. FSAP Participation

An FSAP exercise was conducted in September 2003 in order to assess three international standards and codes (banking, securities, and AML/CFT). A FSSA report was discussed by

the Executive Board along with the staff report for the 2003 Article IV consultation and was issued in May 2004, Country Report No. 04/151.

X. Technical Assistance:

STA	Seminar on GDDS	February 2000
STA	National Accounts and Price Statistics	June 2001–June 2002
FAD	Restructuring Budget Processes	January/February 2002
FAD	A Program for Tax Reform	December 2002
MFD/LEG	Bank Insolvency	October 2004
FAD	Macro Fiscal Unit	February 2009

XI. Resident Representative: None

XII. Kuwait has consented to the quota increase under the Eleventh General Review of Quotas; it has accepted the Fourth Amendment of the Articles of Agreement.

APPENDIX II: KUWAIT—RELATIONS WITH THE WORLD BANK GROUP (As of January 8, 2009)

The Technical Cooperation agreement between the Government of Kuwait and the World Bank has been renewed for three years (January 1, 2007–December 31, 2009) for a nominal allocation of \$8 million.

Ongoing Activities—FY 2009/10

- Country Procurement Assessment (CPAR): The Government of Kuwait is exploring the possibility of joining WTO; as a part of this process, the Bank was asked to assist in the preparation of a Country Procurement Assessment Review (CPAR) and also in drafting new and modernized public procurement law and regulations. The Bank has analyzed the current public procurement system including its policies, organization, procedures and practices to help develop/improve the ability to plan, manage and monitor the procurement process effectively. The CPAR report has been delivered to the client in June 2008; the government is planning a dissemination workshop in February–March 2009.
- Civil Service Council: Review of the Civil Service Remuneration and Benefits System. In September 2007, the Government asked for the Bank's assistance to the Civil Service Commission (CSC) to assess different ways to revise the structure of salary and benefits offered to government employees. Draft report has been completed. Once the translation of the report is done, the CSC will present the report to the Deputy Prime Minister and inform the Bank on the timing of a consultation mission that would validate the empirical results and jointly agree on needed revisions, if any. Following the mission, the Bank will submit the report officially. The Bank is also prepared to initiate a broader labor market study and also assist in a communications campaign.
- Enhancing Transparency, Accountability and Service Delivery: A Memorandum of Understanding on this program was signed in December 2006. In July 2008, the Council of Ministers passed a resolution approving Bank consulting services for this project. The decree created an intergovernmental working team (which also includes representatives from civil society) and designated the Department for Government Performance under the Council of Ministers as the formal counterpart agency. The scope of the project involves assistance in development of anti-corruption regulations and whistle-blower protection legislation, establishment of an agency in charge of enforcement of these policies, and other measures.
- Offset Program: The offset program was established to encourage domestic private investment by providing venture capital and project management. Based on the recommendations of the review of the offset program conducted by the Bank staff in 2005, the Government established a National Offset Company (NOC). A consulting firm (Ernst & Young) retained by the World Bank has developed and delivered a

- proposed business plan for NOC during spring 2008. This project has received enthusiastic support from NOC's management.
- Economic Zones Development. The World Bank is assisting the Foreign Direct Investment Bureau (KFIB) and the Public Authorities for Industry (PAI) in conducting assessment of the development opportunities for several economic and industrial zones in Kuwait. The Bank has procured consulting services for this purpose and is supervising consultants' work. Master plans for two PAI sites (Shadadiyah and Shuaiba) have been delivered, along with engineering drawings for Shadadiyah in October 2008. KFIB and MOCI have also asked for assistance on feasibility study for Abdali EZ, and the Bank is currently considering the request.
- Education Indicators and Assessment Project: Following the completion of the "Education Expenditure Analysis" study, the Bank continues to provide assistance in implementing the recommendations. This is a six-year program, and outcomes of the 2007–08 work include the publication of the annual Kuwait Education Indicators report, capacity building in policy relevant data analysis, implementation of the TIMSS and PIRLS, and possible preparation of an education sector review. The MOE intends to request a second phase of the project which would extend through 2012 to include participation in the next round of assessments and associated report writing as well as continued capacity building in other areas of the KEIAP.

APPENDIX III: KUWAIT—STATISTICAL ISSUES (As of March 13, 2008)

Macroeconomic data are adequate for surveillance, but there is scope for improved compilation of the national accounts and balance of payments statistics through better coordination among statistical agencies.

National Accounts and Production

Recent improvements of national accounts include: change of the base year for the constant price data to 2000 and the estimates of value added for subsidized goods and services of the public utilities sector through the use of input costs (the household expenditure survey was used previously). Starting from the final 2002 data, further improvements are planned for national accounts reflecting the adoption of the 1993 SNA, a sampling frame based on the establishment survey (2002), and the expansion of the coverage of questionnaires. Continued progress, especially in the estimation of value added for the oil sector, requires the dedication of adequate resources and improved coordination between the Ministries of Planning, Oil, and Finance. STA has provided technical assistance to the Ministry of Planning to improve national accounts and price data. It would be useful if the Central Bank of Kuwait (CBK) would publish oil sector information in the *Quarterly Statistical Bulletin* pertaining to output, refining, domestic consumption, export price for crude and refined products and the domestic price of petroleum products. These data are available from the Ministry of Oil.

Price Statistics

CPI weights are based on the 1999–2000 household expenditure survey and were introduced into the index for a reference year of 2002. An improved monthly CPI based on a revised basket has been published in monthly CPI bulletins with about one-month lag. The wholesale price index (WPI) needs to be developed into a producer price index (PPI) which is consistent with the national accounts and includes all domestically produced goods, ex-factory, for the export and the domestic market. Timely and comprehensive labor force data are not available.

Government Finance Statistics

Annual GFS data are reported for publication in the *Government Finance Statistics Yearbook* (GFSY). The major components of its extrabudgetary revenues (investment income and transfers of profits of public institutions), extrabudgetary expenditures (interest on foreign debt and treasury paper), and financing operations conducted by two reserve funds are not reported. Data on investment income, and on interest on foreign debt and treasury paper, however, are usually provided to Article IV consultation missions. The authorities have made some progress in fiscal data presentation, but the lack of a suitable classification of data on the execution of the budget remains a constraint on monitoring effectively fiscal

developments during the year. Moreover, data on the operations of the Public Institute for Social Security are not made available. Sharing of information between various government agencies could be improved. STA has indicated to the authorities that operations of the two reserve funds should be classified as part of government, as they perform activities for public policy purposes (management of debt and assets, and financing of the budget). To this end, reporting subannual GFS in the form of the Statement of Sources and Uses of Cash for the consolidated central government could be encouraged. The authorities have also been briefed on the IMF's ongoing work to enhance the transparency of fiscal accounts and presentations detailed in the "Code of Good Practices on Fiscal Transparency" and were encouraged to adopt some of the practices recommended in the Code. The Public Expenditure Management (PEM) system could usefully be strengthened.

Monetary and Financial Statistics

The CBK reports monetary data to STA on a regular and timely basis. Monetary and financial statistics based on the Standardized Report Forms (SRFs) have been finalized and will be published in the April 2008 issue of the *International Financial Statistics Supplement*. CBK needs to work further to distinguish a number of investment companies that accept deposits from other investment companies that do not accept deposits. Investment companies that accept deposits should appropriately be classified as part of the depository corporations sector. In the current SRFs, all investment companies (including those that accept deposits) are classified as other financial corporations. However, the amount of deposits accepted by investment companies are considered as not significant. CBK staff attended a workshop on harmonizing monetary and financial statistics in the GCC region that was conducted by STA staff in Riyadh in July 2006

Balance of Payments Statistics

The CBK compiles and disseminates detailed annual data in accordance with the methodology of the *BPM5*—quarterly data are provided to Article IV consultation missions. However, data on capital flows of the nonfinancial private sector are limited, which has likely contributed to the "errors and omissions" item. To improve coverage for inward foreign direct investment, the CBK is making efforts to obtain more data by surveying direct investment enterprises identified by the Ministry of Finance. Enhancements have been made in the estimation of travel services and communication services, but further improvements are needed in compilation practices and in the estimation of data on several service items and private transfers.

A major step forward in 2007 was the dissemination of IIP data for 2001–06 in STA publications. However, IIP data exclude the external assets held by the general government due to legal constraints on dissemination (however, loans granted by the Kuwaiti Fund for Arab Economic Development and general government trade credits are included).

The CBK also participated in 2007 in the Coordinated Portfolio Investment Survey (CPIS) with data reported for 2003–2006. These data are for the financial sector acting as end-investors or as intermediaries on behalf of residents and do not include holdings of foreign securities held by government agencies, which comprise the bulk of Kuwait's cross-border holdings.

Data dissemination

Kuwait is one of the first GDDS participants. However, most of its metadata, with the exception of the real sector and socio-demographic metadata, have not been updated since October 2002. The CBK maintains its own webpage where it provides the following data to the public: money and banking statistics; balance of payments statistics; trade balance statistics; exchange rate; GDP by sector and expenditure at current and constant prices; public finance statistics; CPI and WPI; and security market indicators. Similarly, the Ministry of Planning has a webpage where the CSO publishes data on national accounts, prices, and other related statistics. The Ministry of Finance webpage includes detailed data for actual and estimated budget operations. In addition, the Kuwait Stock Exchange webpage provides data on stock market indices, volume and value of securities traded, as well as privatization schedules and other related information.

TABLE OF COMMON INDICATORS REQUIRED FOR SURVEILLANCE

	Date of latest	Date	Frequency	Frequency	Frequency	Memo It	ems: ⁸
	observation (For all dates in table, please use format (dd/mm/yy)	received	of Data ⁷	of Reporting 7	of Publication 7	Data Quality Methodological soundness ⁹	Data Quality Accuracy and reliability ¹⁰
Exchange Rates	10/03/2009	10/03/2009	D	D	D		
International Reserve Assets and Reserve Liabilities of the Monetary Authorities ¹	31/01/2009	28/02/2009	M	M	M		
Reserve/Base Money	31/01/2009	28/02/2009	М	М	M		
Broad Money	31/01/2009	28/02/2009	M	M	M		
Central Bank Balance Sheet	31/01/2009	28/02/2009	M	M	M		
Consolidated Balance Sheet of the Banking System	31/01/2009	28/02/2009	M	M	M		
Interest Rates ²	31/01/2009	28/02/2009	M	M	M		
Consumer Price Index	31/09/2008	31/01/2009	M	M	Q		
Revenue, Expenditure, Balance and Composition of Financing ³ – General Government ⁴	31/09/2008	31/01/2009	Q	Q	Q	Not published on Fund standards	Not published on Fund standards
Stocks of Central Government and Central Government-Guaranteed Debt ⁵	31/09/2008	31/01/2009	Q	Q	Q		
External Current Account Balance	31/09/2008	31/01/2009	Q	Q	Q		
Exports and Imports of Goods and Services	31/09/2008	31/01/2009	Q	Q	Q		
GDP/GNP	31/12/2007	12/02/2009	A	A	A		
Gross External Debt	31/12/2007	12/02/2009	A	A	A		
International Investment Position ⁶	31/12/2008	12/02/2009	A	A	A		

¹ Any reserve assets that are pledged or otherwise encumbered should be specified separately. Also, data should comprise short-term liabilities linked to a foreign currency but settled by other means as well as the notional values of financial derivatives to pay and to receive foreign currency, including those linked to a foreign currency but settled by other means.

² Both market-based and officially-determined, including discount rates, money market rates, rates on treasury bills, notes and bonds.

³ Foreign, domestic bank, and domestic nonbank financing.

⁴ The general government consists of the central government (budgetary funds, extra budgetary funds, and social security funds) and state and local governments.

⁵ Including currency and maturity composition.

⁶ Includes external gross financial asset and liability positions vis-à-vis nonresidents.

⁷ Daily (D); weekly (W); monthly (M); quarterly (Q); annually (A); irregular (I); and not available (NA).

⁸ These columns should only be included for countries for which Data ROSC (or a Substantive Update) has been published.

⁹Reflects the assessment provided in the data ROSC or the Substantive Update (published on ..., and based on the findings of the mission that took place during...) for the dataset corresponding to the variable in each row. The assessment indicates whether international standards concerning concepts and definitions, scope, classification/sectorization, and basis for recording are fully observed (O); largely observed (LO); largely not observed (LNO); not observed (NO); and not available (NA).

¹⁰ Same as footnote 9, except referring to international standards concerning (respectively) source data, assessment of source data, statistical techniques, assessment and validation of intermediate data and statistical outputs, and revision studies.

Statement by the IMF Staff Representative on Kuwait April 10, 2009

- 1. This statement provides information on recent developments in Kuwait that has become available since the staff report was circulated to the Executive Board on March 26, 2009. This information does not change the thrust of the staff appraisal.
- 2. An Amiri decree was issued on March 26, 2009 approving the Financial Stability Law. The law seeks to preserve financial stability by:
- Addressing possible bank undercapitalization through a combination of capital injections and government guarantees.
- Providing support to liquidity-constrained investment companies that are financially
 solvent and with a viable business model through several measures, including
 guaranteeing 50 percent of new loans to these companies. The support to both banks and
 investment companies would be subject to some conditionality, including the authorities'
 right to merge institutions.
- Encouraging lending through government guarantees for 50 percent of new loans from local banks to economic productive sectors (maximum KD 4 billions in two years). The new guaranteed loans cannot be used for speculative investments in equity and real estate markets or for repayment of existing loans.
- Providing a legal framework for resolution of insolvent financial institutions.
- Available information indicates that the budget is broadly in line with the information provided to the mission by the authorities. Current expenditures allocations would remain broadly unchanged relative to the staff report projections, with the increase in salaries, transport and equipment being offset by lower allocations for goods and services. Allocation for construction and maintenance (capital budget) would decline by 24 percent, owing in part to a reduction in purchases of land. With an under-execution of the capital budget of at least 25 percent in recent years, the reduction in the budgetary allocation is unlikely to lead to a significant decline in actual capital spending. The main spending cutback is the cancellation of a one-off payment of KD 5.5 billion (about 13 percent of 2008 GDP) to the pension fund.

INTERNATIONAL MONETARY FUND

Public Information Notice

EXTERNAL RELATIONS DEPARTMENT

Public Information Notice (PIN) No. 09/56 FOR IMMEDIATE RELEASE May 13, 2009

International Monetary Fund 700 19th Street, NW Washington, D. C. 20431 USA

IMF Executive Board Concludes 2009 Article IV Consultation with Kuwait

On April 10, 2009 the Executive Board of the International Monetary Fund (IMF) concluded the Article IV consultation with Kuwait.¹

Background

The 2009 consultation discussions were held against the backdrop of the global financial crisis and the ensuing economic slowdown. Kuwait's economy continued to perform strongly in 2008, although signs of weakness emerged in the second half of the year. The authorities' key challenge in the near term is to preserve financial stability and cushion the impact of the global slowdown.

Real GDP is estimated to have picked up to 6.4 percent in 2008, up from 2.5 percent in 2007, reflecting both higher oil production and robust non-oil GDP growth. Inflation peaked at 11.6 percent (on a year-on-year basis) in August and started to moderate toward the end of 2008 on weaker domestic demand and lower import prices.

High average oil prices contributed to substantial current account and fiscal surpluses in 2008. Despite rising imports, the estimated current account recorded a surplus of 45 percent of GDP and the budget surplus for 2008/09 is estimated at 26 percent of GDP, notwithstanding a large transfer to recapitalize the pension fund (10.5 percent of GDP).

Broad money and credit growth declined in 2008, owing to the Central Bank of Kuwait's (CBK) measures to contain credit growth in the first half of 2008 and tight liquidity conditions in the second

_

¹ Under Article IV of the IMF's Articles of Agreement, the IMF holds bilateral discussions with members, usually every year. A staff team visits the country, collects economic and financial information, and discusses with officials the country's economic developments and policies. On return to headquarters, the staff prepares a report, which forms the basis for discussion by the Executive Board. At the conclusion of the discussion, the Managing Director, as Chairman of the Board, summarizes the views of Executive Directors, and this summary is transmitted to the country's authorities.

half of the year. After switching back from a dollar to a basket peg in May 2007, the authorities let the Kuwaiti dinar (KD) appreciate against the US dollar in order to slow inflation. This, along with high inflation, led to a 7 percent appreciation in the real effective exchange rate (REER) in 2008.

The global financial crisis has affected adversely Kuwait's financial system. Liquidity conditions tightened in the second half of 2008, reflecting capital outflows and rising concerns about counterparty risk. Consequently, the KD interbank rate spiked in October 2008, prompting swift intervention by the authorities through large liquidity injections to stabilize the market. Since the deepening of the global crisis after the fall of Lehman Brothers, the Kuwait Stock Exchange (KSE) index fell by 50 percent. In October 2008, the third largest bank lost \$1.4 billion, mostly on derivative transactions, leading the authorities to guarantee customer deposits at local banks and implement a successful recapitalization plan. In December 2008, the largest investment company in Kuwait defaulted on most of its \$3 billion debt obligations and has been negotiating a debt restructuring.

The economic outlook for 2009 will be driven largely by the fallout from the global slowdown. Real GDP is projected to contract by 1.2 percent in light of lower oil production and a decline in non-oil growth, reflecting weak activity particularly in the financial and construction sectors. Lower import prices, weaker domestic demand, and a moderation in rents should bring inflation down to 6 percent. The fiscal and current accounts surpluses are projected to decline significantly owing to lower oil revenue.

The medium-term outlook will depend largely on developments in the global oil market and progress in the implementation of structural reforms to promote private investment. The fiscal and current account positions should improve gradually over the medium-term in line with the projected increase in oil prices.

The major risks to the economic outlook are a rapid deterioration in the balance sheet of financial institutions and a prolonged global recession that could maintain oil prices below \$50. These risks would affect adversely investor and consumer confidence, limit fiscal space, and worsen the growth outlook.

Executive Board Assessment

Directors commended the Kuwaiti authorities' prudent macroeconomic policies, which have contributed to robust economic growth, strong fiscal and external positions. Looking ahead, Directors indicated that the key challenge faced by the authorities is to preserve financial stability and support economic activity in the face of the global financial and economic crisis.

While the medium-term outlook remains positive, Directors foresaw important challenges ahead for the Kuwaiti authorities. In the near term, the sharp decline in oil prices would affect adversely the fiscal and external balances, large oil production cuts and weaker activity in the non-oil sector are expected to slow real GDP growth, and the credit squeeze and asset price deflation could pose significant risks to the financial system. In the medium term, a key challenge is to use the oil wealth to diversify the economy and boost non-oil GDP growth through private investment.

Directors welcomed the financial system's strength and resilience, while observing that risks have emerged because of the global financial crisis. They commended the Kuwaiti authorities' proactive measures to safeguard financial stability and sustain economic growth, including through the injection of liquidity into the financial system and the adoption of a financial stability law. They stressed that financial sector policies should continue to encourage consolidation and restructuring of financial institutions, upfront recognition of losses, and participation of private investors in the recapitalization of financial institutions.

Directors called for strengthening oversight of risk management practices by ensuring adequate policies and procedures for identifying, monitoring, and controlling systemic risk in the financial system. They emphasized the importance of restructuring the investment companies sector, and welcomed the authorities' interest in undertaking a Financial Sector Assessment Program update. Directors urged the authorities to speed up reform of money laundering and terrorism financing legislation to make it conform to international standards.

Directors commended the authorities' commitment to fiscal prudence and medium-term fiscal sustainability. A number of Directors encouraged a fiscal stimulus to complement the financial stability package, given the expected slowdown in economic activity, Kuwait's strong fiscal position, and the positive effect of a stimulus on investor confidence and private investment. A number of Directors, however, noted the authorities' concerns regarding a fiscal stimulus, including Kuwait's limited absorptive capacity, uncertainty regarding future oil prices, and the possible limited effectiveness of a stimulus due to significant leakages through remittances and imports.

Directors saw a continued need for medium-term fiscal reform aimed at reducing dependence on oil revenue and rationalizing fiscal spending. They encouraged accelerated introduction of a value added tax in coordination with other Gulf Cooperation Council (GCC) countries. They supported the authorities' intention to maintain capital spending while containing current spending, including by curbing large subsidies and transfers, reforming the pension system, and moving to merit-based public sector salaries and benefits.

Directors stressed the importance of expediting the structural reforms that are vital to boosting private sector investment, including enactment of key laws the capital markets, companies, competition, public-private partnership, and privatization laws; streamlining of business registration and other administrative barriers to investment; and enhancement of access to land by private businesses and individuals.

Directors concurred that the pegged exchange rate regime remains appropriate for Kuwait in the run up to the GCC monetary union, and that the recent move to a basket peg may have been helpful in containing inflation. They noted the staff's finding that the Kuwaiti dinar is broadly in line with economic fundamentals. In light of weakening inflationary pressures and the downside risks to economic growth, Directors supported the recent easing of monetary policy.

Directors welcomed the authorities' intention to improve economic statistics, and encouraged them to adopt a program toward subscription to Special Data Dissemination Standard. To

address some data weaknesses, Directors advised conducting a comprehensive review of the role and resources of the General Statistical Office.

Directors commended the authorities for their generous substantial development foreign assistance to low-income countries in and outside the region and their active support for the Heavily Indebted Poor Countries (HIPC) Initiative, and urged the authorities to continue providing debt relief to all eligible-HIPC countries.

Public Information Notices (PINs) form part of the IMF's efforts to promote transparency of the IMF's views and analysis of economic developments and policies. With the consent of the country (or countries) concerned, PINs are issued after Executive Board discussions of Article IV consultations with member countries, of its surveillance of developments at the regional level, of post-program monitoring, and of ex post assessments of member countries with longer-term program engagements. PINs are also issued after Executive Board discussions of general policy matters, unless otherwise decided by the Executive Board in a particular case.

Kuwait: Selected Economic Indicators, 2004-09

Kuwait: Selected Ecor	iomic indicators	, 2004–09				<u> </u>
	2004	2005	2006	<u>Est.</u> 2007	2008	Proj. 2009
Oil and gas sector						
Total oil and gas exports (in billions of U.S. dollars)	27.8	44.1	55.7	60.1	84.1	35.2
Average oil export price (in U.S. dollars/barrel)	34.1	49.1	60.2	67.8	92.4	40.0
Crude oil production (in millions of barrels/day)	2.29	2.57	2.64	2.58	2.68	2.56
	(Annu	ial percenta	age change	e, unless ot	herwise in	dicated)
National accounts and prices						
Nominal GDP (market prices, in billions of Kuwaiti dinar)	17.5	23.6	29.5	31.8	42.5	28.1
Nominal GDP (market prices, in billions of U.S. dollars)	59.4	80.8	101.6	111.8	158.1	99.2
Real GDP (at factor cost)	10.2	10.7	5.2	2.5	6.4	-1.2
Real oil GDP	8.1	11.4	2.9	-2.3	4.2	-4.5
Real non-oil GDP	12.1	10.6	8.3	7.8	7.3	1.0
CPI inflation (average)	1.3	4.1	3.1	5.5	10.5	6.0
Unemployment rate (Kuwaiti nationals)	3.9	3.8	4.0			
Investment and and and		(In per	cent of GD	P at marke	t prices)	
Investment and savings	40.0	40.4	40.0	40.4	47.0	44.7
Investment	18.2	16.4	16.2	19.4	17.6	14.7
Public Private 4/	3.7	3.0	2.8	3.4	3.1	5.2
Private 1/	14.5	13.5	13.4	15.8	14.5	9.5
Gross national savings	48.7	58.9	66.1	64.2	62.2	33.9
Public Private 4/	36.2	56.2	60.8	57.0	46.3	39.6
Private 1/	12.5	2.7	5.3	7.1	15.9	-5.7
Savings/investment balance	30.6	42.5	49.8	44.7	44.7	19.2
Budgetary operations 2/		(III per	cent of GD	P at marke	t prices)	
Revenue	53.8	75.6	67.0	67.8	65.5	48.1
Oil	42.9	75.0 51.7	48.3	51.5	52.4	36.8
Non-oil, <i>of which:</i>	10.9	23.9	46.3 18.7	16.3	13.1	11.4
Investment income	7.5	23.9	15.8	13.0	10.0	7.1
Expenditures and net lending	32.8	27.2	34.2	27.9	39.7	39.2
Current 3/	28.6	23.6	30.1	23.8	35.7	33.3
Capital	4.2	3.6	4.1	4.1	4.0	5.8
Balance	21.0	48.5	32.8	39.9	25.8	9.0
Domestic financing	-5.7	-1.2	-2.8	-3.1	-4.4	-0.8
External financing	-5. <i>1</i> -15.4	-47.3	-30.1	-36.8	-21.4	-8.2
Non-oil balance (in percent of non-oil GDP) 4/	-60.3	-57.0	-58.9	-58.9	-61.0	-58.1
Total gross debt (calendar year-end)	17.3	11.8	8.3	6.9	5.3	8.0
. otal g. ood door (odlorida: your orid)		anges in pe				
Money and credit	(5	goo po		gg 2.0	uuoo,	010011)
Net foreign assets 5/	10.3	3.2	12.5	1.1	10.0	1.2
Net domestic assets	1.8	9.1	9.1	18.2	5.6	7.2
Claims on government (net)	-10.4	-2.6	-6.4	-6.8	-9.0	-1.1
Claims on nongovernment sector	14.5	17.6	24.5	35.6	19.2	6.4
Broad money	12.1	12.3	21.7	19.3	15.6	8.4
Kuwaiti dinar 3-month deposit rate (year average; in percent)	1.6	2.9	5.0	5.2	3.3	1.6
Stock market unweighted index (annual percent change) 6/	33.8	78.6	-12.0	23.6	-37.5	-11
	(In b	illions of U	S. dollars,	unless other	erwise ind	icated)
External sector	`					,
Exports of goods	30.1	47.0	58.9	63.7	88.2	40.0
Of which: non-oil exports	2.3	2.9	3.3	3.6	4.1	4.7
Annual percentage change	4.6	23.0	14.5	10.3	13.0	16.0
Imports of goods	-11.7	-14.2	-15.4	-18.5	-21.2	-19.7
Annual percentage change	18.1	22.1	8.3	20.0	14.4	-7.1
Current account	18.2	34.3	50.6	50.0	70.6	19.0
In percent of GDP	30.6	42.5	49.8	44.7	44.7	19.2
External debt including private sector	12.1	16.5	26.4	26.3	26.7	
of which External public and publicly guaranteed debt	0.7	1.8				
International reserve assets	7.3	8.1	11.8	15.9	17.8	16.9
In months of imports of goods and services	4.6	4.3	5.5	5.7	6.0	6.0
		(Percentag	e change; ı	unless othe	rwise note	ed)
Memorandum items:		_	=			
Exchange rate (U.S. dollar per KD, period average)	3.39	3.42	3.45	3.52	3.72	
Nominal effective exchange rate (NEER)	-3.9	0.4	0.5	-2.2	0.3	
Real effective exchange rate (REER)	-5.1	2.0	0.9	0.4	7.2	
Sovereign rating (S&P)	A+	A+	A+	AA-	AA-	

Sources: Data provided by the authorities; and IMF staff estimates and projections.

1/ Also includes government entities.

2/ Kuwaiti fiscal year ending March 31, e.g. 2007 refers to fiscal year 2007/2008.

3/ In 2006/07 KD 2 billion was transferred to partly cover the actuarial deficit of the Public Pension Fund in 2008/09, KD 5.5 billions are budgeted.

4/ Excluding investment income and pension recapitalization.

5/ Excludes SDRs and IMF reserve position.

6/ Change in the KSE as of February 5, 2009 for 2009.