# Comments on "Applying the Growth Diagnostics Approach: the Case of Bolivia" By Sara Calvo

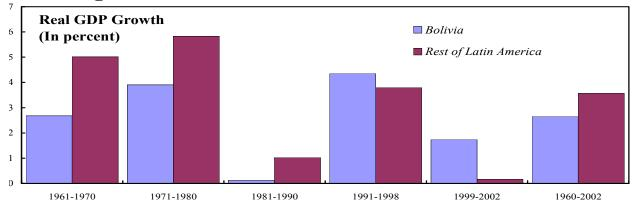
Ravi Balakrishnan IMF

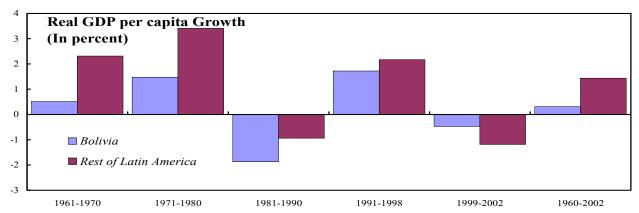
The views expressed in this presentation are those of the author and should not be attributed to the International Monetary Fund, its Executive Board, or its management.

### Stylized Facts on Bolivia

- Over the long run, growth in Bolivia has been poor compared to the rest of South America—especially in per capita terms (see Figure 1).
- As in the rest of South America, the contribution of TFP has been minimal, but capital accumulation has also been low (see Table 1).

Figure 1. Bolivia: Relative Growth Performance





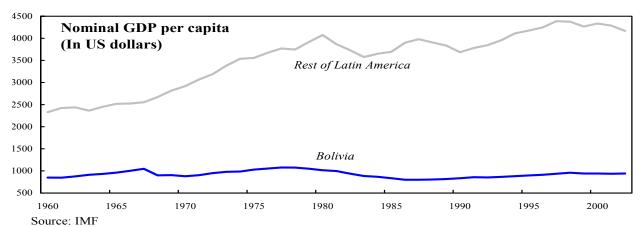


Table 1. Bolivia: Sources of Growth 1971-2002

		tribution	of			
Period	Output	Labor	Ca	pital	TFP	
1971-1980	3.9		1.9	1.7		0.4
1981-1990	0.2		1.8	0.0		-1.7
1991-1998	4.4		1.4	1.1		1.9
1999-2002	1.7		1.2	1.9		-1.3
1971-2002	2.6		1.7	1.0		-0.1
Memorandum item:						
Rest of Latin America 1971-2002	3.1		1.7	1.5		0.0

# Growth Diagnostics approach

- Different countries have different binding constraints to growth.
- Use a decision tree to spot the binding constraint.
- In effect, a checklist and an algorithm for moving through the checklist.

#### Results for Bolivia

- Points to the high risk of appropriation of returns, due to macro and micro risks, as the binding constraint rather than lack of innovation.
- Rules out education and infrastructure as binding constraints.
- No clear conclusion on whether high cost of finance is a binding constraint.

### Positive aspects of approach

- The decision tree provides a nice framework to analyze constraints to growth.
- In the case of Bolivia, the education result shows the potential power of the approach: brain drain, and rates of return and unemployment rates by educational level suggest no shortage of educated labor.

### Problems with the approach

- No clear evidence on a specific binding constraint, but rather many of the usual explanations. Paper points to fiscal and financial sector fragility, poor enforcement of contracts, a poor bankruptcy law, and undiversified exports.
- The evidence ruling out infrastructure and innovation as constraints is not convincing.

#### Innovation

- Paper suggests that innovations are in line with what could be expected given Bolivia's GDP per capita.
- However, Figure 10 shows that at both the 4 and 6 digit level (particularly the latter), Bolivia is below the regression line.
- A larger number of exports to more countries (Table 6), rather than reflecting innovation, could simply reflect increased real globalization.

#### Infrastructure

- The landlocked nature of Bolivia and returns to road rehabilitation of 40-50 percent suggest that inadequate infrastructure is an important impediment to growth.
- Other papers (Lora 2001, IMF 1998) have argued that poor infrastructure is a major impediment.

# Overall thoughts

- In sum, this attempt at analyzing Bolivia through the prism of a growth diagnostics approach does not rule out much as possible binding constraints to growth.
- A growth diagnostics approach is unlikely to be able to substitute for other approaches (such as panel growth regressions), but could provide a useful complement.

# Next Steps

- To "rule in" a small set of binding constraints may require a more detailed comparison of Bolivia with a small set of Latin American countries and/or low income countries that have increased growth after reducing identified binding constraints.
- Two major facts need to be explained in any approach: (i) the lack of convergence of per capita income with the rest of South America; and (ii) the poor contribution of TFP.