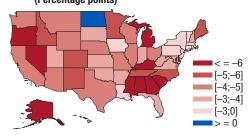
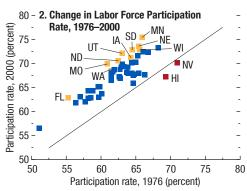
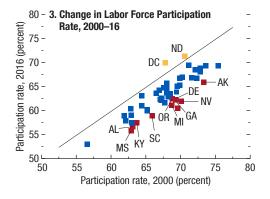
Figure 2.2.1. Labor Force Participation and Change in Labor Force Participation by State

1. Change in Participation Rate, 2000–16 (Percentage points)







Sources: US Bureau of Labor Statistics; US Census Bureau; and IMF staff calculations.

Note: Red markers denote states with decreases (panel 2) or particularly pronounced decreases (panel 3). Gold markers denote states with increases (panel 3) or particularly pronounced increases (panel 2). Labels in the figure use International Organization for Standardization (ISO) state codes.