

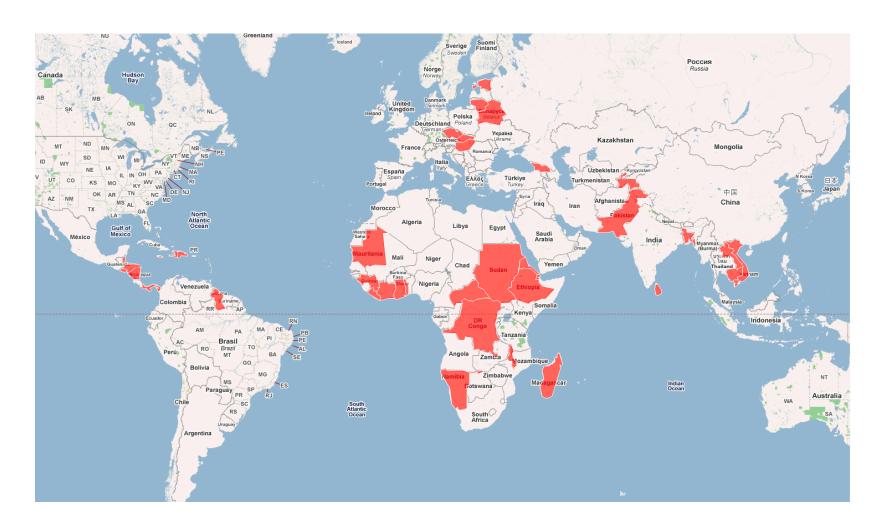
### The Food and Fuel Price Crisis

Seminar on Recent Developments, Macroeconomic Impact, and Policy Responses

September 24, 2008 Washington, DC

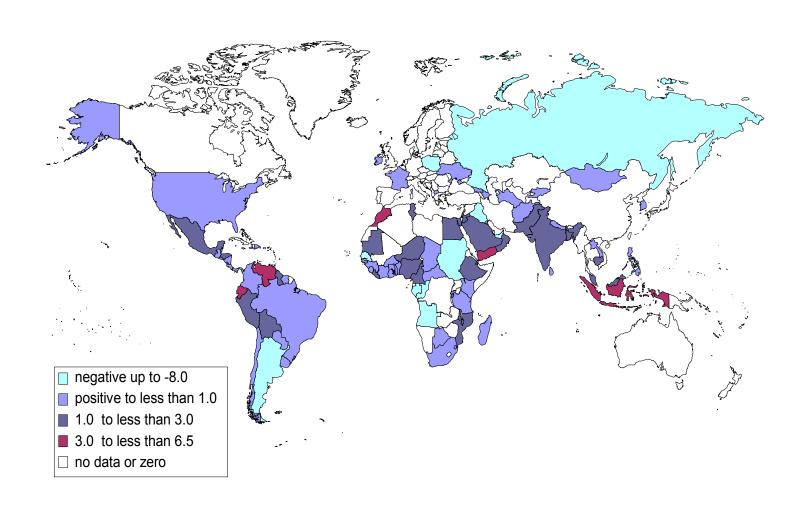
### 50 Countries Still Hurt By Food, Fuel Crisis

Fifty low- and middle-income countries have reserve cover of less than 3 months



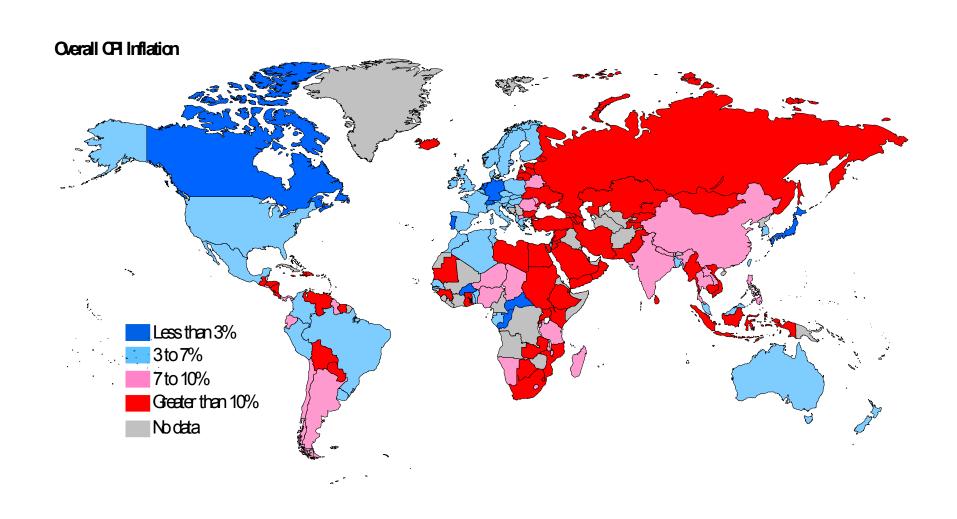
### **Fiscal Costs Are Rising**

In 24 countries, fiscal costs are expected to exceed 2 percent of GDP



### Inflation Is of Increasing Concern

(Pink = 7% to 10%; Red = More than 10%)



### **IMF** Is Helping Countries Manage Impact

### **Stepped Up Lending to 15 Countries**

### **New PRGF Arrangement**

Burundi

Djibouti

Mali

Niger

#### **Additional Financing Under Existing PRGF**

Benin

Burkino Faso

Central African Republic

Grenada

Guinea

Haiti

Kyrgyz Republic

Madagascar

Malawi

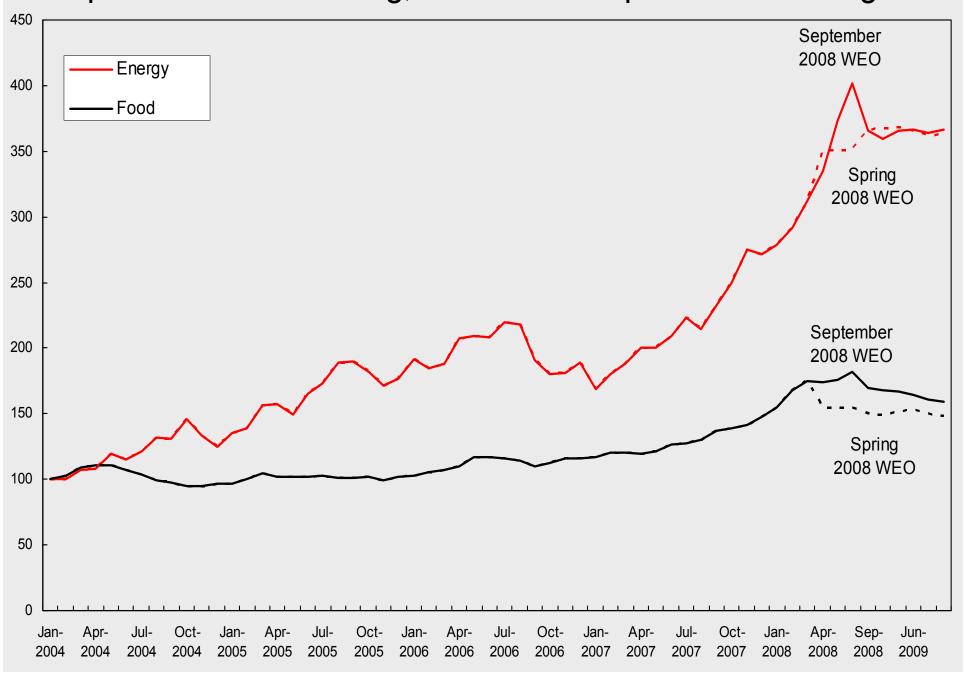
Nicaragua

Togo

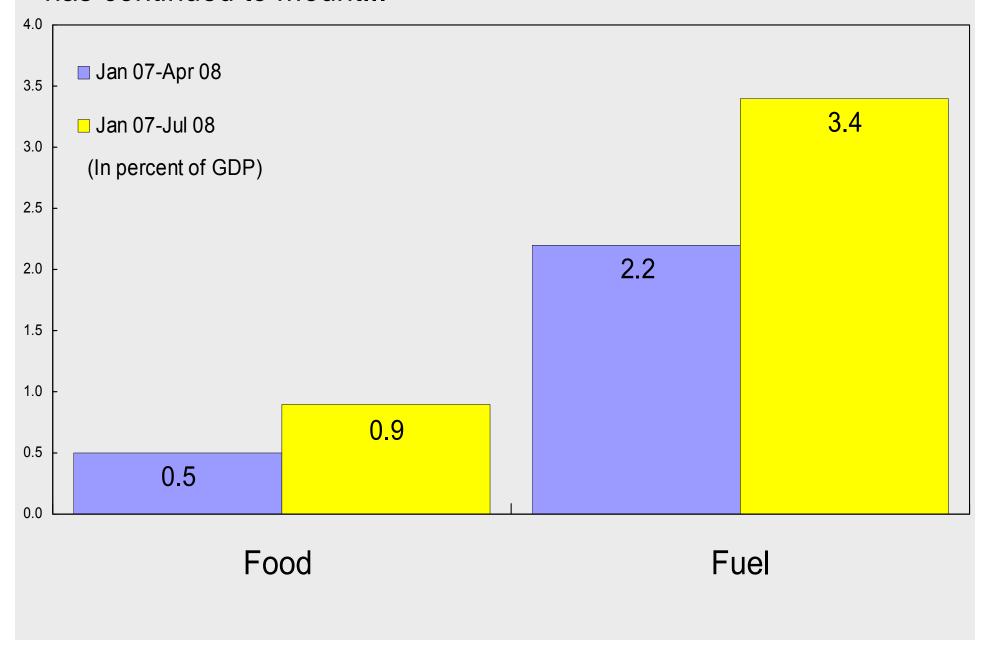
# Food and Fuel Prices—Recent Developments, Macroeconomic Impact, and Policy Response An Update

Hugh Bredenkamp
Strategy, Policy, and Review Department
International Monetary Fund
Washington D.C.
September 24, 2008

### Despite the recent easing, food and fuel prices remain high...



The impact of prices on the BOP of net food- and oil-importing LICs has continued to mount...



# A large number of countries is expected to remain vulnerable at end-2008....

	Spring 2008 WEO	Sept. 2008 WEO
Number of countries impacted 1/ of which PRGF-eligible countries	47 29	50 33
Large reserve declines (versus end-2007) 2/ of which PRGF-eligible countries	15 9	15 10

<sup>1/</sup> Reserve cover below 3 months of imports.

<sup>2/</sup> Drop in reserves larger than 1/2 month of imports.

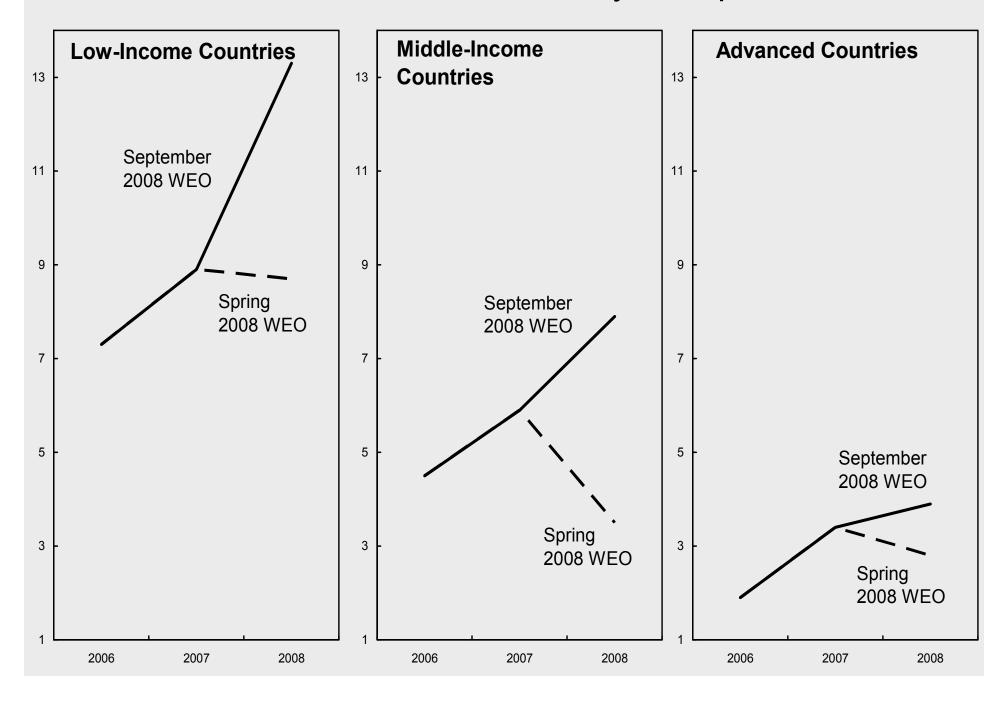
## ....and continue to be vulnerable through 2009.

	2008		2009		
		Sept.	•		
		2008 WEO	Low	High	
Number of countries impacted 1/	50	51	47	58	
Large reserve declines (versus end-2007) 2/	15	23	20	35	

<sup>1/</sup> Reserve cover below 3 months of imports.

<sup>2/</sup> Drop in reserves larger than 1/2 month of imports.

### Inflation has accelerated, contrary to expectations...



### The fiscal costs are also on the rise...

- The use of subsidies and tax cuts to soften the oil price "blow" is spreading.
- ◆ Fuel subsidies account for almost 2/3 of the increase in fiscal costs since 2006.
- ◆ Total cost of food and fuel subsidies is expected to exceed 2 percent of GDP in 24 countries.
- Safety net measures remain poorly targeted.

## Fund financial support is ongoing...

# Additional Financing Under PRGF Arrangements

(in millions of US dollars)

Under new PRGF arrangements (4)	2008
Burundi	17.9
Djibouti	3.7
Mali	28.9
Niger	14.5
Under existing PRGF arrangements (11)	
Benin	14.4
Burkina Faso	14.0
Central African Republic	12.9
Grenada	2.3
Guinea	33.2
Haiti	25.4
Kyrgyz Republic	13.8
Madagascar	28.4
Malawi	16.1
Nicaragua	10.1
Togo	28.4
Total	263.8