

#### 8TH JACQUES POLAK ANNUAL RESEARCH CONFERENCE NOVEMBER 15-16,2007

## **Exchange-Rate Policy Attitudes: Direct Evidence from Survey Data**

Discussion by

Justin Wolfers
Wharton School of Business

Presentation given at the 8th Jacques Polak Annual Research Conference Hosted by the International Monetary Fund Washington, DC—November 15-16, 2007 Please do not quote without the permission from the author(s).

The views expressed in this presentation are those of the author(s) only, and the presence of them, or of links to them, on the IMF website does not imply that the IMF, its Executive Board, or its management endorses or shares the views expressed in the presentation.

#### **Discussion of:**

# **Exchange-Rate Policy Attitudes: Direct Evidence from Survey Data**

by J. Lawrence Broz, Jeffry Frieden and Stephen Weymouth

IMF Jacques Polak Annual Research Conference, Nov. 15 2007

**Justin Wolfers** 

Wharton School, University of Pennsylvania CEPR, CESifo, IZA and NBER

## **Objectives of the paper**

#### Motivation:

- "Exchange rate policy is constrained by contending economic interests and policy preferences, which makes it important to understand those interests and preferences."
- Research question: How does exposure to trade change policy preferences?
  - Exchange Rate Regime
    - "we expect firms with substantial cross-border exposure to be particularly sensitive to currency volatility, and thus to be more satisfied with a fixed exchange rate"
  - Exchange Rate Levels
    - "we expect firms in the tradables sectors to be more satisfied when the currency is weak and more dissatisfied when it is strong"
- Method: Differences-in-differences
  - Are "more exposed" firms "more sensitive" to currency volatility?
  - Are "more exposed" firms "more sensitive" to currency levels?
- Observations
  - Results are replicable
  - Careful treatment of qualitative data and intra-national correlation
  - Novelty: Analysis of stated preferences (cf theory; voter or legislator revealed prefs)

## **Attitudes to Exchange Rate Regimes**

☐ Hypothesis: Cost of XR volatility | exposed >

Cost of XR volatility | not exposed

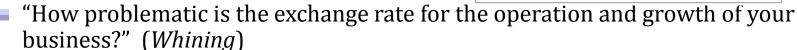
"We want to test the hypothesis that internationally exposed firms prefer

greater currency stability"

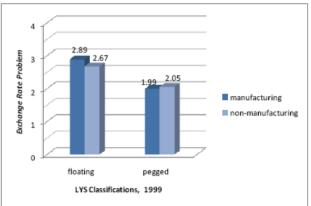
Figure 3: Manufacturing vs. Non-Manufacturing Average Responses, by Exchange Rate Regime

#### ■ Implementation:

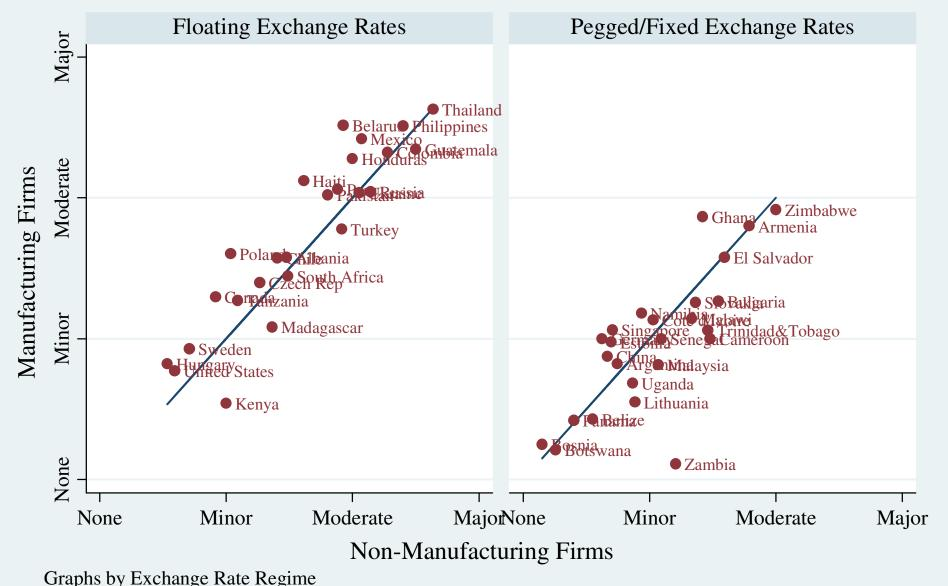
- "internationally exposed firms"
  - Manufacturing firms
  - Tradable = manufacturing + agriculture
  - Exporter: Firm exports some product
- "prefer"



- "greater currency stability"
  - Pegged exchange rate regime (v. floating)
- Method: Simple difference-in-difference ("Whining" | exposed – "Whining" | not exposed)<sup>Floating</sup> > ("Whining" | exposed – "Whining" | not exposed)<sup>Peg</sup> Valid if: Cost of XR volatility ⇔ d "Whining" / dXR regime Is this stated preference?



#### How problematic is the exchange rate for... your business

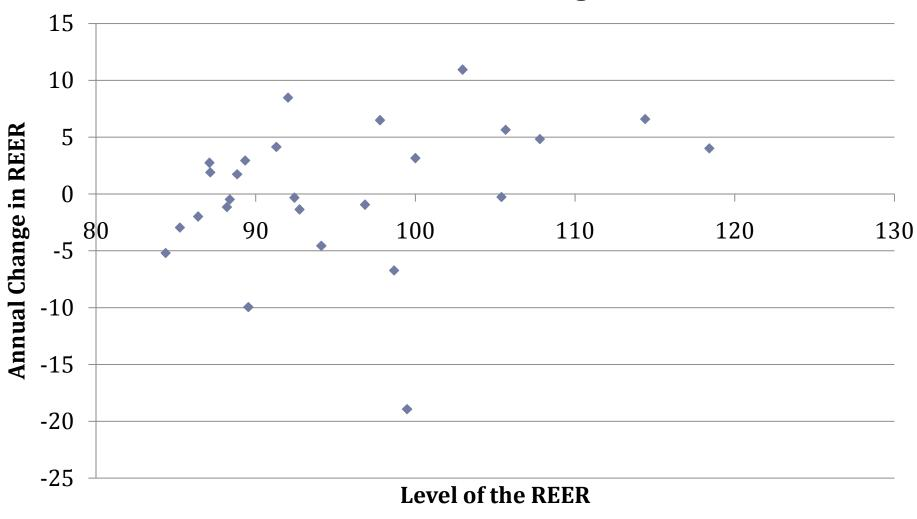


## **Attitudes to Exchange Rate Levels**

- □ Hypothesis: dSatisfaction | dREER tradable > dSatisfaction | dREER non-tradable
  - "we expect firms in the tradables sectors to be more satisfied when the currency is weak and more dissatisfied when it is strong"
- Implementation:
  - "in the tradables sectors"
    - Manufacturing firms
    - Tradable = manufacturing + agriculture
    - **Exporter:** Firm exports some product
  - "to be more satisfied"
    - "How problematic is the exchange rate for the operation and growth of your business?"
  - "when the currency is weak" / "when it is strong"
    - Annual change in real effective exchange rat
      - Claimed to be a proxy for REER level
      - May instead proxy for REER volatility
- □ Issues:  $dWhining \mid d\Delta REER \text{ tradable} > dWhining \mid d\Delta REER \text{ non-tradable}$ 
  - Change v. level of REER
  - Does Whining = Satisfaction?
    - What does it mean for the exchange rate to be "problematic"?
      - "If the exchange rate would rise x%, my profits would rise y%"
      - If dProfit/dREER is constant: Firms in the tradable sector should always whine
      - If d²Profit / dREER² >0: Firms in the tradable sector should whine when REER is high
      - If dProfit/dREER<sup>2</sup> >0: Firms in the tradable sector should whine following REER appreciation

## **Level and Changes of REER**

#### **U.S. Real Effective Exchange Rate**



## **Dependent Variable: Exchange Rate Problems**


- □ From paper: "How problematic is the exchange rate for the operation and growth of your business?"
- ☐ From survey instrument:

"Please judge on a four point scale how problematic are the following factors for the operation and growth of your business.

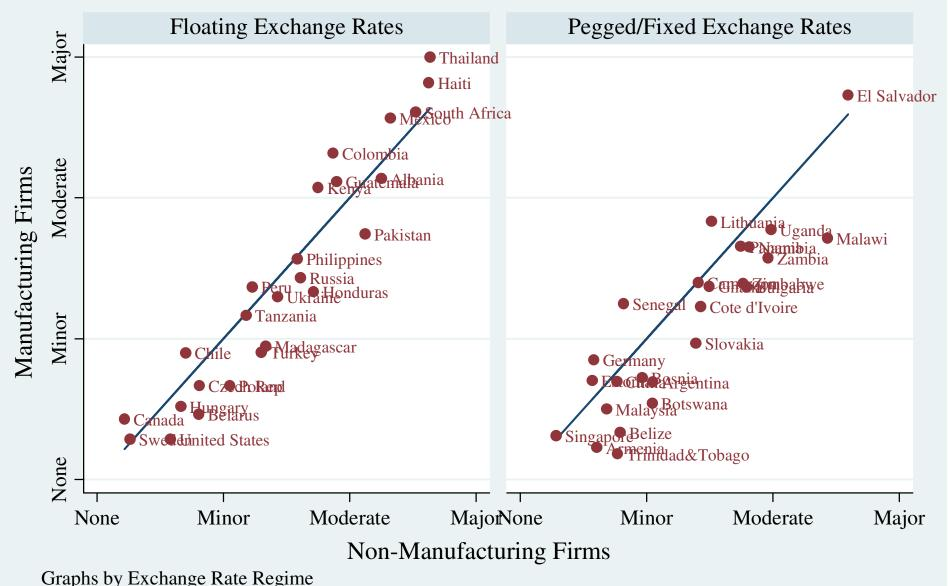
(Please do not select more than 3 obstacles as 'major' (4) and please circle the single most important obstacle):

- a. Financing
- b. Infrastructure (e.g. telephone, electricity, water, roads, land)
- c. Taxes and Regulations
- d. Policy instability / uncertainty
- e. Inflation
- f. Exchange Rate
- g. Functioning of the judiciary
- h. Corruption
- i. Street crime / theft / disorder
- j. Organized Crime / Mafia
- k. Anti-competitive practices by government or private enterprises
- Other (Specify constraint)"
- [1 = No Obstacle; 2=Minor Obstacle; 3=Moderate Obstacle; 4=Major Obstacle]

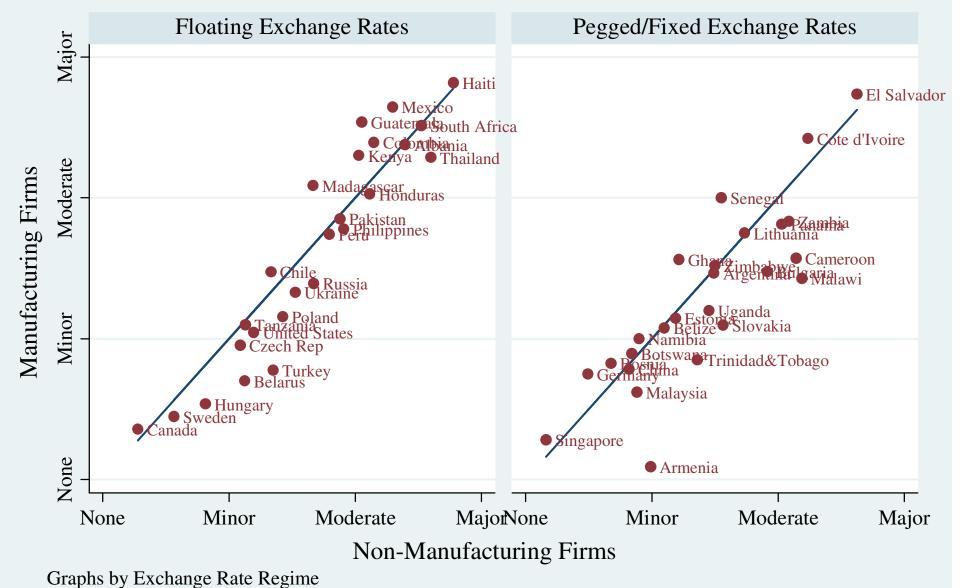
#### How problematic is the exchange rate for... your business



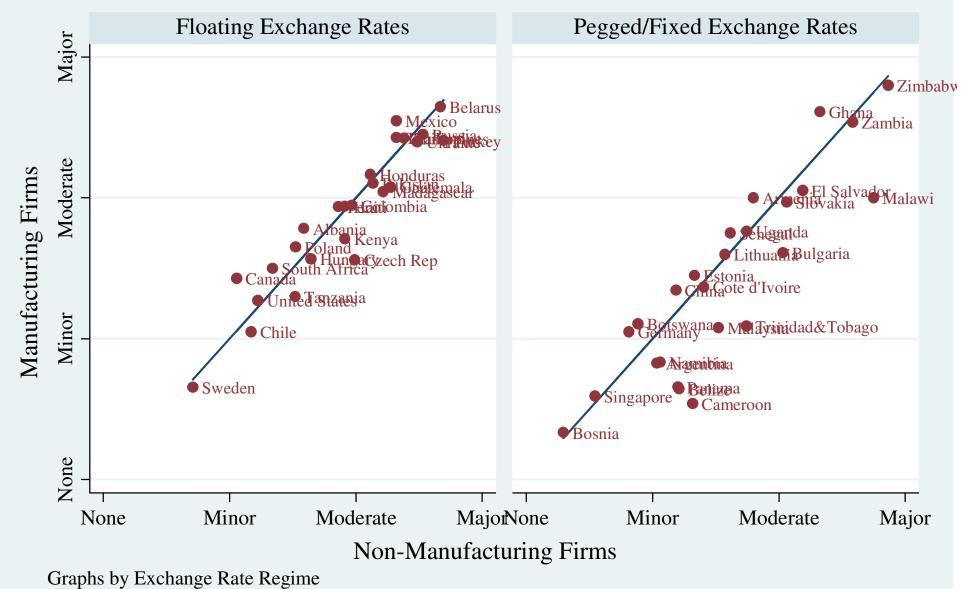
#### How problematic is Organized Crime for... your business



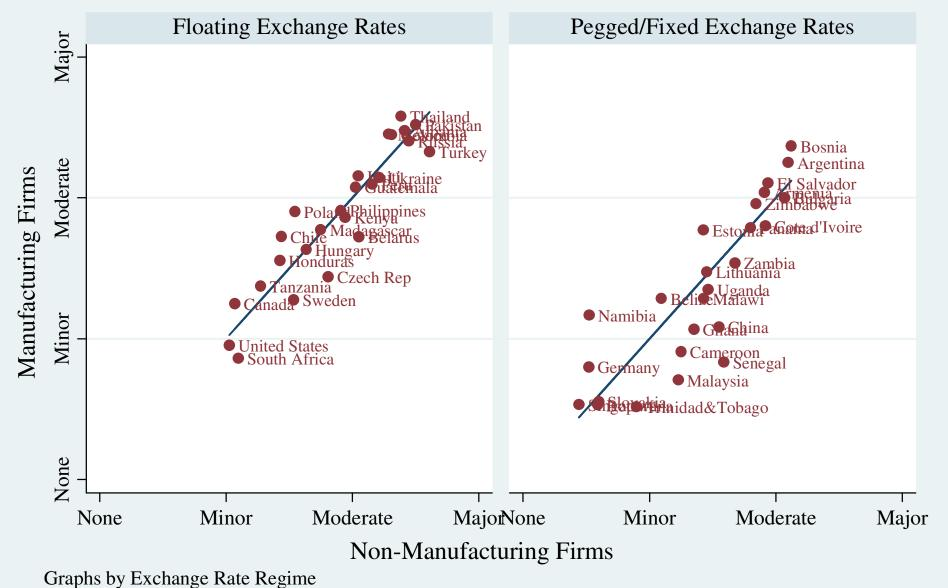
#### How problematic is Street Crime for... your business



#### How problematic is Inflation for... your business



#### How problematic is Political Instability for... your business



## **A Complaint About Causal Inference**

#### Motivation:

"Exchange rate policy is constrained by contending economic interests and policy preferences, which makes it important to understand those interests and preferences."

#### But the authors aren't concerned with endogeneity

"As our dependent variables are responses of individual firm owners to a survey question about exchange rates, we are not overly concerned with endogeneity issues – it seems unlikely that such individual responses "cause" government exchange rate policies"

#### ■ Alternative interpretation

 Results reflect differential power of manufacturing v. nonmanufacturing sector in determining exchange rate policy

#### **Conclusion**

- It is comforting that "stated preferences" are consistent with theory
  - Firms in tradable sector:
    - More likely to list exchange rate as a problem under floating rates
    - More likely to list exchange rate as a problem following real appreciation
- But if they weren't consistent, do we learn about:
  - Political economy: Interest group pressure regarding exchange rates?
  - ▶ Behavioral economics: Whether firms understand their self-interest?
  - Survey methodology?
    - How likely is a manufacturing firm in New Jersey to list the exchange rate with Pennsylvania as problematic? (unlikely)
    - How likely is a manufacturing firm in New Zealand to list the exchange rate with Australia as problematic (very likely)
    - This paper would infer that firms in tradable sector prefer fixed exchange rates
    - Alternative inference: Salience of the exchange rate as a concerns depends on its variability