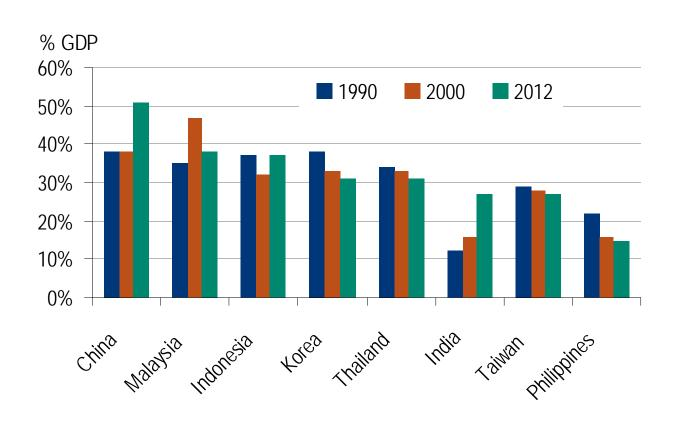
Discussion:

Time-Series Evidence on the Impact of Age Structure of the Population on the Household Saving Rate in Korea and India

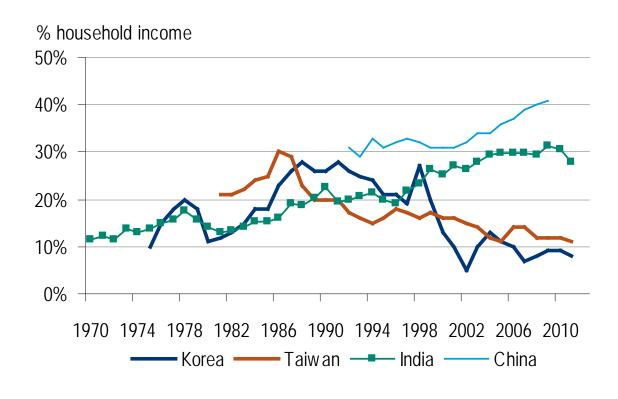
Asia: Challenges of Stability and Growth BoK-IMF Conference, September 2013

Jaewoo Lee Personal view only

Steady national saving rates in Asia



Some sharp movements in household saving rates





Three drivers of household saving (or consumption)

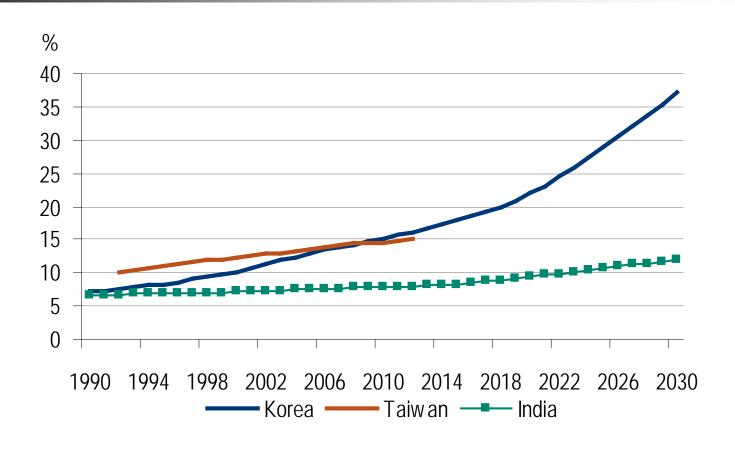
- Life-cycle
 - Population
 - Income dynamics
- Habit
 - Sticky consumption
- Financial constraint

Take Korea

BoK Economic Brief (Shin and Lee)

- HH saving rate fell from 19.8% (1990s) to 4.7% (2000s).
- Of the 15.1%,
 - 6.5%, worse employment and social insurance
 - 2.4%, increase in more "sticky" expenditure
 - 3.0%, increase in HH debt

Demographic transformation for Korea

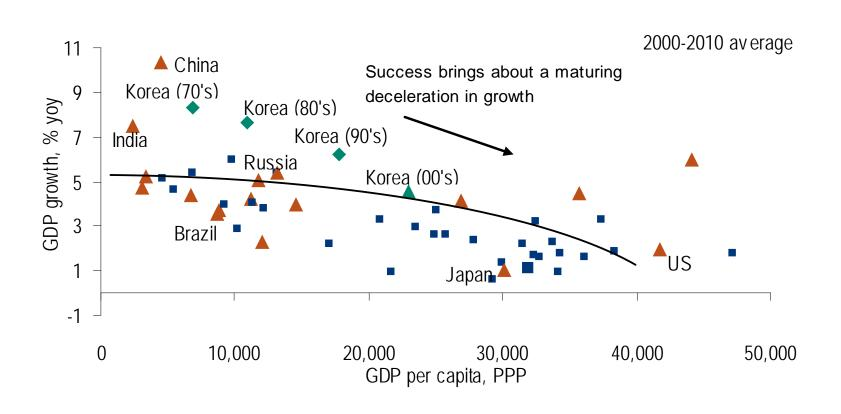




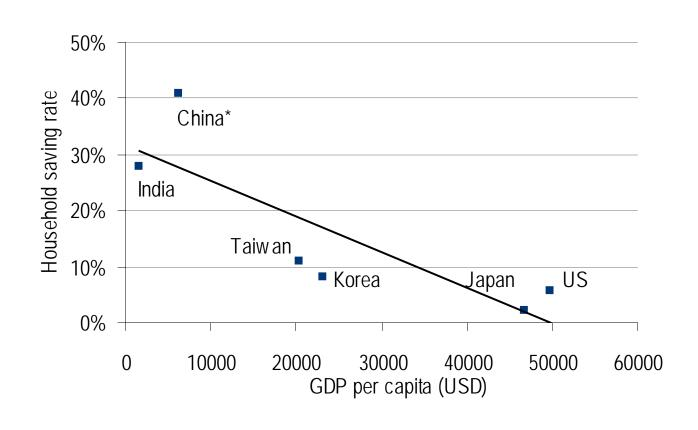
Role of three drivers in Korea

- Population now and to come
- Income dynamics and habit
 - late rise in saving in the early years (Carroll and Weil, 2000)
 - decline in saving since the late 1990s
- Financial constraint
 - rise in household debt in the 2000s

Korea leading Asian growth story









Speculate on the future

- No particular reason to expect rises in saving
- How fast or far a decline to expect?
- Bound to see a deceleration in main changes: demographics, economic development, financial deepening, social welfare provisions