

First IMF Statistical Forum Statistics for Global Economic and Financial Stability

Comments on «Fault Lines in the Public Sector»

Richard Hughes Fiscal Affairs Department, IMF

Paper presented at the First IMF Statistical Forum Washington, D.C. | November 12–13, 2013

The views expressed in this paper are those of the author(s) only, and the presence of them, or of links to them, on the IMF website does not imply that the IMF, its Executive Board, or its management endorses or shares the views expressed in the paper.



Response to "Fault Lines in the Public Sector" by Professor Jürgen von Hagen

Richard Hughes Division Chief Public Financial Management Division Fiscal Affairs Department



Fiscal Transparency and the Crisis: Sources of Shocks to Government Debt



Sources of Unexpected Increase in General Government Debt

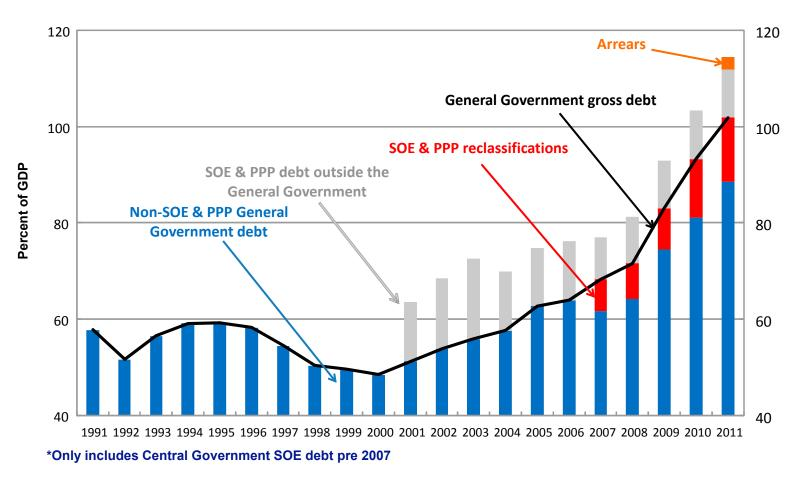
(percent of GDP, 2007-2010)

	FRA	DEU	NLD	ESP	PRT	GBR	USA	GRC	IRL	ISL	AVE*	Issues Revealed by the Crisis
Underlying fiscal position	1.7	3.2	-2.4	1.8	11.3	3.7	8.1	16.3	1.3	10.9	6.0	Unreported
Revisions to 2007 deficit & debt	1.7	1.8	-0.9	-0.1	0.1	1.5	7.1	2.5	1.6	4.0	4.7	
Changes to government boundary	-0.7	1.4	-0.2	0.6	9.4	1.9	0.9	11.2	-0.1	2.5	1.1	SoEs & PPPs
Cash-accrual adjustments	0.7	0.0	-1.3	1.3	1.7	0.3	0.0	2.6	-0.2	4.5	0.2	Arrears
Exogenous shocks	8.4	12.8	14.2	15.4	8.1	17.0	6.3	40.0	60.2	39.5	9.8	
Macroeconomic shocks	8.3	4.7	5.2	13.0	4.4	8.9	3.8	38.4	35.7	-3.3	6.0	Macroeconomic Risks
Financial sector interventions	0.0	8.1	9.0	2.5	3.6	8.1	2.5	1.6	24.5	42.8	3.8	Contingent Liabilities
Policy changes	2.3	3.8	1.9	4.9	4.7	1.1	6.4	-8.0	-9.9	-4.3	4.7	Stimulus / Consolidation
Other factors	2.1	-0.3	6.5	1.9	3.7	6.2	8.3	-6.7	7.5	21.6	5.9	consolution
Total Unforecast Increase in Debt	14.4	19.5	20.2	24.0	27.8	28.0	29.1	41.7	59.1	67.7	26.4	

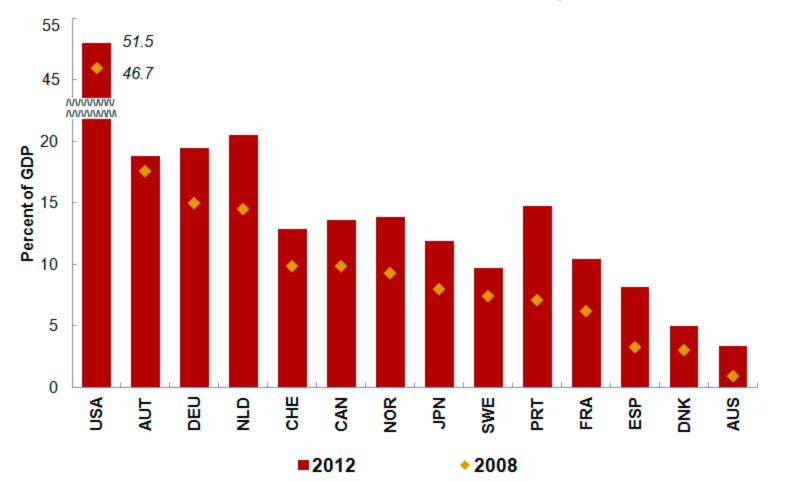
Costs of Incomplete Picture of the Public Finances: Evolution of Portugal's General Government Debt



General Government Debt in Portugal



Scale of Fiscal Activity Outside Fiscal Reports Liabilities of Government-Controlled Corporations

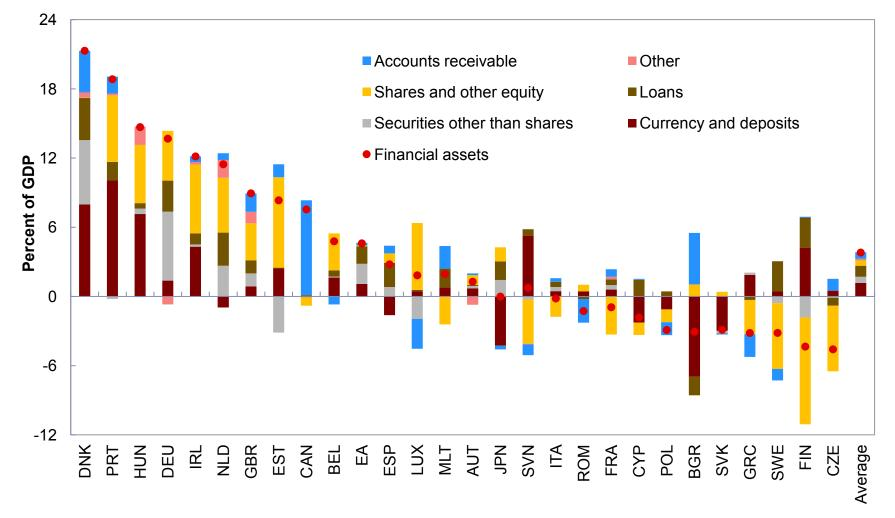


Debt of Government Related Enterprises



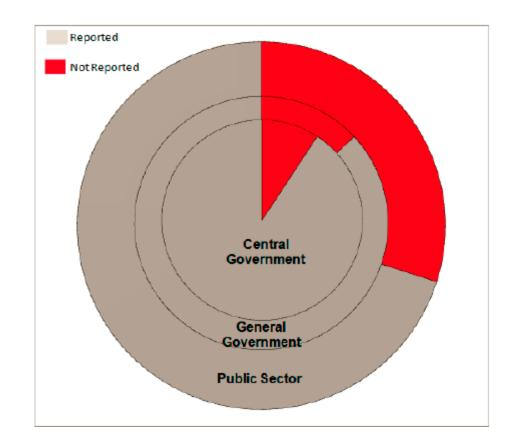


Change in Government Financial Assets, 2007-11



Institutional Coverage of Fiscal Reporting Ireland's Monthly and Annual Fiscal Accounts

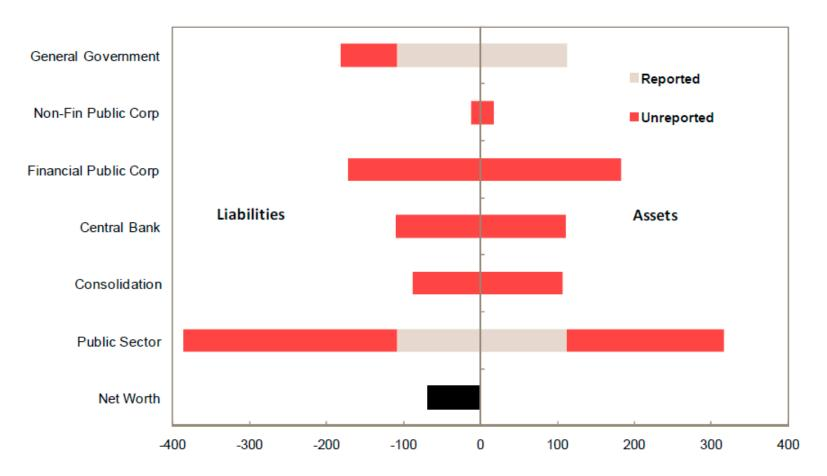




Public Sector Balance Sheets: Coverage of Ireland's Fiscal Statistics



Ireland: Coverage of Public Sector Balance Sheet (Percent of GDP)





Agree with the Author on:

- Recent crisis revealed underlying (and undisclosed) fiscal vulnerabilities in advanced economies
- Need to go beyond conventional fiscal indicators (general government deficit and debt) to unmask these vulnerabilities
- Need to look beyond conventional liabilities to consider both sides of the balance sheet



Would suggest the Author give further consideration to:

- Expanding institutional coverage of fiscal analysis from the general government to the public sector (including public corporations)
- Illustrating, for a sample country, how application of the new fiscal space and balance sheet indicators could alter the perspective of fiscal policymakers
- Developing a simplified version of the indicators which could be readily applied across a range of countries