

## Weekly Report on Key Financial Statistics

Table 1. Key Indicators 1/

as of December 28, 2017

(In billions of SDRs, unless indicated otherwise)

GRA Lending and Resources	SDR	USD
I. Total Lending Commitments, of which:	132.3	187.9
Undrawn Lending Commitments	92.6	131.6
Credit Outstanding	39.6	56.3
II. Forward Commitment Capacity (FCC)	219.4	311.6
III. Unactivated Borrowed Resources, of which: 2/	348.7	495.4
NAB	118.6	168.5
Bilateral Borrowing Agreements	230.1	327.0
IV. Total GRA Resources (I. + II. + III.)	700.3	995.0

Forward Commitment Capacity (FCC)	SDR	USD
I. Usable resources (a) + (b)		555.2
(a) Fund quota resources	387.2	550.1
(b) Fund borrowed resources	3.6	5.0
II. Undrawn balances under GRA lending commitments	92.6	131.6
Precautionary 3/	75.9	107.8
Non-precautionary	16.7	23.8
III. Uncommitted usable resources ( I - II )	298.1	423.6
IV. Repurchases one-year forward	4.2	6.0
V. Repayments of borrowed resources one-year forward	3.1	4.4
VI. Prudential balance	79.9	113.5
VII. Forward commitment capacity ( III + IV - V - VI ) 3/		311.6
(a) From Quota resources	219.4	311.6
(b) From NAB resources		
(c) From Bilateral Borrowed resources		
PRGT Lending and Resources	SDR	USD

I. Total Lending Commitments, of which:

III. Uncommitted Loan Resources (II. - Ia.)

Ia. Undrawn lending commitments

Ib. Loans Outstanding

Rates

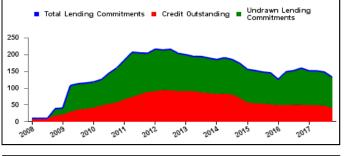
1 SDR = USD

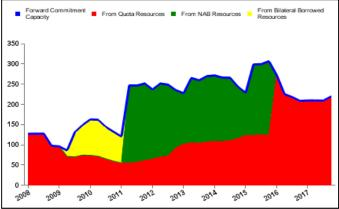
SDR Interest Rate

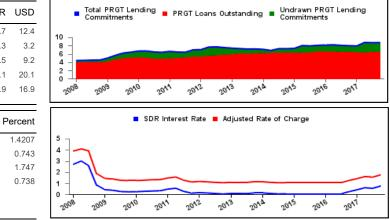
Adjusted Rate of Charge

Adjusted Rate of Remuneration

II. Undrawn Loan Resources







1/ -- Indicates zero value, zero indicates amounts less than SDR 0.05 billion. Totals may not add due to rounding.

8.7

2.3

65

14.1

11.9

2/ Excludes 20% prudential balance and borrowing lines of participants/members that are currently not in the FTP; for the NAB, also excludes borrowing lines of participants that have not yet adhered to the NAB as well as any outstanding NAB claims and undrawn committed resources under current NAB-eligible arrangements.

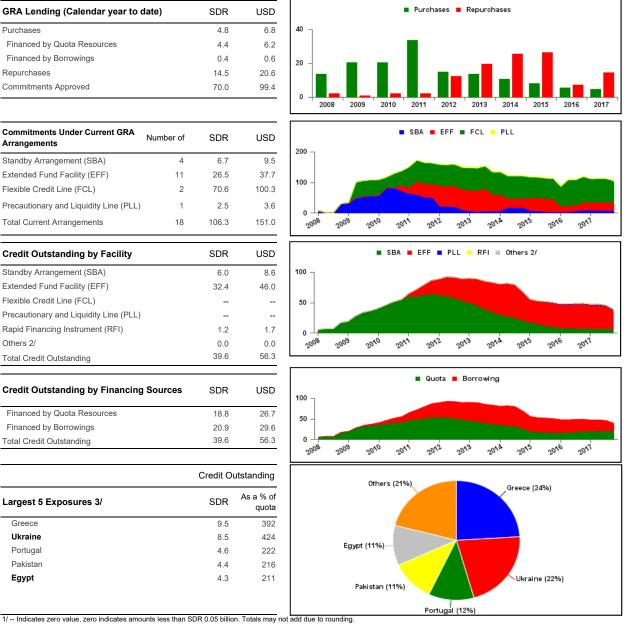
3/ Undrawn balances under arrangements treated as precautionary by the authorities.

4/ Does not include the Bilateral Borrowing Agreements (activated only if the modified FCC is below SDR 100 billion).

#### Table 2a. Use of GRA Resources 1/

as of December 28, 2017

(In billions of SDRs, unless indicated otherwise)



2/ Includes outstanding credit under the former Compensatory Financing Facility; for the chart also includes outstanding credit under the former Emergency Post Conflict

and Natural Disaster Assistance policy. 3/ Members with current arrangements are bolded.

# Table 2b. Current Financial Arrangements (GRA)

as of December 28, 2017 (In millions of SDRs, unless indicated otherwise) 1/

Member	Amount Committed	Amount Undrawn	Amount	Credit Outstanding		Period of Ar	rangement
			Drawn	Amount 2/	As a % of Quota	Effective Date	Expiration Date
Standby Arrangement (4)	6,671	5,177	1,494	2,933			
Iraq	3,831	2,337	1,494	2,386	143	07-Jul-16	06-Jul-19
Jamaica 3/	1,195	1,195		547	143	11-Nov-16	10-Nov-19
Kenya 3/	709	709				14-Mar-16	13-Mar-18
Serbia 3/	935	935				23-Feb-15	22-Feb-18
Extended Fund Facility (11)	26,528	14,392	12,135	16,405			
Bosnia-Herzegovina	443	380	63	276	104	07-Sep-16	06-Sep-19
Cote d'Ivoire	434	258	176	176	27	12-Dec-16	11-Dec-19
Egypt	8,597	4,298	4,298	4,298	211	11-Nov-16	10-Nov-19
Gabon	464	322	143	143	66	19-Jun-17	18-Jun-20
Georgia	210	150	60	135	64	12-Apr-17	11-Apr-20
Jordan	515	412	103	891	260	24-Aug-16	23-Aug-19
Moldova	86	48	38	137	80	07-Nov-16	06-Nov-19
Mongolia	315	231	84	84	116	24-May-17	23-May-20
Sri Lanka	1,071	533	537	537	93	03-Jun-16	02-Jun-19
Tunisia	2,046	1,591	455	1,206	221	20-May-16	19-May-20
Ukraine	12,348	6,170	6,178	8,522	424	11-Mar-15	10-Mar-19
Flexible Credit Line (2)	70,569	70,569					
Colombia 3/	8,180	8,180				13-Jun-16	12-Jun-18
Mexico 3/	62,389	62,389				29-Nov-17	28-Nov-19
Precautionary and Liquidity Line (1)	2,504	2,504					
Morocco 3/	2,504	2,504				22-Jul-16	21-Jul-18
Total Current GRA Arrangements (18)	106,272	92,642	13,630	19,338			
Memorandum Items:							
Credit outstanding from members without current arrangement and outright disbursements.				20,271			
Total Credit Outstanding.				39,610			

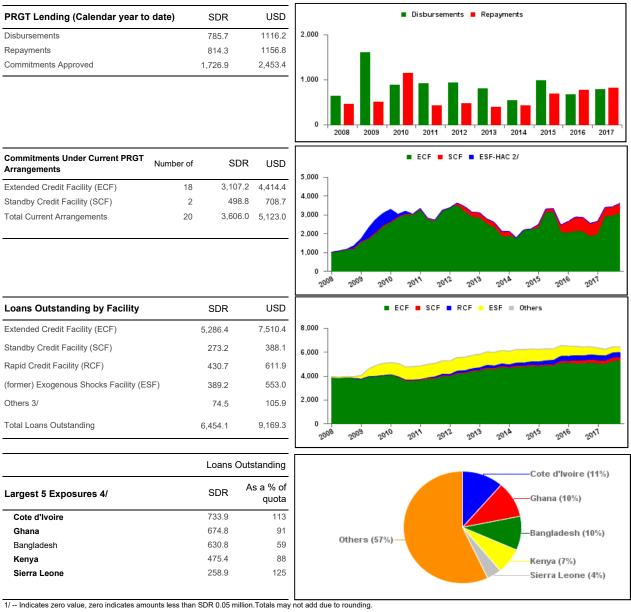
1/ -- Indicates zero value, zero indicates amounts less than SDR 0.5 million. Totals may not add due to rounding.

2/ Includes credit outstanding under expired arrangements and outright disbursements.3/ Treated as precautionary by the authorities.

### Table 3a. Use of Concessional PRGT Resources 1/

as of December 28, 2017

(In millions of SDRs, unless indicated otherwise)



2/ The last commitment under the old ESF-HAC Facility expired on December 3, 2011.

3/ Includes outstanding and overdue loans under the (former) Structural Adjustment Facility and Trust Fund.

4/ Members with current arrangements are bolded.

# Table 3b. Current Financial Arrangements (PRGT)

### as of December 28, 2017 (In millions of SDRs, unless indicated otherwise) 1/

Member	Amount	Amount Undrawn	Amount Drawn	Loans Outstanding		Period of A	rangement
	Committed			Amount 2/	As a % of Quota	Effective Date	Expiration Date
Extended Credit Facility (18)	3,107	1,895	1,212	3,357			
Afghanistan	32	19	14	45	14	20-Jul-16	19-Jul-19
Benin	111	80	32	101	81	07-Apr-17	06-Apr-20
Cameroon	483	359	124	163	59	26-Jun-17	25-Jun-20
Central African Rep.	134	69	65	113	101	20-Jul-16	19-Jul-19
Chad	224	189	35	125	89	30-Jun-17	29-Jun-20
Cote d'Ivoire	217	129	88	734	113	12-Dec-16	11-Dec-19
Ghana	664	266	399	675	91	03-Apr-15	02-Apr-19
Guinea	120	103	17	197	92	11-Dec-17	10-Dec-20
Guinea-Bissau	17	3	14	23	80	10-Jul-15	09-Jul-18
Kyrgyz Republic	67	10	57	141	79	08-Apr-15	07-Apr-18
Madagascar	251	126	125	192	78	27-Jul-16	26-Nov-19
Mali	187	95	92	145	78	18-Dec-13	17-Dec-18
Mauritania	116	99	17	80	62	06-Dec-17	05-Dec-20
Moldova	43	29	14	135	78	07-Nov-16	06-Nov-19
Niger	99	71	28	139	106	23-Jan-17	22-Jan-20
Sao Tome-Principe	4	1	3	5	32	13-Jul-15	31-Dec-18
Sierra Leone	162	123	39	259	125	05-Jun-17	04-Jun-20
Тодо	176	126	50	88	60	05-May-17	04-May-20
Standby Credit Facility (2)	499	373	126	603			
Kenya 3/	355	355		475	88	14-Mar-16	13-Mar-18
Rwanda	144	18	126	127	79	08-Jun-16	31-Jan-18
Total Current PRGT Arrangements (20)	3,606	2,268	1,338	3,959			
Memorandum Items:							
Loans outstanding from members without current arrangement and outright loans.				2,495			
Total Loans Outstanding.				6,454			

1/ -- Indicates zero value, zero indicates amounts less than SDR 0.5 million. Totals may not add due to rounding.

2/ Includes loans outstanding under expired arrangements and outright loans. 3/ Treated as precautionary by the authorities.