

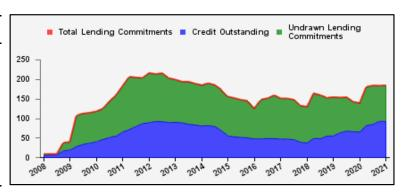
### **Weekly Report on Key Financial Statistics**

### Table 1. Key Indicators 1/

as of February 12, 2021

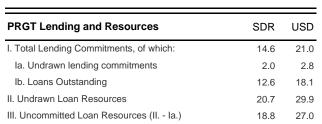
(In billions of SDRs, unless indicated otherwise)

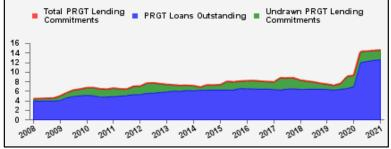
GRA Lending and Resources	SDR	USD
I. Total Lending Commitments, of which:	184.9	266.4
Undrawn Lending Commitments	92.2	132.8
Credit Outstanding	92.7	133.6
II. Forward Commitment Capacity (FCC)	153.4	221.0
III. Unactivated Borrowed Resources, of which: 2/	378.4	545.2
NAB	277.8	400.2
Bilateral Borrowing Agreements	100.7	145.0
IV. Total GRA Resources (I. + II. + III.)	716.7	1,032.6



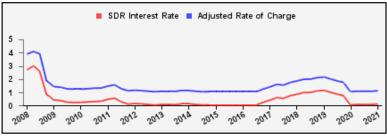
Forward Commitment Capacity (FCC)	SDR	USD
I. Usable resources (a) + (b)	319.1	459.8
(a) Fund quota resources	319.1	459.8
(b) Fund borrowed resources		
II. Undrawn balances under GRA lending commitments	92.2	132.8
Precautionary 3/	80.4	115.9
Non-precautionary	11.8	16.9
III. Uncommitted usable resources ( I - II )	226.9	327.0
IV. Repurchases one-year forward	8.1	11.6
V. Repayments of borrowed resources one-year forwar	2.7	3.8
VI. Prudential balance	79.0	113.8
VII. Forward commitment capacity ( III + IV - V - VI ) 4/	153.4	221.0
(a) From Quota resources	153.4	221.0
(b) From NAB resources		
(c) From Bilateral Borrowed resources		

■ Forward Commitment ■ From Quota Resources ■ From NAB Resources ■ From Bilateral Borrowed Capacity
350   300 - 250 -
200 -
100 - 50 -
3008 3008 3040 3044 3045 3043 3044 3045 3046 3041 3048 3043 3050 3057





Rates	Percent
1 SDR = USD	1.44075
SDR Interest Rate	0.090
Adjusted Rate of Charge	1.090
Adjusted Rate of Remuneration	0.090



<sup>1/ --</sup> Indicates zero value, zero indicates amounts less than SDR 0.05 billion. Totals may not add due to rounding.
2/ Excludes 20% prudential balance and borrowing lines of participants/members that are currently not in the FTP; for the NAB, also excludes borrowing lines of participants that have not yet adhered to the NAB as well as any outstanding NAB claims and undrawn committed resources under current NAB-eligible arrangements.

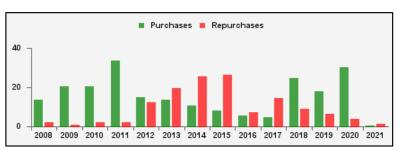
<sup>3/</sup> Undrawn balances under arrangements treated as precautionary by the authorities.

<sup>4/</sup> Does not include the Bilateral Borrowing Agreements (activated only if the modified FCC is below SDR 100 billion).

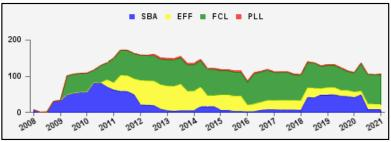
#### Table 2a. Use of GRA Resources 1/

as of February 12, 2021 (In billions of SDRs, unless indicated otherwise)

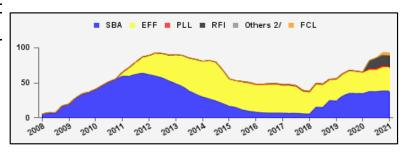
GRA Lending (Calendar year to date)	SDR	USD
Purchases	0.5	0.7
Financed by Quota Resources	0.5	0.7
Financed by Borrowings		
Repurchases	1.2	1.7
Commitments Approved	2.1	3.0



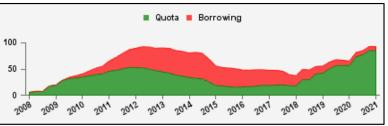
Commitments Under Current GRA Arrangements	Number of	SDR	USD
Standby Arrangement (SBA)	4	7.9	11.4
Extended Fund Facility (EFF)	8	14.8	21.3
Flexible Credit Line (FCL)	4	82.3	118.5
Precautionary and Liquidity Line (PLL)	1	1.9	2.7
Short-Term Liquidity Line (SLL)			
Total Current Arrangements	17	106.9	154.0



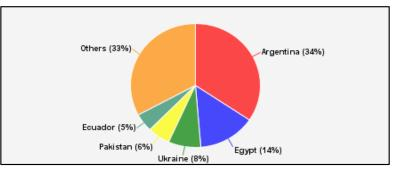
Credit Outstanding by Facility	SDR	USD
Standby Arrangement (SBA)	38.4	55.3
Extended Fund Facility (EFF)	33.5	48.3
Flexible Credit Line (FCL)	3.8	5.4
Precautionary and Liquidity Line (PLL)	1.5	2.2
Short-Term Liquidity Line (SLL)		
Rapid Financing Instrument (RFI)	15.6	22.4
Others 2/		
Total Credit Outstanding	92.7	133.6



Credit Outstanding by Financing Sources	SDR	USD
Financed by Quota Resources	85.1	122.7
Financed by Borrowings	7.6	11.0
Total Credit Outstanding	92.7	133.6



	Credit O	Credit Outstanding	
Largest 5 Exposures 3/	SDR	As a % of quota	
Argentina	31.9	1,001	
Egypt	13.2	650	
Ukraine	7.5	373	
Pakistan	5.2	256	
Ecuador	4.4	629	



<sup>1/ --</sup> Indicates zero value, zero indicates amounts less than SDR 0.05 billion. Totals may not add due to rounding.

<sup>2/</sup> Includes outstanding credit under the former Compensatory Financing Facility; for the chart also includes outstanding credit under the former Emergency Post Conflict and Natural Disaster Assistance policy.

<sup>3/</sup> Members with current arrangements are bolded.

## Table 2b. Current Financial Arrangements (GRA)

as of February 12, 2021 (In millions of SDRs, unless indicated otherwise) 1/

	Amazunt	Amazunt	Credit Outs		standing	Period of Arrangement	
Member	Amount Commited	Amount Undrawn	Amount — Drawn	Amount As a % of 2/ Quota		Effective Date	Expiration Date
Standby Arrangement (4)	7,931	3,370	4,560	21,287			
Armenia	309	77	232	328	255	17-May-19	16-May-22
Egypt	3,764	1,158	2,606	13,239	650	26-Jun-20	25-Jun-21
Honduras	258	35	223	223	89	15-Jul-19	14-Nov-21
Ukraine	3,600	2,100	1,500	7,496	373	09-Jun-20	08-Dec-21
Extended Fund Facility (8)	14,786	7,756	7,030	13,540			
Angola	3,213	1,070	2,143	2,143	290	07-Dec-18	06-Dec-21
Barbados	322	51	271	271	287	01-Oct-18	30-Sep-22
Ecuador	4,615	1,775	2,840	4,387	629	30-Sep-20	29-Dec-22
Equatorial Guinea	205	176	29	29	19	18-Dec-19	17-Dec-22
Ethiopia	752	662	90	391	130	20-Dec-19	19-Dec-22
Georgia	484	78	406	406	193	12-Apr-17	11-Apr-21
Jordan	926	721	206	720	210	25-Mar-20	24-Mar-24
Pakistan	4,268	3,224	1,044	5,193	256	03-Jul-19	02-Oct-22
Flexible Credit Line (4)	82,281	78,531	3,750	3,750			
Chile 3/	17,443	17,443				29-May-20	28-May-22
Colombia 3/	12,267	8,517	3,750	3,750	183	01-May-20	30-Apr-22
Mexico 3/	44,564	44,564				22-Nov-19	21-Nov-21
Peru 3/	8,007	8,007				28-May-20	27-May-22
Precautionary and Liquidity Line (1)	1,884	1,884		377			
Panama 3/	1,884	1,884		377	100	19-Jan-21	18-Jan-23
Total Current GRA Arrangements (17)	106,881	91,541	15,340	38,954			
Memorandum Items:							
Credit outstanding from members without	current arrangement	and outright disbu	ırsements.	53,786			
Total Credit Outstanding.				92,740			

<sup>1/ --</sup> Indicates zero value, zero indicates amounts less than SDR 0.5 million. Totals may not add due to rounding.

<sup>2/</sup> Includes Credit Outstanding under expired arrangements and outright disbursements.

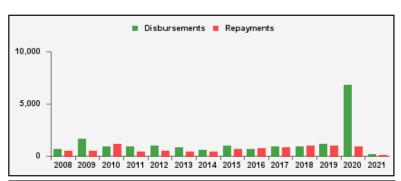
 $<sup>\</sup>ensuremath{\mathrm{3}}\xspace$  The undrawn commitment of the arrangement is treated as precautionary by the authorities.

#### Table 3a. Use of Concessional PRGT Resources 1/

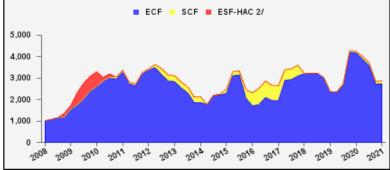
as of February 12, 2021

(In millions of SDRs, unless indicated otherwise)

PRGT Lending (Calendar year to date)	SDR	USD
Disbursements	151.1	217.7
Repayments	40.2	57.9
Commitments Approved	127.2	183.3



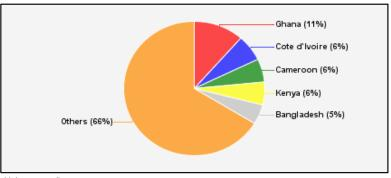
Commitments Under Current PRGT Arrangements	Number of	SDR	USD
Extended Credit Facility (ECF)	11	2,747.6	3,958.6
Standby Credit Facility (SCF)	1	129.1	185.9
Total Current Arrangements	12	2,876.7	4,144.6



Loans Outstanding by Facility	SDR	USD
Extended Credit Facility (ECF)	5,829.7	8,399.2
Standby Credit Facility (SCF)	295.0	425.1
Rapid Credit Facility (RCF)	6,408.7	9,233.4
(former) Exogenous Shocks Facility (ESF)		
Others 3/	59.2	85.3
Total Loans Outstanding	12,592.7	18,142.9

				■ ECI	F =	SCF I	RCF	■ E	SF ■	Other	s			
20	,000													
15	,000 -													
10	,000 -													
5	5,000 -									_				
	, 1													
	5008	5003	3010	3011	2012	3013	2014	2015	3016	2017	3018	2019	2020	2024

	Loans Outstanding			
Largest 5 Exposures 4/	SDR	As a % of quota		
Ghana	1,447.5	196		
Cote d'Ivoire	800.6	123		
Cameroon	703.8	255		
Kenya	695.1	128		
Bangladesh	598.3	56		



<sup>1/ --</sup> Indicates zero value, zero indicates amounts less than SDR 0.05 million.Totals may not add due to rounding.

<sup>2/</sup> The last commitment under the old ESF-HAC Facility expired on December 3, 2011.

<sup>3/</sup> Includes outstanding and overdue loans under the (former) Structural Adjustment Facility and Trust Fund.

<sup>4/</sup> Members with current arrangements are bolded.

# **Table 3b. Current Financial Arrangements (PRGT)**

as of February 12, 2021 (In millions of SDRs, unless indicated otherwise) 1/

	A ma a cumt			Loans Outs	standing	Period of Arrangement		
Member	Amount Committed	Amount Undrawn	Amount — Drawn	Amount 2/	As a % of Quota	Effective Date	Expiration Date	
Extended Credit Facility (11)	2,748	1,959	788	2,136				
Afghanistan	259	178	81	281	87	06-Nov-20	05-May-24	
Central African Rep.	84	48	36	217	195	20-Dec-19	19-Dec-22	
Congo, Rep. of	324	292	32	33	20	11-Jul-19	10-Jul-22	
Ethiopia	1,203	1,069	134	134	44	20-Dec-19	19-Dec-22	
Gambia	55	30	25	62	100	23-Mar-20	22-Jun-23	
Liberia	155	104	51	204	79	11-Dec-19	10-Dec-23	
Mali	140	100	40	383	205	28-Aug-19	27-Aug-22	
Mauritania	136	17	120	232	180	06-Dec-17	05-Mar-21	
Sao Tome-Principe	15	10	5	19	126	02-Oct-19	01-Feb-23	
Sierra Leone	124	78	47	353	170	30-Nov-18	29-Jun-22	
Somalia	253	35	218	218	133	25-Mar-20	24-Mar-23	
Standby Credit Facility (1)	129	15	114	114				
Honduras	129	15	114	114	46	15-Jul-19	14-Nov-21	
Total Current PRGT Arrangements (12)	2,877	1,974	902	2,250				
Memorandum Items:								
Credit outstanding from members without current arrangement and outright loans.								
Total Credit Outstanding.	12,593							

<sup>1/ --</sup> Indicates zero value, zero indicates amounts less than SDR 0.5 million. Totals may not add due to rounding.

<sup>2/</sup> Includes Loans Outstanding under expired arrangements and outright loans.