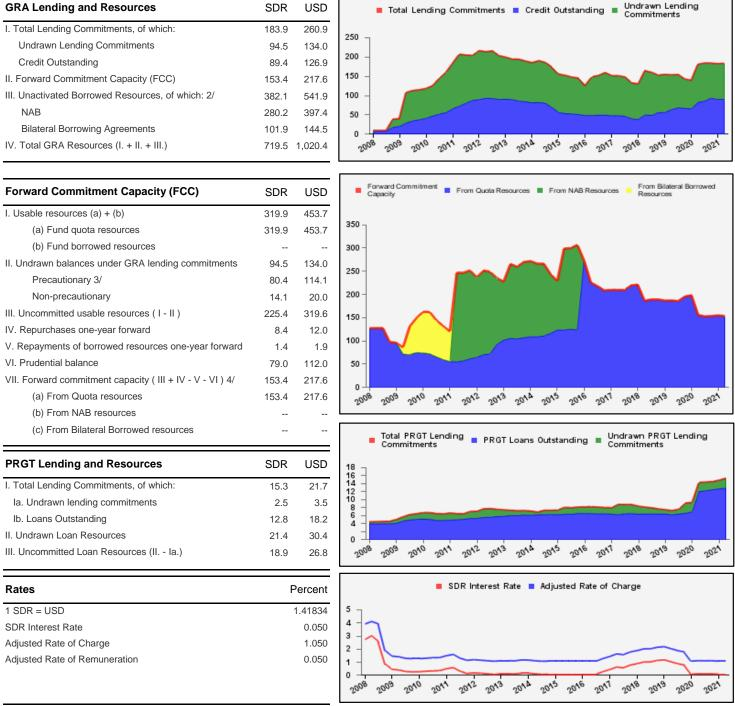


Weekly Report on Key Financial Statistics

Table 1. Key Indicators 1/

as of April 02, 2021

(In billions of SDRs, unless indicated otherwise)



1/ -- Indicates zero value, zero indicates amounts less than SDR 0.05 billion. Totals may not add due to rounding.

2/ Excludes 20% prudential balance and borrowing lines of participants/members that are currently not in the FTP; for the NAB, also excludes borrowing lines of participants that have not yet adhered to the NAB as well as any outstanding NAB claims and undrawn committed resources under current NAB-eligible arrangements.

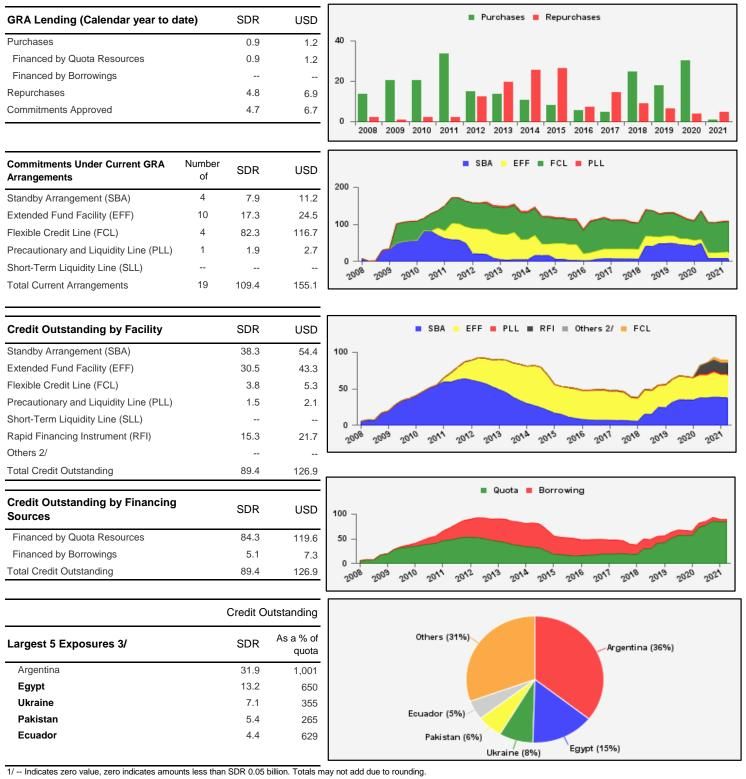
3/ Undrawn balances under arrangements treated as precautionary by the authorities.

4/ Does not include the Bilateral Borrowing Agreements (activated only if the modified FCC is below SDR 100 billion).

Table 2a. Use of GRA Resources 1/

as of April 02, 2021

(In billions of SDRs, unless indicated otherwise)



2/ Includes outstanding credit under the former Compensatory Financing Facility; for the chart also includes outstanding credit under the former

Emergency Post Conflict and Natural Disaster Assistance policy.

3/ Members with current arrangements are bolded.

Table 2b. Current Financial Arrangements (GRA)

as of April 02, 2021 (In millions of SDRs, unless indicated otherwise) 1/

Member	Amount Commited	Amount Undrawn	Amount — Drawn	Credit Outstanding		Period of Arrangement	
				Amount 2/	As a % of Quota	Effective Date	Expiration Date
Standby Arrangement (4)	7,931	3,370	4,560	20,931			
Armenia	309	77	232	327	254	17-May-19	16-May-22
Egypt	3,764	1,158	2,606	13,239	650	26-Jun-20	25-Jun-21
Honduras	258	35	223	223	89	15-Jul-19	14-Nov-21
Ukraine	3,600	2,100	1,500	7,141	355	09-Jun-20	08-Dec-21
Extended Fund Facility (10)	17,271	9,892	7,380	14,099			
Angola	3,213	1,070	2,143	2,143	290	07-Dec-18	06-Dec-21
Barbados	322	51	271	271	287	01-Oct-18	30-Sep-22
Costa Rica	1,237	1,237		369	100	01-Mar-21	29-Feb-24
Ecuador	4,615	1,775	2,840	4,387	629	30-Sep-20	29-Dec-22
Equatorial Guinea	205	176	29	29	19	18-Dec-19	17-Dec-22
Ethiopia	752	662	90	391	130	20-Dec-19	19-Dec-22
Georgia	484	78	406	406	193	12-Apr-17	11-Apr-21
Jordan	926	721	206	716	209	25-Mar-20	24-Mar-24
Kenya	1,248	1,248				02-Apr-21	01-Jun-24
Pakistan	4,268	2,874	1,394	5,386	265	03-Jul-19	02-Oct-22
Flexible Credit Line (4)	82,281	78,531	3,750	3,750			
Chile 3/	17,443	17,443				29-May-20	28-May-22
Colombia 3/	12,267	8,517	3,750	3,750	183	01-May-20	30-Apr-22
Mexico 3/	44,564	44,564				22-Nov-19	21-Nov-21
Peru 3/	8,007	8,007				28-May-20	27-May-22
Precautionary and Liquidity Line (1)	1,884	1,884		377			
Panama 3/	1,884	1,884		377	100	19-Jan-21	18-Jan-23
Total Current GRA Arrangements (19)	109,367	93,677	15,690	39,157			
Memorandum Items:							
Credit outstanding from members without current arrangement and outright disbursements.							
Total Credit Outstanding.							

1/ -- Indicates zero value, zero indicates amounts less than SDR 0.5 million. Totals may not add due to rounding.

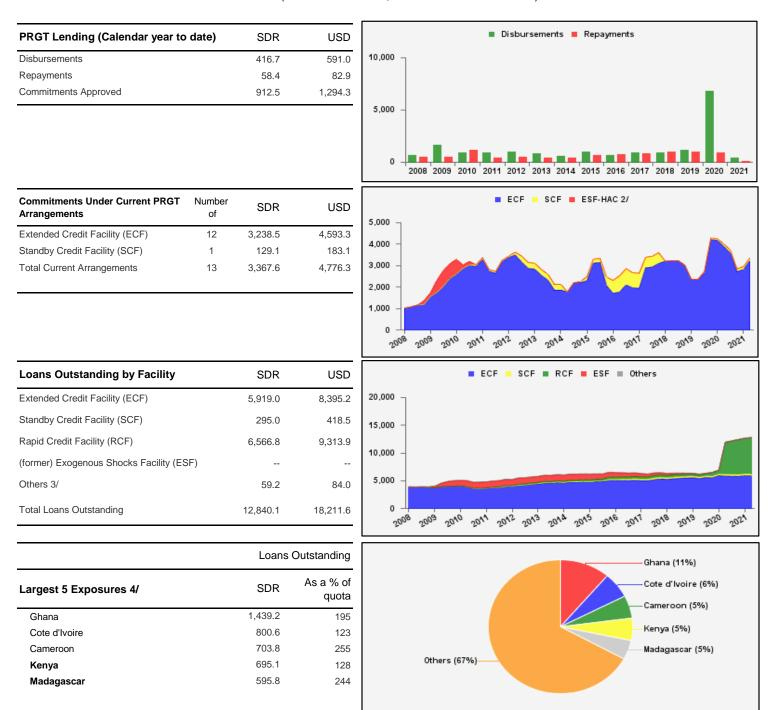
2/ Includes Credit Outstanding under expired arrangements and outright disbursements.

3/ The undrawn commitment of the arrangement is treated as precautionary by the authorities.

Table 3a. Use of Concessional PRGT Resources 1/

as of April 02, 2021

(In millions of SDRs, unless indicated otherwise)



1/ -- Indicates zero value, zero indicates amounts less than SDR 0.05 million. Totals may not add due to rounding.

2/ The last commitment under the old ESF-HAC Facility expired on December 3, 2011.

3/ Includes outstanding and overdue loans under the (former) Structural Adjustment Facility and Trust Fund.

4/ Members with current arrangements are bolded.

Table 3b. Current Financial Arrangements (PRGT)

Member	Amount Committed	Amount Undrawn	Amount — Drawn	Loans Outstanding		Period of Arrangement	
				Amount 2/	As a % of Quota	Effective Date	Expiration Date
Extended Credit Facility (12)	3,238	2,479	759	3,272			
Afghanistan	259	178	81	281	87	06-Nov-20	05-May-24
Central African Rep.	84	48	36	217	195	20-Dec-19	19-Dec-22
Congo, Rep. of	324	292	32	33	20	11-Jul-19	10-Jul-22
Ethiopia	1,203	1,069	134	134	44	20-Dec-19	19-Dec-22
Gambia	55	30	25	62	100	23-Mar-20	22-Jun-23
Kenya	407	407		695	128	02-Apr-21	01-Jun-24
Liberia	155	104	51	204	79	11-Dec-19	10-Dec-23
Madagascar	220	171	49	596	244	29-Mar-21	28-Jul-24
Mali	140	60	80	423	227	28-Aug-19	27-Aug-22
Sao Tome-Principe	15	8	7	20	138	02-Oct-19	01-Feb-23
Sierra Leone	124	78	47	388	187	30-Nov-18	29-Jun-22
Somalia	253	35	218	218	133	25-Mar-20	24-Mar-23
Standby Credit Facility (1)	129	15	114	114			
Honduras	129	15	114	114	46	15-Jul-19	14-Nov-21
Total Current PRGT Arrangements (13)	3,368	2,494	873	3,386			
Memorandum Items:							
Credit outstanding from members without current arrangement and outright loans. 9,4							
Total Credit Outstanding. 12,8-							

as of April 02, 2021 (In millions of SDRs, unless indicated otherwise) 1/

1/ -- Indicates zero value, zero indicates amounts less than SDR 0.5 million. Totals may not add due to rounding.

2/ Includes Loans Outstanding under expired arrangements and outright loans.