

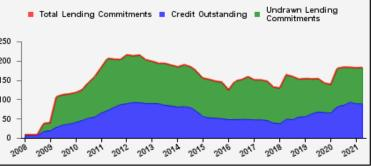
Weekly Report on Key Financial Statistics

Table 1. Key Indicators 1/

as of June 04, 2021

(In billions of SDRs, unless indicated otherwise)

GRA Lending and Resources	SDR	USD	Total Lending Commitments
I. Total Lending Commitments, of which:	182.9	263.2	250 -
Undrawn Lending Commitments	93.5	134.5	
Credit Outstanding	89.5	128.7	200 -
II. Forward Commitment Capacity (FCC)	155.3	223.4	150 -
III. Unactivated Borrowed Resources, of which: 2/	386.5	556.1	100 -
NAB	280.2	403.2	50 -
Bilateral Borrowing Agreements	106.3	152.9	
IV. Total GRA Resources (I. + II. + III.)	724.7	1,042.8	3008 3008 3040 304, 3045 304

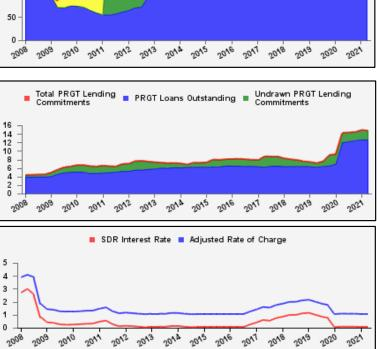


From Bilateral Borrowed

Resources

Forward Commitment Capacity (FCC)	SDR	USD	Forward Commitment From Quota Resources From NAB Resource
l. Usable resources (a) + (b)	320.2	460.7	
(a) Fund quota resources	320.2	460.7	350
(b) Fund borrowed resources			300 -
II. Undrawn balances under GRA lending commitments	93.5	134.5	250 -
Precautionary 3/	80.4	115.7	
Non-precautionary	13.0	18.8	200 -
III. Uncommitted usable resources (I - II)	226.8	326.3	150 -
IV. Repurchases one-year forward	8.9	12.8	
V. Repayments of borrowed resources one-year forward	1.4	2.0	100 -
VI. Prudential balance	79.0	113.7	50 -
VII. Forward commitment capacity (III + IV - V - VI) 4/	155.3	223.4	
(a) From Quota resources	155.3	223.4	2008 2009 2010 2011 2012 2013 2014 2015 2016 2017
(b) From NAB resources			
(c) From Bilateral Borrowed resources			Total PRGT Lending PRGT Loans Outstanding
PRGT Lending and Resources	SDR	USD	Commitments Countries Coun
I. Total Lending Commitments, of which:	14.8	21.2	14 - 12 -
Ia. Undrawn lending commitments	2.1	3.0	10 - 8 -
Ib. Loans Outstanding	12.6	18.2	6 - 4 -
II. Undrawn Loan Resources	21.9	31.5	
III. Uncommitted Loan Resources (II Ia.)	19.8	28.4	2008 2009 2010 2011 2012 2013 2014 2015 2016 2017
Rates	F	Percent	SDR Interest Rate 📕 Adjusted Rate of (
1 SDR = USD		1.43881	5

1 GBR = GGB	1.40001
SDR Interest Rate	0.050
Adjusted Rate of Charge	1.050
Adjusted Rate of Remuneration	0.050



1/ -- Indicates zero value, zero indicates amounts less than SDR 0.05 billion. Totals may not add due to rounding.

2/ Excludes 20% prudential balance and borrowing lines of participants/members that are currently not in the FTP; for the NAB, also excludes borrowing lines of participants that have not yet adhered to the NAB as well as any outstanding NAB claims and undrawn committed resources under current NAB-eligible arrangements.

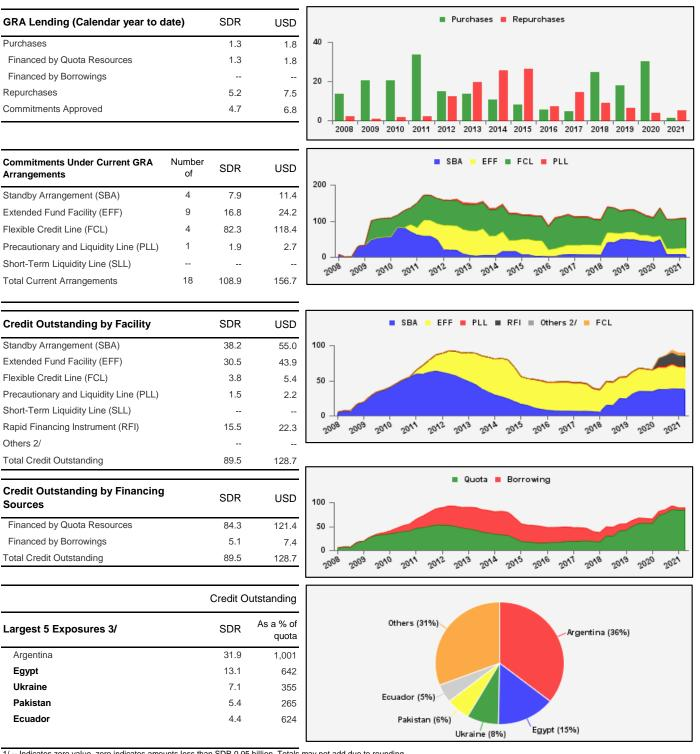
3/ Undrawn balances under arrangements treated as precautionary by the authorities.

4/ Does not include the Bilateral Borrowing Agreements (activated only if the modified FCC is below SDR 100 billion).

Table 2a. Use of GRA Resources 1/

as of June 04, 2021

(In billions of SDRs, unless indicated otherwise)



1/ -- Indicates zero value, zero indicates amounts less than SDR 0.05 billion. Totals may not add due to rounding.

2/ Includes outstanding credit under the former Compensatory Financing Facility; for the chart also includes outstanding credit under the former

Emergency Post Conflict and Natural Disaster Assistance policy.

3/ Members with current arrangements are bolded.

Table 2b. Current Financial Arrangements (GRA)

as of June 04, 2021 (In millions of SDRs, unless indicated otherwise) 1/

Member	Amount Commited	Amount Undrawn	Amount — Drawn	Credit Outstanding		Period of Arrangement	
				Amount 2/	As a % of Quota	Effective Date	Expiration Date
Standby Arrangement (4)	7,931	3,370	4,560	20,766			
Armenia	309	77	232	326	253	17-May-19	16-May-22
Egypt	3,764	1,158	2,606	13,075	642	26-Jun-20	25-Jun-21
Honduras	258	35	223	223	89	15-Jul-19	14-Nov-21
Ukraine	3,600	2,100	1,500	7,141	355	09-Jun-20	08-Dec-21
Extended Fund Facility (9)	16,787	9,673	7,115	13,802			
Angola	3,213	1,070	2,143	2,143	290	07-Dec-18	06-Dec-21
Barbados	322	51	271	271	287	01-Oct-18	30-Sep-22
Costa Rica	1,237	1,237		369	100	01-Mar-21	29-Feb-24
Ecuador	4,615	1,775	2,840	4,354	624	30-Sep-20	29-Dec-22
Equatorial Guinea	205	176	29	29	19	18-Dec-19	17-Dec-22
Ethiopia	752	662	90	391	130	20-Dec-19	19-Dec-22
Jordan	926	721	206	716	209	25-Mar-20	24-Mar-24
Kenya	1,248	1,107	141	141	26	02-Apr-21	01-Jun-24
Pakistan	4,268	2,874	1,394	5,386	265	03-Jul-19	02-Oct-22
Flexible Credit Line (4)	82,281	78,531	3,750	3,750			
Chile 3/	17,443	17,443				29-May-20	28-May-22
Colombia 3/	12,267	8,517	3,750	3,750	183	01-May-20	30-Apr-22
Mexico 3/	44,564	44,564				22-Nov-19	21-Nov-21
Peru 3/	8,007	8,007				28-May-20	27-May-22
Precautionary and Liquidity Line (1)	1,884	1,884		377			
Panama 3/	1,884	1,884		377	100	19-Jan-21	18-Jan-23
Total Current GRA Arrangements (18)	108,883	93,457	15,425	38,694			
Memorandum Items: Credit outstanding from members without	current arrangement :	and outright dish	irsements	50,768			
Total Credit Outstanding.				89,462			

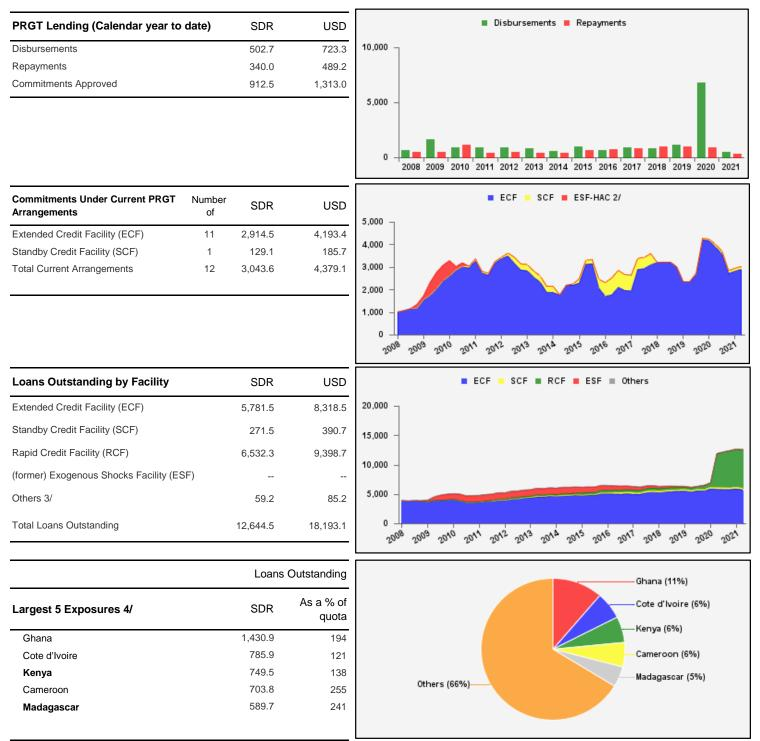
1/ -- Indicates zero value, zero indicates amounts less than SDR 0.5 million. Totals may not add due to rounding.

2/ Includes Credit Outstanding under expired arrangements and outright disbursements.3/ The undrawn commitment of the arrangement is treated as precautionary by the authorities.

Table 3a. Use of Concessional PRGT Resources 1/

as of June 04, 2021

(In millions of SDRs, unless indicated otherwise)



1/ -- Indicates zero value, zero indicates amounts less than SDR 0.05 million. Totals may not add due to rounding.

2/ The last commitment under the old ESF-HAC Facility expired on December 3, 2011.

3/ Includes outstanding and overdue loans under the (former) Structural Adjustment Facility and Trust Fund.

4/ Members with current arrangements are bolded.

Table 3b. Current Financial Arrangements (PRGT)

Member	Amount Committed	Amount Undrawn	Amount — Drawn	Loans Outstanding		Period of Arrangement	
				Amount 2/	As a % of Quota	Effective Date	Expiration Date
Extended Credit Facility (11)	2,914	2,102	813	3,256			
Afghanistan	259	178	81	279	86	06-Nov-20	05-May-24
Central African Rep.	84	48	36	214	192	20-Dec-19	19-Dec-22
Ethiopia	1,203	1,069	134	134	44	20-Dec-19	19-Dec-22
Gambia	55	20	35	70	113	23-Mar-20	22-Jun-23
Kenya	407	331	76	749	138	02-Apr-21	01-Jun-24
Liberia	155	104	51	193	75	11-Dec-19	10-Dec-23
Madagascar	220	171	49	590	241	29-Mar-21	28-Jul-24
Mali	140	60	80	415	223	28-Aug-19	27-Aug-22
Sao Tome-Principe	15	8	7	20	137	02-Oct-19	01-Feb-23
Sierra Leone	124	78	47	373	180	30-Nov-18	29-Jun-22
Somalia	253	35	218	218	133	25-Mar-20	24-Mar-23
Standby Credit Facility (1)	129	15	114	114			
Honduras	129	15	114	114	46	15-Jul-19	14-Nov-21
Total Current PRGT Arrangements (12)	3,044	2,116	927	3,370			
Memorandum Items:							
Credit outstanding from members without current arrangement and outright loans.							
Total Credit Outstanding. 1				12,645			

as of June 04, 2021 (In millions of SDRs, unless indicated otherwise) 1/

1/ -- Indicates zero value, zero indicates amounts less than SDR 0.5 million. Totals may not add due to rounding.

2/ Includes Loans Outstanding under expired arrangements and outright loans.