

Weekly Report on Key Financial Statistics

Table 1. Key Indicators 1/

as of June 10, 2022

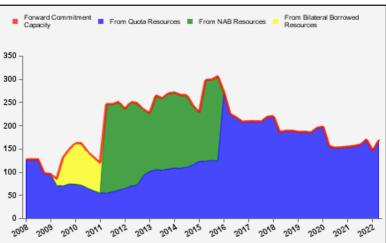
(In billions of SDRs, unless indicated otherwise)

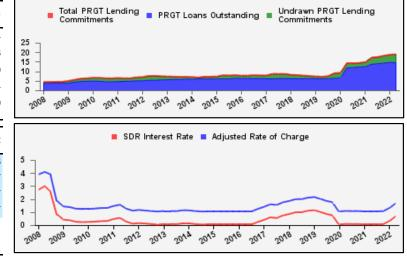
GRA Lending and Resources	SDR	USD	Total Lending Commitments Credit Outstanding Commitments
I. Total Lending Commitments, of which:	176.6	236.6	250 ¬
Undrawn Lending Commitments	83.8	112.2	
Credit Outstanding	92.8	124.4	
II. Forward Commitment Capacity (FCC)	169.4	227.0	
III. Unactivated Borrowed Resources, of which: 2/	391.6	524.7	100 -
NAB	282.5	378.5	50 -
Bilateral Borrowing Agreements	109.1	146.2	
IV. Total GRA Resources (I. + II. + III.)	737.7	988.4	2000 2000 2010 2011 2012 2013 2014 2015 2016 2017 2018 2020 2021 202

Forward Commitment Capacity (FCC)	SDR	USD
I. Usable resources (a) + (b)	315.0	422.1
(a) Fund quota resources	315.0	422.1
(b) Fund borrowed resources		
II. Undrawn balances under GRA lending commitments	83.8	112.2
Precautionary 3/	51.2	68.6
Non-precautionary	32.5	43.6
III. Uncommitted usable resources (I - II)		309.9
IV. Repurchases one-year forward		25.8
V. Repayments of borrowed resources one-year forward		1.8
VI. Prudential balance		106.9
VII. Forward commitment capacity (III + IV - V - VI) 4/		227.0
(a) From Quota resources	169.4	227.0
(b) From NAB resources		
(c) From Bilateral Borrowed resources		

PRGT Lending and Resources	SDR	USD
I. Total Lending Commitments, of which:	19.0	25.4
Ia. Undrawn lending commitments	4.1	5.6
lb. Loans Outstanding	14.8	19.9
II. Undrawn Loan Resources	23.5	31.4
III. Uncommitted Loan Resources (II Ia.)	19.3	25.9

Rates	Percent
1 SDR = USD	1.33983
SDR Interest Rate	0.687
Adjusted Rate of Charge	1.687
Adjusted Rate of Remuneration	0.687





1/ Figures highlighted in blue changed from previous issued report; -- Indicates zero value, zero indicates amounts less than SDR 0.05 billion. Totals may not add due to rounding.

2/ Excludes 20% prudential balance and borrowing lines of participants/members that are currently not in the FTP; for the NAB, also excludes borrowing lines of participants that have not yet adhered to the NAB as well as any outstanding NAB claims and undrawn committed resources under current NAB-eligible arrangements.

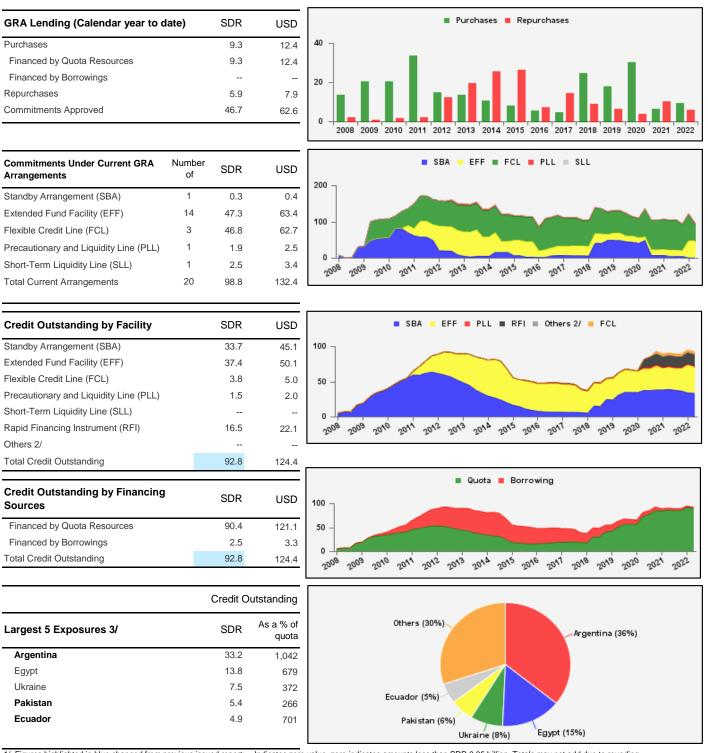
3/ Undrawn balances under arrangements treated as precautionary by the authorities.

4 / In the event of activation of the NAB and/or bilateral borrowed resources, the FCC is modified to take account of additional usable resources under these arrangements (which exclude a prudential balance and non-FTP members).

Table 2a. Use of GRA Resources 1/

as of June 10, 2022

(In billions of SDRs, unless indicated otherwise)



1/ Figures highlighted in blue changed from previous issued report; -- Indicates zero value, zero indicates amounts less than SDR 0.05 billion. Totals may not add due to rounding.

Emergency Post Conflict and Natural Disaster Assistance policy.

3/ Members with current arrangements are bolded.

^{2/} Includes outstanding credit under the former Compensatory Financing Facility; for the chart also includes outstanding credit under the former

Table 2b. Current Financial Arrangements (GRA)

as of June 10, 2022 (In millions of SDRs, unless indicated otherwise) 1/

Member	Amount Commited	Amount Undrawn	. .	Credit Outstanding		Period of Arrangement	
			Amount — Drawn	Amount 2/	As a % of Quota	Effective Date	Expiration Date
Standby Arrangement (1)	302	129	173	388			
Senegal	302	129	173	388	120	07-Jun-21	06-Dec-22
Extended Fund Facility (14)	47,286	32,404	14,881	47,874			
Argentina	31,914	24,914	7,000	33,221	1,042	25-Mar-22	24-Sep-24
Barbados	322	17	305	305	323	01-Oct-18	30-Sep-22
Cameroon	322	184	138	138	50	29-Jul-21	28-Jul-24
Costa Rica	1,237	825	413	782	212	01-Mar-21	31-Jul-24
Ecuador	4,615	1,207	3,408	4,889	701	30-Sep-20	29-Dec-22
Equatorial Guinea	205	176	29	77	49	18-Dec-19	17-Dec-22
Ethiopia	752	662	90	391	130	20-Dec-19	19-Dec-22
Gabon	389	308	81	666	308	28-Jul-21	27-Jul-24
Jordan	1,070	480	590	1,088	317	25-Mar-20	24-Mar-24
Kenya	1,248	773	475	475	88	02-Apr-21	01-Jun-24
Moldova	396	315	82	280	162	20-Dec-21	19-Apr-25
Pakistan	4,268	2,124	2,144	5,404	266	03-Jul-19	02-Oct-22
Seychelles	74	26	48	80	351	29-Jul-21	28-Mar-24
Suriname	473	394	79	79	61	22-Dec-21	21-Dec-24
Flexible Credit Line (3)	46,810	46,810		3,750			
Colombia 3/	7,156	7,156		3,750	183	29-Apr-22	28-Apr-24
Mexico 3/	35,651	35,651				19-Nov-21	18-Nov-23
Peru 3/	4,004	4,004				27-May-22	26-May-24
Precautionary and Liquidity Line (1)	1,884	1,884		377			
Panama 3/	1,884	1,884		377	100	19-Jan-21	18-Jan-23
Short-Term Liquidity Line (1)	2,529	2,529					
Chile 3/	2,529	2,529				20-May-22	19-May-23
Total Current GRA Arrangements (20)	98,811	83,757	15,054	52,390			
Memorandum Items:							
Credit outstanding from members without	current arrangement	and outright disbu	ursements.	40,458			
Total Credit Outstanding.	-	-		92,848			

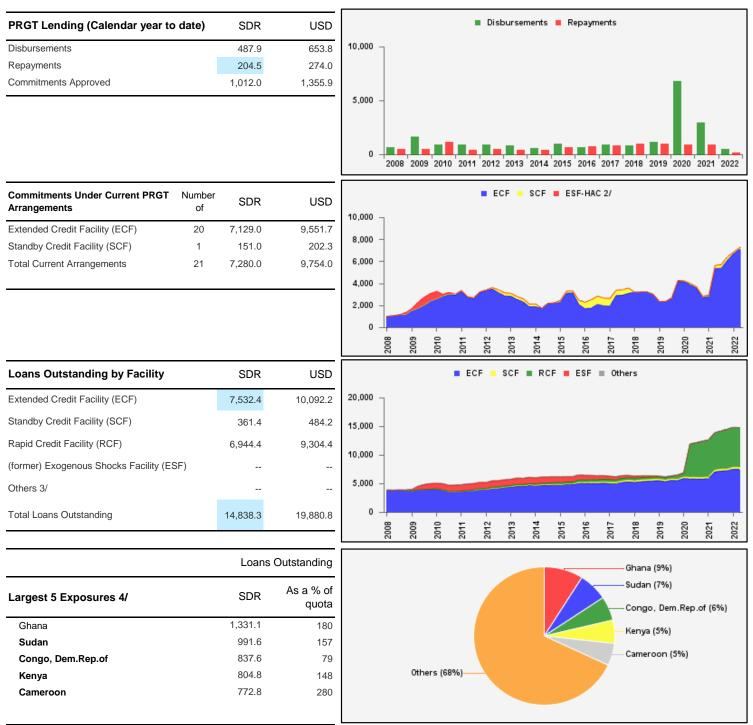
1/ -- Indicates zero value, zero indicates amounts less than SDR 0.5 million. Totals may not add due to rounding.

2/ Includes Credit Outstanding under expired arrangements and outright disbursements.3/ The undrawn commitment of the arrangement is treated as precautionary by the authorities.

Table 3a. Use of Concessional PRGT Resources 1/

as of June 10, 2022

(In millions of SDRs, unless indicated otherwise)



1/ Figures highlighted in blue changed from previous issued report; -- Indicates zero value, zero indicates amounts less than SDR 0.05 million. Totals may not add due to rounding.

2/ The last commitment under the old ESF-HAC Facility expired on December 3, 2011.

3/ Includes outstanding and overdue loans under the (former) Structural Adjustment Facility and Trust Fund.

4/ Members with current arrangements are bolded.

Table 3b. Current Financial Arrangements (PRGT)

Member	Amount Committed	Amount Undrawn	<u> </u>	Loans Outstanding		Period of Arrangement	
			Amount — Drawn	Amount 2/	As a % of Quota	Effective Date	Expiration Date
Extended Credit Facility (20)	7,129	4,078	3,051	8,271			
Afghanistan	259	74	185	380	117	06-Nov-20	05-May-24
Cameroon	161	92	69	773	280	29-Jul-21	28-Jul-24
Central African Rep.	84	48	36	209	188	20-Dec-19	19-Dec-22
Chad	393	336	56	459	327	10-Dec-21	09-Dec-24
Congo, Dem.Rep.of	1,066	761	305	838	79	15-Jul-21	14-Jul-24
Congo, Rep. of	324	259	65	97	60	21-Jan-22	20-Jan-25
Gambia	55	15	40	72	116	23-Mar-20	22-Jun-23
Kenya	407	195	212	805	148	02-Apr-21	01-Jun-24
Liberia	155	87	68	198	76	11-Dec-19	10-Dec-23
Madagascar	220	122	98	626	256	29-Mar-21	28-Jul-24
Mali	140	60	80	405	217	28-Aug-19	27-Aug-22
Moldova	198	114	84	185	107	20-Dec-21	19-Apr-25
Mozambique	341	273	68	418	184	09-May-22	08-May-25
Nepal	282	204	79	260	166	12-Jan-22	11-Mar-25
Niger	197	158	39	298	226	08-Dec-21	07-Dec-24
Sao Tome-Principe	15	4	11	24	161	02-Oct-19	01-Feb-23
Sierra Leone	124	47	78	383	184	30-Nov-18	29-Jun-23
Somalia	253	35	218	218	133	25-Mar-20	24-Mar-23
Sudan	1,733	742	992	992	157	29-Jun-21	28-Sep-24
Uganda	722	451	271	632	175	28-Jun-21	27-Jun-24
Standby Credit Facility (1)	151	65	86	194			
Senegal	151	65	86	194	60	07-Jun-21	06-Dec-22
Total Current PRGT Arrangements (21)	7,280	4,143	3,137	8,465			
Memorandum Items:							
Credit outstanding from members without	current arrangement	and outright loans	3.	6,374			
Total Credit Outstanding.				14,838			

as of June 10, 2022 (In millions of SDRs, unless indicated otherwise) 1/

1/ -- Indicates zero value, zero indicates amounts less than SDR 0.5 million. Totals may not add due to rounding.

2/ Includes Loans Outstanding under expired arrangements and outright loans.