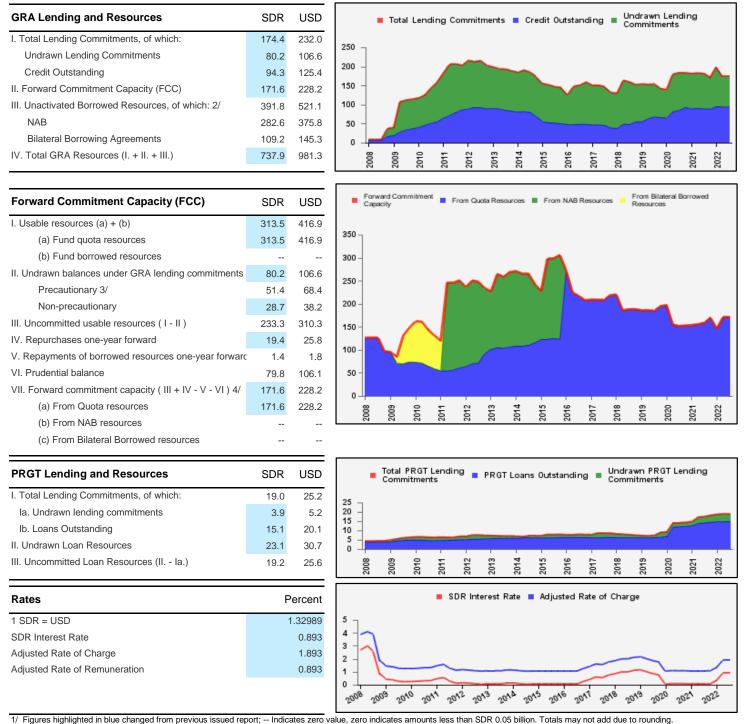


Weekly Report on Key Financial Statistics

Table 1. Key Indicators 1/

as of July 01, 2022

(In billions of SDRs, unless indicated otherwise)



2/ Excludes 20% prudential balance and borrowing lines of participants/members that are currently not in the FTP; for the NAB, also excludes borrowing lines of participants that have not yet adhered to the NAB as well as any outstanding NAB claims and undrawn committed resources under current NAB-eligible arrangements.

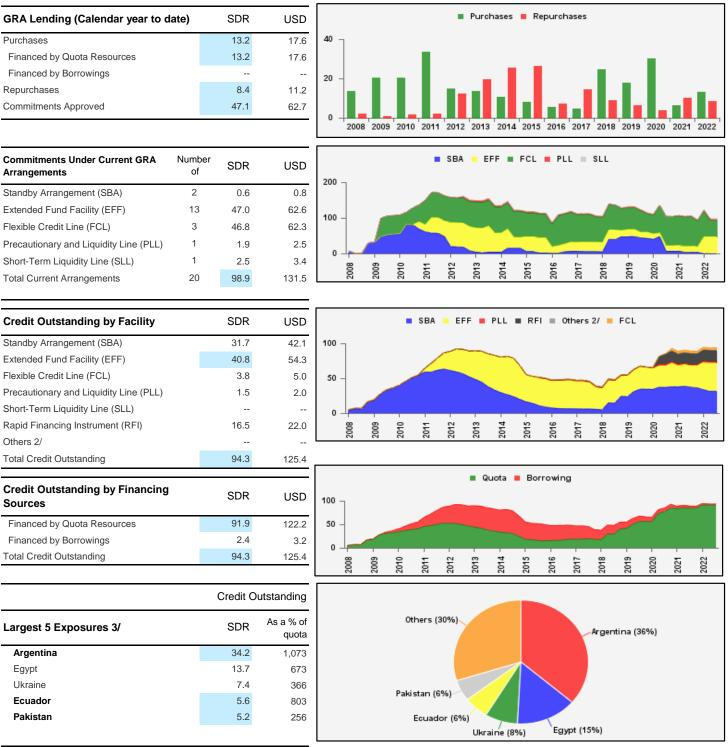
3/ Undrawn balances under arrangements treated as precautionary by the authorities.

4/ In the event of activation of the NAB and/or bilateral borrowed resources, the FCC is modified to take account of additional usable resources under these arrangements (which exclude a prudential balance and non-FTP members).

Table 2a. Use of GRA Resources 1/

as of July 01, 2022

(In billions of SDRs, unless indicated otherwise)



1/ Figures highlighted in blue changed from previous issued report; -- Indicates zero value, zero indicates amounts less than SDR 0.05 billion. Totals may not add due to rounding.

2/ Includes outstanding credit under the former Compensatory Financing Facility; for the chart also includes outstanding credit under the former

Emergency Post Conflict and Natural Disaster Assistance policy.

3/ Members with current arrangements are bolded.

Table 2b. Current Financial Arrangements (GRA)

as of July 01, 2022 (In millions of SDRs, unless indicated otherwise) 1/

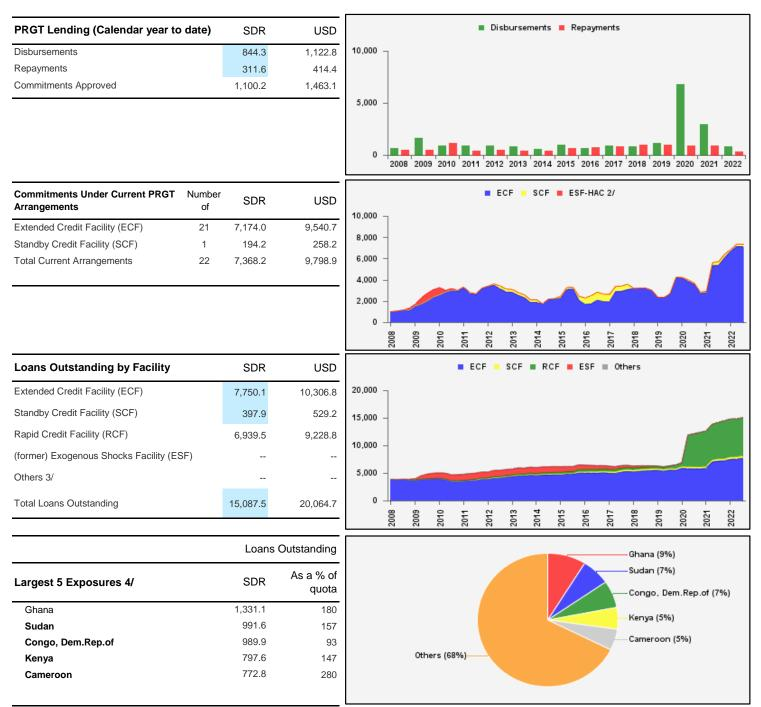
Member	Amount Commited	Amount Undrawn	Amount — Drawn	Credit Outstanding		Period of Arrangement	
				Amount 2/	As a % of Quota	Effective Date	Expiration Date
Standby Arrangement (2)	599	318	280	973			
Georgia 3/	210	210		477	226	15-Jun-22	14-Jun-25
Senegal	388	108	280	496	153	07-Jun-21	06-Dec-22
Extended Fund Facility (13)	47,039	28,630	18,409	49,160			
Argentina	31,914	21,914	10,000	34,207	1,073	25-Mar-22	24-Sep-24
Cameroon	322	184	138	138	50	29-Jul-21	28-Jul-24
Costa Rica	1,237	825	413	782	212	01-Mar-21	31-Jul-24
Ecuador	4,615	497	4,118	5,599	803	30-Sep-20	29-Dec-22
Equatorial Guinea	205	176	29	77	49	18-Dec-19	17-Dec-22
Ethiopia	752	662	90	391	130	20-Dec-19	19-Dec-22
Gabon	389	192	197	770	357	28-Jul-21	27-Jul-24
Jordan	1,146	556	590	1,083	316	25-Mar-20	24-Mar-24
Kenya	1,248	773	475	475	88	02-Apr-21	01-Jun-24
Moldova	396	315	82	279	162	20-Dec-21	19-Apr-25
Pakistan	4,268	2,124	2,144	5,194	256	03-Jul-19	02-Oct-22
Seychelles	74	20	55	86	375	29-Jul-21	28-Mar-24
Suriname	473	394	79	79	61	22-Dec-21	21-Dec-24
Flexible Credit Line (3)	46,810	46,810		3,750			
Colombia 3/	7,156	7,156		3,750	183	29-Apr-22	28-Apr-24
Mexico 3/	35,651	35,651				19-Nov-21	18-Nov-23
Peru 3/	4,004	4,004				27-May-22	26-May-24
Precautionary and Liquidity Line (1)	1,884	1,884		377			
Panama 3/	1,884	1,884		377	100	19-Jan-21	18-Jan-23
Short-Term Liquidity Line (1)	2,529	2,529					
Chile 3/	2,529	2,529				20-May-22	19-May-23
Total Current GRA Arrangements (20)	98,861	80,172	18,689	54,259			
Memorandum Items:							
Credit outstanding from members without current arrangement and outright disbursements.				39,998			
Total Credit Outstanding.		94,258					

1/ -- Indicates zero value, zero indicates amounts less than SDR 0.5 million. Totals may not add due to rounding.
2/ Includes Credit Outstanding under expired arrangements and outright disbursements.
3/ The undrawn commitment of the arrangement is treated as precautionary by the authorities.

Table 3a. Use of Concessional PRGT Resources 1/

as of July 01, 2022

(In millions of SDRs, unless indicated otherwise)



1/ Figures highlighted in blue changed from previous issued report; -- Indicates zero value, zero indicates amounts less than SDR 0.05 million. Totals may not add due to rounding.

2/ The last commitment under the old ESF-HAC Facility expired on December 3, 2011.

3/ Includes outstanding and overdue loans under the (former) Structural Adjustment Facility and Trust Fund.

4/ Members with current arrangements are bolded.

Table 3b. Current Financial Arrangements (PRGT)

Member	Amount Committed	Amount Undrawn	Amount — Drawn	Loans Outstanding		Period of Arrangement	
				Amount 2/	As a % of Quota	Effective Date	Expiration Date
Extended Credit Facility (21)	7,174	3,820	3,354	8,560			
Afghanistan	259	74	185	380	117	06-Nov-20	05-May-24
Cabo Verde	45	34	11	35	148	15-Jun-22	14-Jun-25
Cameroon	161	92	69	773	280	29-Jul-21	28-Jul-24
Central African Rep.	84	48	36	207	186	20-Dec-19	19-Dec-22
Chad	393	336	56	457	326	10-Dec-21	09-Dec-24
Congo, Dem.Rep.of	1,066	609	457	990	93	15-Jul-21	14-Jul-24
Congo, Rep. of	324	194	130	162	100	21-Jan-22	20-Jan-25
Gambia	55	10	45	77	124	23-Mar-20	22-Jun-23
Kenya	407	195	212	798	147	02-Apr-21	01-Jun-24
Liberia	155	87	68	193	75	11-Dec-19	10-Dec-23
Madagascar	220	122	98	623	255	29-Mar-21	28-Jul-24
Mali	140	60	80	401	215	28-Aug-19	27-Aug-22
Moldova	198	114	84	185	107	20-Dec-21	19-Apr-25
Mozambique	341	273	68	409	180	09-May-22	08-May-25
Nepal	282	204	79	260	166	12-Jan-22	11-Mar-25
Niger	197	118	79	336	256	08-Dec-21	07-Dec-24
Sao Tome-Principe	15	4	11	24	160	02-Oct-19	01-Feb-23
Sierra Leone	124	31	93	395	190	30-Nov-18	29-Jun-23
Somalia	253	21	232	232	142	25-Mar-20	24-Dec-23
Sudan	1,733	742	992	992	157	29-Jun-21	28-Sep-24
Uganda	722	451	271	632	175	28-Jun-21	27-Jun-24
Standby Credit Facility (1)	194	54	140	248			
Senegal	194	54	140	248	77	07-Jun-21	06-Dec-22
Total Current PRGT Arrangements (22)	7,368	3,874	3,494	8,808			
Memorandum Items:	ourront orrongoment	and outright loans		C 070			
Credit outstanding from members without Total Credit Outstanding.	i.	6,279 15,088					

as of July 01, 2022 (In millions of SDRs, unless indicated otherwise) 1/

1/ -- Indicates zero value, zero indicates amounts less than SDR 0.5 million. Totals may not add due to rounding.2/ Includes Loans Outstanding under expired arrangements and outright loans.