© 2008 International Monetary Fund

Kingdom of the Netherlands—Netherlands Antilles: 2008 Article IV Consultation— Staff Report; Public Information Notice on the Executive Board Discussion; and Statement by the Executive Director for the Kingdom of the Netherlands—Netherlands Antilles

Under Article IV of the IMF's Articles of Agreement, the IMF holds bilateral discussions with members, usually every year. In the context of the 2008 Article IV consultation with the Kingdom of the Netherlands—Netherlands Antilles, the following documents have been released and are included in this package:

- The staff report for the 2008 Article IV consultation, prepared by a staff team of the IMF, following discussions that ended on June 30, 2008, with the officials of the Kingdom of the Netherlands—Netherlands Antilles on economic developments and policies. Based on information available at the time of these discussions, the staff report was completed on August 18, 2008. The views expressed in the staff report are those of the staff team and do not necessarily reflect the views of the Executive Board of the IMF.
- A Public Information Notice (PIN) summarizing the views of the Executive Board as expressed during its September 15, 2008 discussion of the staff report that concluded the Article IV consultation.
- A statement by the Executive Director for the Kingdom of the Netherlands—Netherlands Antilles.

The policy of publication of staff reports and other documents allows for the deletion of market-sensitive information.

Copies of this report are available to the public from

International Monetary Fund • Publication Services 700 19th Street, N.W. • Washington, D.C. 20431 Telephone: (202) 623-7430 • Telefax: (202) 623-7201 E-mail: <u>publications@imf.org</u> Internet: http://www.imf.org

Price: \$18.00 a copy

International Monetary Fund Washington, D.C.

INTERNATIONAL MONETARY FUND

KINGDOM OF THE NETHERLANDS—NETHERLANDS ANTILLES

Staff Report for the 2008 Article IV Consultation

Prepared by Staff Representatives for the 2008 Consultation with the Kingdom of the Netherlands—Netherlands Antilles

Approved by Alessandro Leipold and Martin Fetherston

August 18, 2008

EXECUTIVE SUMMARY

Background: The promise of fiscal discipline and debt relief, under the agreement to dissolve the Netherlands Antilles, has boosted investor confidence and growth. Implementation of the dissolution agreement has begun, although the actual constitutional changes are now scheduled for January 2010. The new fiscal framework (a balanced budget, debt limits and supervision) is already in place in the BES islands (Bonaire, St. Eustatius, and Saba) and due to start in 2009 in Curaçao and St. Maarten. The authorities are pushing ahead with welcome reform proposals to improve: tax policy, labor markets, public enterprise finances, pensions, and healthcare.

Challenges: The immediate challenge is complete the transition phase expeditiously by finalizing important details, including the terms of debt relief. An ongoing challenge will be economic management in the absence of key macroeconomic policy tools—structural reforms will be crucial for improving competitiveness and maintaining external viability. The authorities will also need to address the strain on public finances from entitlement costs, and the impact of debt relief-related liquidity on financial sector balance sheets.

Staff views: On current trends, growth is expected to stay strong in 2008 and over the medium term, provided investor confidence can be preserved. The authorities' push for reforms and the direction of policies is welcome, but implementation will be key to preserving investor confidence. Pension reforms and healthcare cost controls would help ensure fiscal sustainability. The liquidity injection from debt relief will need to be managed judiciously, including through a phased reduction in capital controls.

Authorities' views: The authorities were in broad agreement and have already taken several measures. Pension reform (raising the retirement age) and labor market reform are likely to be particularly challenging.

I. Recent Economic Developments	3
II. Prospects, Opportunities and Challenges	8
A. Macroeconomic Outlook and External Sustainability	
B. Fiscal Sustainability	
C. Financial Sector Development and Stability	17
D. Structural Reforms and Competitiveness.	18
E. Statistics	19
III. Staff Appraisal	20
Text Box	
1. Constitutional Changes and a New Fiscal Framework: The Key Elements	4
Tables	
1. Selected Economic and Financial Indicators, 2003–07	22
2. Indicators of External and Financial Vulnerability, 2003–07	
3. Structure of the Financial Sector, 2003–07.	
4. Medium-Term Macroeconomic Framework, 2003–11	
5. Balance of Payments, 2003–11	
6. Operations of the General Government, 2003–11	
Figures	
1. Recent Economic Developments	5
 Netherlands Antilles and Selected Caribbean Countries: Financial Sector Indicators 	
 External Debt Sustainability: Bound Tests 	
4. Competitiveness Indicators, 1990–2008	
 Cross-Country Competitiveness and Vulnerability Indicators, 1995–2008 	
 Public Debt Sustainability: Bound Tests 	

Contents

2

I. RECENT ECONOMIC DEVELOPMENTS

1. The promise of large-scale debt relief and fiscal responsibility under the dissolution agreement for the Netherlands Antilles has boosted investor confidence and ended a long period of stagnation (Box 1, Table 1, Figure 1). Economic growth accelerated sharply in 2007 to 3.8 percent, driven by investments in infrastructure, housing¹ and tourism sectors, and increased private consumption, supported by income tax cuts and higher employment. The expansion was partly supported by credit growth, reflecting monetary easing in the United States. Preliminary indications are that the growth momentum is continuing in 2008.

2. **Inflation, historically low, jumped in 2008 due to an elimination of implicit oil subsidies**. Earlier in 2008, parliament approved a full pass-through of energy price increases to consumers, which it had delayed since 2006, forcing the budget to absorb the costs as lower dividends. As a result, inflation, which usually broadly tracks U.S. inflation due to the anchor of the exchange rate peg to the dollar, rose, reaching 4.2 percent in Curaçao in May 2008. Food price increases have had less impact, given a low weight in the CPI basket.

3. The current account deficit increased sharply in 2007 in line with the surge in FDI flows related to large hotel projects. Exports moderated temporarily due to fire-related damages in the free-trade zone. However, tourism was a bright spot; notwithstanding the U.S. slowdown,² competitiveness was boosted by prior investments in infrastructure, the euro appreciation, strong growth in the Netherlands, and downward pressures on costs from immigration. Imports surged in tandem with high oil prices and domestic demand, as could be expected given high import elasticities typical for small open economies with limited domestic agricultural and manufacturing production. The large current account deficit—16 percent of GDP in 2007—was more than financed by FDI, increased Dutch aid, and private sector trade credits. As a result, reserve coverage improved, fully covering short-term liabilities.

4. The government retrenched its finances through 2007, mainly through controls on spending. Notwithstanding income tax cuts in 2006, revenues held steady due to improvements in collections, including reductions in tax backlogs, and more recently, the introduction of modern techniques (container scanning) to prevent evasion of import and sales taxes. Spending cuts focused on curtailing current primary spending through reductions

¹ The strong euro, longstanding tax rebates, and high Dutch house prices have fuelled demand for retirement and vacation homes in the Antilles.

 $^{^{2}}$ U.S. tourism, predominantly time-shares in St. Maarten, is less sensitive to economic fluctuations than hotelor cruise-based tourism. Most Curaçao tourists are Europeans.

Box 1. Constitutional Changes and a New Fiscal Framework: The Key Elements

According to the December 2005 agreement to dissolve the Netherlands Antilles federation, Curaçao and St. Maarten will gain *status aparte* (as did Aruba in 1986), while the BES islands will become part of the Netherlands. While some specific details remain to be finalized, key elements of the dissolution agreement are:

- Debt cancellation of about 80 percent of total public debt as of December 31, 2005 by the Netherlands. Details of the coverage, schedule, and modality of debt relief remain to be finalized, and the actual operations have been delayed. Debt relief will be conditional on the establishment of a fiscal framework, applicable to the local government of each island, and including:
 - The introduction of medium-term budgeting;
 - The establishment of a fiscal supervisor (chaired by a Dutch appointee) to supervise borrowing decisions, ensure that the fiscal rule (see below) is fully implemented, and advise responsible ministers.
 - A balanced current budget rule, with borrowing restricted to within-year cash management needs. Deviations will be allowed only in case of a disaster, with disaster relief subject to the approval of the fiscal supervisor.
 - Borrowing caps for capital expenditure, limiting annual interest payments to five percent of the average total revenue of the preceding three years, with loans for investments to be approved by the fiscal supervisor only if budget implementation is in line with the fiscal rule.
- A common central bank for Curaçao and St. Maarten responsible for monetary policy and financial sector supervision for both islands.
- A socio-economic initiative (SEI) to tackle social and economic problems.

The implementation of the dissolution agreement has already started, although the technical changes in the islands' status (the "constitutional changes") have now been postponed until January 2010. The BES islands have already introduced the fiscal framework, which Curaçao and St. Maarten are scheduled to begin implementing as from 2009. They have also agreed in principle to remain in a currency union, with the central bank in charge of monetary and exchange rate policies and financial sector supervision in both islands. The BNA's charter is being modified accordingly, with agreement on the Board's composition still pending.

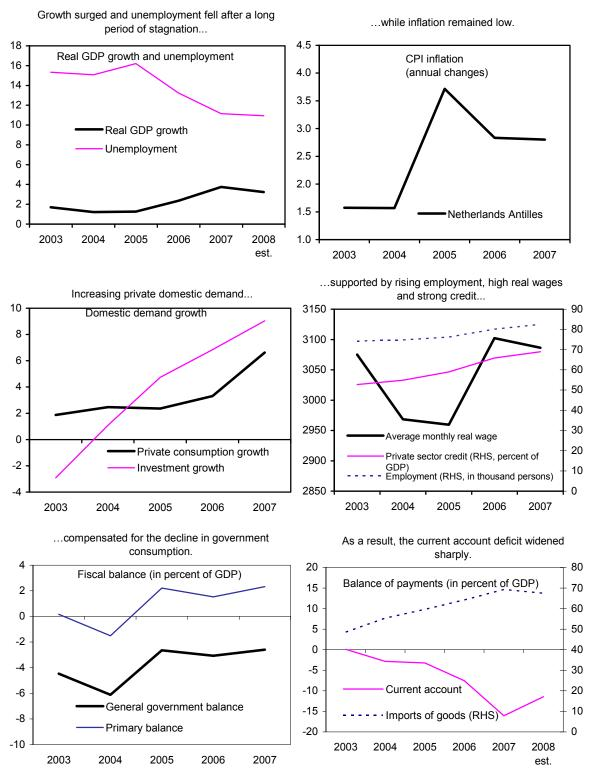


Figure 1. Netherlands Antilles: Recent Economic Developments

Sources: National authorities and Fund staff estimates.

in the wage bill and spending on goods and services, though, in 2007, some arrears to APNA (the civil service pension fund) were incurred. However, total spending has remained high because of interest payments. Public debt remains close to 80 percent of GDP ahead of debt relief. All in all, the current budget balance has been held at 2¹/₃ percent of GDP during 2005–07.

5. The Bank of the Netherlands Antilles (BNA) tightened monetary policy, restraining credit growth. To offset the reduction in its benchmark pledging rate following cuts in the target U.S. federal funds rate, and to mop up excess liquidity, the BNA raised reserve requirements—its main policy instrument, besides CD auctions—from 12¹/₄ to 13¹/₄ percent in several steps since 2005. Credit to the private sector has grown steadily (12 percent year-on-year in May 2008), reflecting increased investor confidence and lower lending rates associated with intensified competition. Meanwhile, with inflows strong, the BNA has exceeded its target for reserve coverage (three months of imports).

6. **The financial sector seems broadly healthy and compares favorably with the region** (Table 2, Figure 2). Financial soundness indicators show adequate capitalization and profitability. Nonperforming loans remain moderate by Caribbean standards, notwithstanding some increase recently. Banking sector assets remain concentrated in the top two banks, reflecting limited competition on the funding side due to capital controls on institutional investors (pension funds and insurance companies), and market segmentation. However, increasing competition from smaller banks has compressed lending spreads modestly. Following a loss of market share earlier in the decade, assets of the international financial sector³ have since begun to recover (Table 3). Neither the domestic nor the international financial sectors have been affected by the global financial turbulence. Supervision and AML/CFT efforts have been strengthened (Informational Annex I, including implementation of Fund policy recommendations).

³ IMF Country Report No. 04/271.

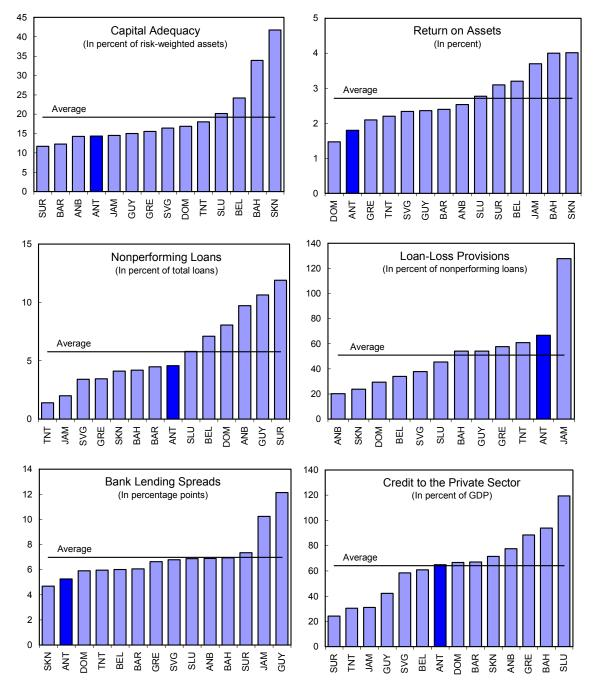


Figure 2. Netherlands Antilles and Selected Caribbean Countries: Financial Sector Indicators (2007, or latest available observation)

Sources: Bank van de Nederlandse Antillen; *International Financial Statistics*; and Fund staff estimates. ANT–Netherlands Antilles; ANB–Antigua & Barbuda; BAH–The Bahamas; BAR–Barbados; BEL–Belize; DOM–Dominica; GRE–Grenada; GUY–Guyana; JAM–Jamaica; SKN–St. Kitts & Nevis; SLU–St. Lucia; SUR–Suriname; SVG–St. Vincent & the Grenadines; TNT–Trinidad & Tobago.

II. PROSPECTS, OPPORTUNITIES AND CHALLENGES

7. Discussions focused on the opportunities and challenges presented by the dissolution agreement:

- Although many reforms are planned (Informational Annex I), unresolved details in some areas are complicating decision-making. For instance, the terms of debt relief payments remain unclear, with important implications for fiscal policy, liquidity management, and financial sector balance sheets. Decisions regarding postdissolution public sector institutional arrangements (including mechanisms to transfer central government tasks to local governments) are also pending.
- An ongoing challenge for policymakers will be how to use the limited tools at their disposal to support growth, while containing vulnerabilities. The exchange rate peg constrains monetary policy and the forthcoming rule will all but eliminate the fiscal policy tool. The freedom of Antilleans to migrate to the Netherlands poses an additional constraint by contributing to downward inflexibility in wages in key sectors (especially high-skilled labor); high wages and large structural unemployment impede cost competitiveness. Finally, the small size of the economy limits the scope to diversify economic activities and improve cost competitiveness through large-scale immigration.

8. Against this background, discussions focused on the macroeconomic outlook with emphasis on policies to deal with three main areas of vulnerability:

- Accommodating the strains on public finances from ageing related costs;
- Managing the impact of debt relief on financial sector balance sheets; and,
- Maintaining the viability of the peg through measures to improve competitiveness and foster investor confidence.

A. Macroeconomic Outlook and External Sustainability

9. On current trends, growth is likely to remain strong in 2008 and above historical norms over the medium term provided investor confidence can be sustained (Table 4). Growth is estimated at about 3 percent in 2008, broadly in line with the expectations of the Ministry of Finance; the BNA was more cautious. Growth is expected to be shored up by imported monetary easing, and ongoing investments in infrastructure, housing and tourism. Private consumption growth is likely to be more subdued than in 2007, as the impact of higher employment and planned minimum wage increases is partly offset by the decline in purchasing power due to the uptick in inflation. Staff estimates are cautiously optimistic for the medium term ($2\frac{1}{2}$ percent by 2011), predicated on the expectation that export markets

will recover; recent infrastructure investments will have increased potential output; and the introduction of a fiscal rule and debt forgiveness will foster crowding-in of the private sector.

10. Following a sharp uptick in 2008, inflation is expected to broadly track that of the U.S. Staff and the authorities project inflation to reach 5 percent by end-2008, reflecting energy and utility price increases. Thereafter, inflation should again converge to U.S. levels; pending regulatory changes should eliminate significant future delays in passing international oil price developments through to domestic prices. The containment of average wages through low-wage immigration and the high import elasticity of demand will also limit inflationary pressures.

11. The 2008 current budget deficit is expected to decline, despite the delay in debt

relief. This improvement can be attributed to higher revenues from stronger-than-budgeted economic growth, larger dividends from enterprises (reflecting the large adjustment in oil and utility prices), and the full-year effect of the improvements in tax collection introduced in late 2007. Current primary spending—on a downward track since 2004—has been restrained to the 2007 level, despite modest increases in outlays related to the constitutional changes and payment-infull of APNA premiums. Thus, the current

· ·	•	
	2007	2008
		Without
		debt relief
Total revenue	23.7	23.9
Total expenditure	26.3	27.6
Capital expenditure	0.3	1.8
Current expenditure	26.0	25.8
Non-interest payments	21.1	21.1
Interest payments	4.9	4.7
Overall deficit	-2.6	-3.7
Primary balance	2.3	1.0
Current balance	-2.3	-1.9
Current primary balance	2.6	2.8

Netherlands Antilles: Fiscal Adjustment (In percent of GDP)

budget deficit is on track to remain below the Sources: National authorities and Fund staff estimates. 2007 level, despite the delay in debt relief (adding an additional $3\frac{1}{2}$ percent of GDP to expenditures). A steep increase in aid-financed investment cofinancing (decided when debt relief was expected to occur in 2008) will, however, widen the overall deficit sharply, to some $3\frac{3}{4}$ percent of GDP.

12. External current account developments are likely to remain manageable

(Table 5). Following the completion of big-ticket tourism-related projects, the current account deficit is likely to narrow, but remain significant, over the medium term assuming that investment needs continue to be financed by foreign savings in the form of grants and FDI. While the "headline" current account deficit will remain significant, the deficit net of grant aid and FDI—a better measure of vulnerability—will be much smaller. In the absence of such financing, the current account deficit would automatically adjust—import demand generated by these inflows would not materialize. Reserve coverage is expected to remain sufficient at 3½ months of imports. External debt, already moderate, is expected to fall further after debt relief. Its projected evolution, consistent with the benign current account outlook, is robust to shocks (Figure 3).

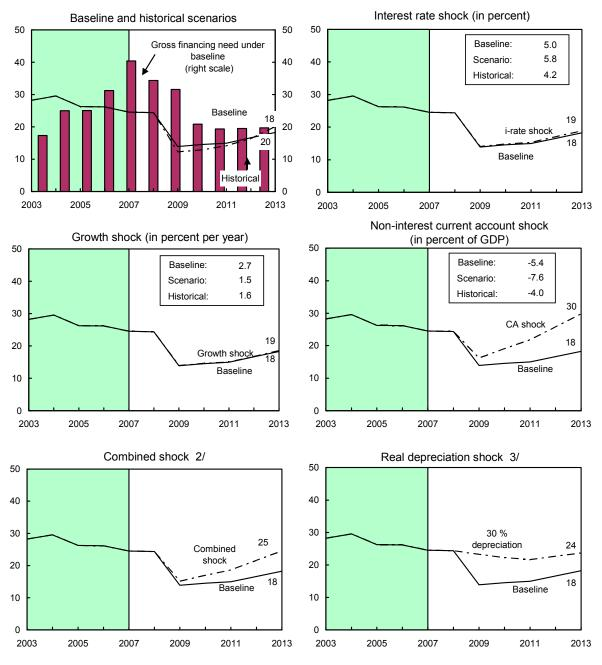


Figure 3. Netherlands Antilles: External Debt Sustainability: Bound Tests 1/ (External debt in percent of GDP)

Sources: Bank van de Nederlandse Antillen; and Fund staff estimates.

1/ Shaded areas represent actual data. Individual shocks are permanent one-half standard deviation shocks. Figures in the boxes represent average projections for the respective variables in the baseline and scenario being presented. Tenyear historical average for the variable is also shown.

2/ Permanent 1/4 standard deviation shocks applied to real interest rate, growth rate, and current account balance.

3/ One-time real depreciation of 30 percent occurs in 2009.

13. **Provided reforms are implemented, the improvement in various competitiveness indicators should continue** (Figure 4). Low inflation, as well as a sharp depreciation vis-à-vis the euro by virtue of the dollar peg, has implied a significant depreciation of the CPI-based real effective exchange rate (REER). The estimated equilibrium REER has fallen since the beginning of the decade owing to reductions in government consumption and the terms of trade. The actual REER appears to be broadly in line with fundamentals (3 percentage points from its estimated equilibrium rate in the past four years). If planned reforms are implemented, then the recent gains in market share for goods exports, and tourism market shares relative to Caribbean competitors, should also hold up.

14. **In this environment, the long-standing peg to the U.S. dollar remains viable**. The economy's small size and its strong economic and commercial ties with the U.S., argue for maintaining the peg. The authorities view the peg as a durable and effective nominal anchor, instrumental in keeping inflation and inflationary expectations low, and fostering trade and investment by allowing long-term investment planning. Maintenance of a nominal peg is also consistent with policies in similarly situated competitor countries in the region (Figure 5). Staff concurred and also supported St. Maarten's decision to continue its currency union with Curaçao, since a separate central bank (under consideration at one point) would entail high costs relative to the seigniorage and monetary policy benefits. In this context, staff urged that changes to the BNA's charter not undermine its political independence.

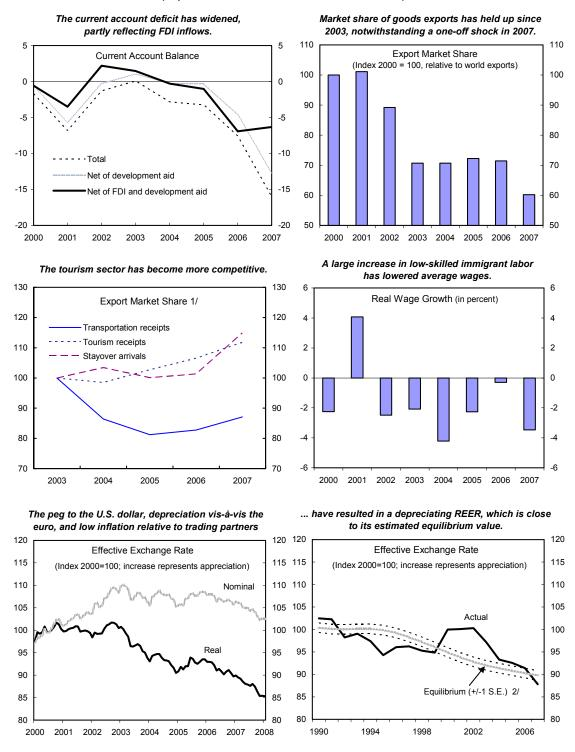


Figure 4. Netherlands Antilles: Competitiveness Indicators, 1990–2008 (In percent of GDP, unless otherwise indicated)

Sources: Bank van de Nederlandse Antillen; and Fund staff estimates.

1/ For transportation and tourism receipts, market share relative to Eastern Caribbean partners; for stayover arrivals, relative to The Bahamas and Barbados.

2/ See Cashin and Pineda (forthcoming Working Paper). Equilibrium REER estimated using panel data for 11 eastern Caribbean economies, with the REER a function of the following fundamentals: productivity differentials, terms of trade, government consumption and net foreign assets.

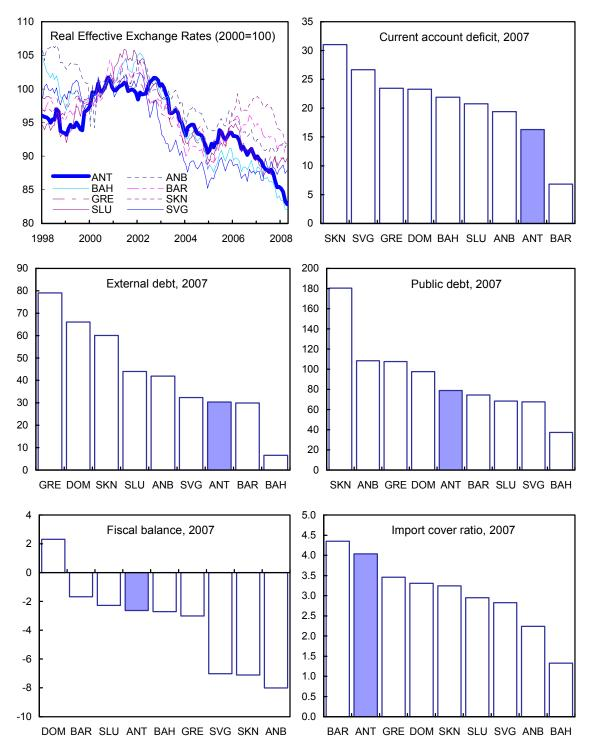


Figure 5. Cross-Country Competitiveness and Vulnerability Indicators, 1995–2008 (In percent of GDP, unless otherwise indicated)

Source: National authorities and IMF, IFS.

Netherlands Antilles=ANT, Antigua and Barbuda=ANB, Bahamas= BAH, Barbados=BAR, Dominica=DOM, Grenada=GRE, St. Kitts and Nevis=SKN, St. Lucia =SLU, St. Vincent and the Grenadines=SVG.

B. Fiscal Sustainability

15. The balanced budget rule and fiscal supervision will start in 2009;

implementation will be key. Given the benign macroeconomic outlook, the authorities and staff agreed that the establishment of the proposed fiscal rule as from 2009—and the implied fiscal consolidation—would be appropriate. The annual deficit-cum-debt limits are designed to constrain fiscal policy and ensure that the benefits of debt forgiveness are not undercut by new public borrowing (a recurrent problem in the past). Staff cautioned that the successful implementation of the fiscal rule would be key. This time, the rule may be more successful in imposing fiscal discipline, given the merger of different layers of government (hitherto a key source of friction) in the new structure and a reduced expectation of future bailouts. The authorities saw the participation of the Dutch government in the supervisory body and the ability of the supervisor to escalate concerns to the Kingdom of Netherlands as being the most important deterrents. Staff also stressed the critical importance of ensuring proper accountability and insulating the supervisory body from political pressure.

16. Going forward, fiscal policy will need to balance the twin objectives of preserving competitiveness and remaining sustainable within the constraints of the fiscal rule. Competitiveness considerations argued for lower tax, wage, and social contribution rates relative to competitors to attract business; yet, wages, pensions, and safety nets needed to remain competitive with the Netherlands to attract and retain skilled labor. At the same time, public finances would need to make room for commitments arising from the entitlement policies. Public debt will be sustainable post-debt relief (Figure 6).

17. **Preliminary balanced budget plans for 2009-11 assume revenue neutral tax policy changes**. The authorities intend to broaden the tax base through a revenue-neutral rebalancing of the tax burden with lower direct tax rates⁴ and higher indirect tax rates; to convert the turnover tax into a "VAT" by eliminating cascading; and, to continue improving collections by upgrading databases, simplifying procedures and rationalizing tax rates.⁵ They also intend to improve public enterprise finances by introducing automatic adjustment of tariffs and better oversight of balance sheets.

18. **On spending, additional measures would be required to balance the current budget**. If interest savings from debt relief—some 3½ percent of GDP per year—could be fully saved, this would be more than sufficient to bring the current budget deficit of 2008 into balance from 2009 onwards. However, absent reform, additional spending pressures will arise from three sources starting 2009. First, the government's pension premium payments to

⁴ Initial proposals envisage cutting personal and corporate income tax rates by some 5–8 percent and 8–10 percent respectively, and increasing the turnover tax from 5 to 12 percent.

⁵ Tax revenues could be further bolstered after the eventual privatization of the state-owned oil refinery.

APNA are set to increase due to inflation indexation. Second, there will be a need—within the constraints of the fiscal rule— for effectively targeted social transfers to vulnerable sections of society to mitigate the impact of food and fuel price increases and indirect taxes. Finally, without entitlement reforms, the SVB (Social Insurance Bank) is set to face rising deficits every year due to increasing healthcare costs and pension payments to an ageing population. These must be met through budget transfers of some ½ percent of GDP per year during 2009–11. Together, these new spending pressures would absorb the debt relief-induced interest savings, and, furthermore, require current budget surpluses of some ½ percent of GDP to be set aside every year as transfers to SVB (Table 6).

19. **Discussions focused on expenditure-saving measures**. The authorities' current plans (still preliminary) entail sharp real cuts in all categories of current primary spending, mostly through rationalization and greater oversight of subsidies. Given past cuts in civil service size and pay, the authorities considered further civil service downsizing would be difficult, especially since work processes had not been streamlined. Staff was sympathetic to these concerns, but noted that—given additional spending pressures in the absence of reform—there may be no alternative but to seeking further savings from rationalizing the civil service and processes in the new political structure, and limiting wage increases to productivity growth.

20. The reform of entitlements, already started, should now be completed. Staff welcomed recent actions to control healthcare costs, and reform APNA, by making inflation indexation conditional on the asset-liability coverage ratio, and changing the pension base to the average salary. However, staff also urged that the remaining reforms under consideration, namely raising the retirement age to 65 and, for SVB, eliminating the regressive income ceiling for social contributions,

be completed. The authorities considered raising the retirement age an important, but politically difficult task. Staff noted that these reforms taken together would not only bring pension parameters in line with those in the Netherlands (the main competitor in the labor market),

Pension Systems in the Kingdom of the Netherlands 1/

	Gross	Minimum	Contribution	Minimum
	Replacement	Retirement	Years for Early	Contribution
	Rate	Age	Retirement	Years
Netherlands Antilles 2/	66.2	60	30/35	10
Netherlands	68.3	65	40	10/5

Source: National authorities.

1/ Includes all mandatory parts of the pension system, both public and private. Excludes voluntary pensions.

2/ The number of contribution years for early retirment is 30 and 35 years for APNA under the old and the new arrangement respectively.

but could potentially create room for a future reduction in contribution rates and pension premiums, thereby improving competitiveness and fostering buy-in. Staff also stressed that improving the pension funds' ability to earn higher returns on their assets—without undue risk—by gradually easing investment restrictions would be important to easing their financial burden.

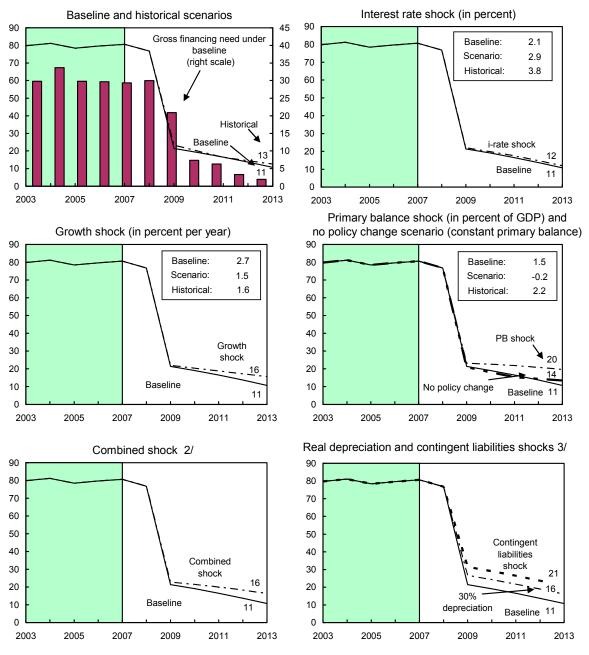


Figure 6. Netherlands Antilles: Public Debt Sustainability: Bound Tests 1/ (Public debt in percent of GDP)

Sources: Sources: Bank van de Nederlandse Antillen; and Fund staff estimates.

1/ Shaded areas represent actual data. Individual shocks are permanent one-half standard deviation shocks. Figures in the boxes represent average projections for the respective variables in the baseline and scenario being presented. Ten-year historical average for the variable is also shown.

2/ Permanent 1/4 standard deviation shocks applied to real interest rate, growth rate, and primary balance. 3/ One-time real depreciation of 30 percent and 10 percent of GDP shock to contingent liabilities occur in 2009, with real depreciation defined as nominal depreciation (measured by percentage fall in dollar value of local currency) minus domestic inflation (based on GDP deflator). The depreciation shock scenario is equivalent to the baseline if debt relief results in zero foreign-currency public debt.

C. Financial Sector Development and Stability

21. **The authorities are taking steps to manage the liquidity impact of debt relief**. Debt relief is likely to take the form of government security buybacks funded by the Netherlands, which could flood the economy with liquidity beyond its capacity to absorb, at a time when the fiscal rule limits opportunities to invest in new government securities. In the first instance, this would provide liquidity to the main holders of existing government securities, namely, the local institutional investors, which face restrictions on the amounts they can invest abroad (the "60:40" rule).⁶ These restrictions—which force institutional investors to earn lower returns on domestic investments compared with alternatives abroad—have been a source of concern for some time; matters are now more pressing given the lack of new government securities and the need for higher payouts to an ageing population. The BNA has responded to these concerns by exploring ways to develop alternative investment opportunities (e.g. the corporate bond market), and has also reduced the "60:40" penalty to make it less costly to invest abroad. Nevertheless, it is reluctant to ease the capital controls in case this would lead to capital outflows.

22. **Staff proposed a three-pronged approach to addressing this problem, which the BNA has since publicly adopted**. First, an effort—already underway—to reach agreement with the Dutch government on a sufficiently gradual schedule of debt relief payments to avoid excess liquidity. Second, some tightening of monetary policy instruments by the BNA may be appropriate, although all acknowledged the limited scope for further tightening, since reserve requirements are already quite high and conventional sterilization on a large scale would be cost-prohibitive, hurting the BNA's balance sheet, and therefore the budget.⁷ Third, the "60:40" investment rule for institutional investors should be gradually phased out. The discussion focused mainly on the rationale and pace of phasing out capital controls.

23. A gradual easing of capital controls to accommodate the liquidity impact of debt relief would help protect financial sector balance sheets, without undermining the exchange rate peg. Staff urged the BNA to avoid removing the controls in one go (e.g. by reducing the penalty to zero) as it could generate macroeconomic imbalances in an economy used to captive funding sources. On the other hand, forcing institutional investors with large holdings of government securities to invest large amounts of liquidity locally would drive down domestic interest rates and endanger their balance sheets (with eventual fiscal consequences), given the scarcity of alternate domestic assets. Developing alternative domestic assets for investment would take time, and may not be of the size and risk-return

⁶ Local institutional investors are required to domestically invest 40 and 50 percent, respectively, of the first and second NAf. 10 million of their reserves and debts, and 60 percent of the remainder. In 2006, the rule was partly relaxed, with deviations allowed but subject to a penalty (5.9 percent at end-2007).

⁷ It would also defeat the purpose of debt relief by transferring liabilities from the government to the BNA.

profile suitable for institutional investors. Staff also cautioned that while banks could invest their additional liquidity abroad, they may instead seek higher rates of return by on-lending these funds domestically. This could translate into pressure on bank balance sheets as banks undertake more risky lending, and further increase asset prices. Unduly rapid domestic credit expansion could—in the extreme—fuel an import boom, thereby realizing the BNA's fears about capital outflows.

24. The phased removal of capital controls would have the additional benefit of fostering financial sector competition. Banks would be forced to compete on the funding side and further improve operational efficiency and diversify income sources. The improvement in competition could be further facilitated by greater financial integration with Caribbean countries (supported by strong supervision), and the consolidation of smaller banks—as is underway—to level the playing field.

25. **Institutions and supervisors are likely to face a more difficult environment in the period ahead**. Financial institutions' profit margins are likely to come under pressure from the disappearance of risk-free investment opportunities, and—as a side-effect of debt relief—lower income from high-yielding government securities. Banks may face incentives for greater risk-taking to maintain profitability, requiring the BNA to be especially vigilant against a deterioration in lending standards. The BNA considered these risks to be more acute in the smaller banks, on the grounds that the large banks were subject to more rigorous risk management by their parent banks. The decision to vest supervisory powers in the BNA post-dissolution was welcome, since it has the necessary expertise.

D. Structural Reforms and Competitiveness

26. With fiscal and monetary policy locked in, structural reforms take on added importance as the chief instrument for boosting competitiveness and preserving investor confidence. The broad range of reforms proposed in the draft tripartite protocol agreed between labor, government and businesses to improve productivity, and the social economic initiative, indicate strong support for seizing this "once-in-a-lifetime opportunity" to undertake necessary reforms.

27. **The planned reforms are welcome, but implementation would be key**. Discussions focused on two areas in particular—taxation and labor market reform—as follows:

On tax reforms, competitiveness considerations should also be taken into account when setting tax rates. Direct tax rates are high by regional standards, with

the tax burden borne disproportionately by the largest firms and workers, deterring foreign investors and skilled labor. Thus, in setting direct tax rates, and streamlining procedures, the authorities would also need to take into account the impact on the competitiveness of businesses. In addition, representatives of the international financial sector stressed the importance of double taxation agreements for their competitiveness.

Р	ersonal income	Corporate	Indirect						
British Virgin Islands	15								
Bahamas	3.4								
Anguilla			3						
Barbados	35	25	15						
Netherlands	52	25.5	19						
Aruba	58.95	28	3						
Dominica	40	30	15						
Average	33.7	30.7	12.2						
Jamaica	25	33.33	16.5						
Venezuela	34	34	14						
Netherlands Antilles 1/	49.4	34.5	5						
St. Vincent & the Grenadi	nes 40	35							
St. Kitts and Nevis		35							

Cross-Country Comparison of Tax Rates

Source: KPMG; Daten Info Service Eibl GmbH at http://www.icldirectory.com/

1/ The standard rate of turnover tax is 5 percent in Curacao and Bonaire and 3 percent in St. Maarten.

The draft tripartite protocol was encouraging, but implementation of the . proposals as a package was required. The draft strategy emphasizes "flexicurity," and puts the onus on all parties to contribute collectively to improving productivity. Thus, it proposes easing dismissal and work permit regulations, while emphasizing training and measures to encourage labor force participation. Staff was encouraged by the business communities' willingness to accommodate labor costs increases (e.g. the planned minimum wage hike), provided these could be ameliorated by flexibility in other areas.

Staff also suggested that in determining which institutions and regulatory bodies to share or duplicate post-dissolution, the Curaçao and St. Maarten authorities should keep agency costs down by exploiting economies of scale where possible.

E. Statistics

28. While improvements have been made in compilation (Informational Annex I), there is scope to further shorten the lag in producing statistics and improving

dissemination. The production of additional core statistical indicators remains stalled for want of funding. Earlier dissemination of preliminary financial sector data would be helpful, and the BNA's plans to automate and accelerate the frequency of reporting by institutional investors is welcome. It also urged that the pending decision on how to produce statistics for St. Maarten after dissolution should take into account the large overhead costs and time required to form a separate statistics agency.

III. STAFF APPRAISAL

29. The prospective dissolution of the Netherlands Antilles poses both opportunities and challenges. A large write-down of public debt provides a unique opportunity to put the budget and the economy on a sustainable footing once for all. The push to enact reforms is therefore encouraging, and should proceed expeditiously. To this end, it would be helpful to complete the transition to the new economic structure as a matter of priority, by clarifying issues that are yet to be resolved, particularly regarding debt relief and the post-dissolution institutional structures.

30. **Balanced growth should continue provided investor confidence, instigated by prospective fiscal discipline and debt relief, can be maintained**. Medium-term growth will likely moderate from its current pace, but it is expected to remain above historical norms, as export markets recover, and fiscal tightening promotes private sector crowding-in. With medium-term current account deficits expected to be manageable, and given recent improvements in competitiveness indicators, the dollar peg remains appropriate.

31. Conditions are favorable for introducing a balanced-budget rule;

implementation will be key. The envisaged measures to underpin the fiscal framework are reassuring. However, proper accountability and insulation of the fiscal supervisory body from political pressure are also necessary.

32. Additional expenditure savings will be needed to achieve balanced budgets from 2009, including by completing entitlement reforms. Plans to sustain revenues—by broadening the tax base, rebalancing the tax burden, and improving collections—are appropriate. But expenditure savings will be critical. They will need to go beyond the proposed cost-containment measures to make room for targeted income subsidies to the poor to mitigate the impact of higher oil and food prices and indirect taxes, and, absent reform, rising entitlement costs. Recent, welcome steps to control healthcare costs and reform the pension system should partly alleviate the strains on public finances. Additional savings should come from civil service rationalization, wage restraint, and further pension reforms, namely, raising the retirement age and changing regressive contribution thresholds.

33. **Managing the impact of debt relief on financial sector balance sheets will be crucial**. The BNA's endorsement of a three-part policy response—to seek agreement with the Dutch government on a more graduated schedule of debt relief to avoid excess liquidity, some monetary tightening, and finally, a gradual easing of capital controls on institutional investors—is therefore welcome. The latter will allow institutional investors to earn higher returns on their assets, easing the fiscal burden, with the additional benefit of further improving financial sector competition on the funding side.

34. The financial sector is broadly healthy, but institutions and supervisors must be vigilant as they face a more difficult environment in the period ahead. The BNA will need to guard against a deterioration in lending standards as financial institutions undertake

more risky lending to preserve profitability when faced with a gradual reduction in risk-free government securities, and a decline in interest rates due to excess liquidity.

35. Given the limited macro policy tools available, structural reform implementation will be key to preserving investor confidence and external competitiveness. In particular, procompetitive tax and labor market policies would be vital. In setting tax rates, which—for direct taxes—are high by regional standards, the authorities should not only ensure revenue neutrality, but also business competitiveness. The broad spectrum of reforms envisaged in the draft tripartite protocol would represent a major step forward. Their implementation as a complete package would reap maximum benefits and foster buy-in among the concerned parties.

36. It is expected that the next Article IV consultation with the Netherlands Antilles will be held on a 24-month cycle. However, if within this 24-month period, the constitutional changes are enacted and the federation of the Netherlands Antilles is dissolved, the appropriate modalities of the Fund's engagement will be revisited in consultation with the authorities concerned.

Area	960 (km ²)	Population (2	180,870			
Percent of population below age 15 (2005) Percent of population aged 65+ (2005) Infant mortality, over 1,000 live births (2004)	24.2 8.5 10.0	Literacy rate, Life expectar	96.7 75.8			
	2003	3 2004	2005	2006	2007	
Real economy (change in percent)						
Real GDP 1/	1.1		1.3	2.4	3.8	
Private consumption	1.9		2.4	3.3	6.6	
Public consumption	5.9		1.3	2.8	2.3	
Gross fixed investment	-2.9		4.7	6.8	9.0	
Net foreign balance 2/	2.0		-2.9	-1.9 2.8	-7.8	
CPI (12-month average)	1.0 15.3		3.7 16.2	2.8 13.2	2.8 11.1	
Unemployment rate (in percent)	10.4	5 15.1	10.2	13.2	11.1	
General government finances (in percent of GDP) Revenue	24.8	3 24.2	27.6	24.1	23.7	
Expenditure	29.3		30.2	27.2	26.3	
Current expenditure	28.0		29.9	26.5	26.0	
Capital expenditure	1.0	5 1.2	0.4	0.6	0.3	
Primary balance	0.2	2 -1.5	2.2	1.5	2.3	
Overall balance	-4.	5 -6.1	-2.6	-3.1	-2.6	
Public debt	79.8	8 81.2	78.4	79.7	80.6	
Money and credit (end of year, change in percent)						
Reserve money	-6.0		13.0	11.0	18.6	
Domestic credit	5.4		10.6	13.6	11.5	
Private sector	1.9		12.8	17.6	11.7	
Government	33.		0.1	-8.4	10.3	
M2	8.4			10.0	12.1	
M2 to net foreign assets (ratio)	3. ⁻ 5		3.0 4.6	3.1 4.5	2.9 4.3	
Money multiplier	5.	4.7	4.0	4.5	4.3	
Interest rates (percent) Pledging rate	2.3	3 2.8	4.5	5.5	5.0	
Government bond yield	6.		6.5	6.8	7.3	
-	0.1		0.0	0.0	1.0	
Balance of payments (in percent of GDP) Trade balance	-34.4	4 -38.6	-41.0	-44.0	-50.8	
Exports of goods	-34.		-41.0	20.2	-30.8	
Imports of goods	48.0		59.6	64.2	69.3	
Current account	0.1		-3.2	-7.6	-16.1	
Capital and financial account	-0.2		2.3	6.5	13.8	
Aid (grants)	1.0	2.6	2.9	2.9	3.3	
NetFDI	0.4	4 0.0	-0.7	-2.3	6.4	
Reserves (in millions of U.S. dollars) 3/	505.3	3 567.2	624.5	699.4	905.4	
(in months of next year's imports of goods)	3.	5 3.5	3.4	3.3	4.0	
(in months of next year's imports of GNFS)	2.	5 2.5	2.5	2.5	3.1	
(In percent of short-term debt)	91.3			92.3	117.9	
External debt (in percent of GDP)	28.2	2 29.6	26.3	26.2	24.5	
(in percent of exports of GNFS)	40.3	3 39.7	34.6	33.6	32.5	
Memorandum items:				_		
Nominal GDP (in millions of U.S. dollars)	3,002		3,270	3,442	3,671	
Average nominal wage level (In thousands of NA f.	,			43.4	43.2	
Per capita GDP (change in percent)	-0.1		-1.4	0.4	1.3	
Nominal effective rate (2000=100)	108		107		105	
Real effective rate $(2000=100)$	9	7 93	93	91	88	
Real effective rate (2000=100)	The Netherlands Antilles is part of the Kingdom of the Netherlan and does not have a separate quota.					
Fund position	The Nether				Nethenands	
		and does no	ot have a sepa			

Table 1. Netherlands Antilles: Selected Economic and Financial Indicators, 2003–07

Sources: Data provided by the authorities; and IMF staff estimates.

1/ National account deflators are not available. CPI index is used instead.

2/ Contribution to GDP growth.

3/ Net international reserves of the central bank, end of period.

	2003	2004	2005	2006	2007
External indicators					
Exports (annual percent change, in U.S. dollars) 1/	2.8	9.5	7.0	8.2	3.4
Imports (annual percent change, in U.S. dollars) 1/	0.8	9.7	9.7	10.6	12.7
Current account balance	0.1	-2.8	-3.2	-7.6	-16.1
Net of FDI	0.5	-2.8	-4.0	-9.8	-9.7
Net of development aid	1.1	-0.3	-0.3	-4.6	-12.7
Net of FDI and development aid	1.5	-0.3	-1.0	-6.9	-6.3
Capital and financial account balance	-0.2	1.9	2.3	6.5	13.8
Net foreign direct investment	0.4	0.0	-0.7	-2.3	6.4
Net portfolio investment	0.1	0.0	-0.7	1.6	-2.2
Net official reserves (in months of imports) 1/	2.5	2.5	2.5	2.5	3.1
Net official reserves (in percent of short-term debt)	91.3	96.9	91.8	92.3	117.9
Net foreign assets (banking system)	25.1	26.2	27.8	28.8	32.3
Broad money to net foreign assets (ratio)	3.1	3.1	3.0	3.1	2.9
Total external debt	28.2	29.6	26.3	26.2	24.5
Total external debt to exports (ratio in percent) 1/	22.5	22.2	19.3	18.7	18.1
Exchange rate (per U.S. dollar, period average)	1.79	1.79	1.79	1.79	1.79
Fiscal indicators	4.5	0.4	0.0	0.4	0.0
General government balance	-4.5	-6.1	-2.6	-3.1	-2.6
Public sector debt	79.8	81.2	78.4	79.7	80.6
Public external debt	14.9	13.0	11.2	12.0	12.5
Financial sector risk indicators					
Mortgage credit (in percent of total assets)	21.5	18.1	16.9	16.3	14.9
Consumer credit (in percent of total assets)	12.9	13.9	13.9	14.7	13.3
Business credit (in percent of total assets)	16.7	17.5	17.7	19.3	17.6
Contingent and off-balance sheet accounts (foreign exchange)	3.2	3.8	3.8	4.1	3.7
Contingent and off-balance sheet accounts	9.8	9.7	8.9	8.8	8.0
Capital adequacy Capital/adjusted-asset ratio 2/	11.8	12.9	13.2	13.9	14.4
Asset quality Nonperforming loans (in percent of total loans) Provision for loan losses (in percent of nonperforming loans)	5.9 61.1	3.6 93.5	2.6 106.0	3.6 87.3	4.6 66.8
Earnings and profitability Return on assets (before taxes and dividends) Return on equity (before taxes and dividends) Interest margin to gross income	1.5 19.3 46.2	1.7 21.5 49.5	2.3 28.1 48.9	2.2 24.1 46.9	1.8 19.5 47.1
Noninterest expenses to gross income Liquidity	56.3	56.7	53.0	49.5	51.4
Loan-to-deposit ratio	66.3	64.9	61.9	64.2	61.4
Liquid assets to short-term liabilities	39.9	39.4	36.3	37.9	37.3
Total assets to total liabilities	124.2	123.8	143.7	144.3	153.4
Sensitivity to market risk Interest rate margin Net foreign assets to regulatory capital	3.1 4.5	2.9 3.9	4.5 5.6	4.4 5.5	4.2 5.1

Table 2. Netherlands Antilles: Indicators of External and Financial Vulnerability, 2003–07 (In percent of GDP, unless otherwise indicated)

Sources: Data provided by the authorities; and IMF staff estimates.

1/ Refers to exports and imports including goods and nonfactor services.

2/ Adjusted-total-assets is defined as total assets minus the asset categories that are subject to a zero risk-weighted factor.

	2003	2004	2005	2006	2007
Domestic financial sector: assets	230	241	253	261	
Banks					
Assets	99	108	119	124	128
Credit to the private sector	50	53	57	62	65
Credit to enterprises	28	30	32	35	36
Credit to households	22	23	25	27	29
Total deposits, excluding interbank deposits	72	78	80	83	87
Nonbanks: assets Life insurance companies	130	133	135	138	
Assets	28	28	31	32	
Capital and reserves	3	3	3	3	
Non-life insurance companies					
Assets	8	8	8	8	
Capital and reserves	2	2	2	3	
				-	
Pension funds Assets	94	97	97	98	
International financial sector: assets	1,371	1,410	1,103	972	
Banks					
Assets	1,318	1,352	1,045	909	1,008
Demand deposits	175	220	197	267	434
Time deposits	293	344	455	317	325
Borrowed funds	714	640	268	194	139
Equity	115	124	100	98	86
Nonbanks: assets	53	58	58	62	
Life insurance companies					
Assets	3	3	3	3	
Capital	1	1	1	1	
Reserves	2	1	2	2	
Non-life insurance companies					
Assets	50	55	55	59	
Capital	18	22	22	26	
Reserves	30	32	32	32	
Memorandum items:					
Number of licensed banks	9	9	9	9	9
Of which: majority state-owned	1	0	0	0	0
In percent of total assets	6	0	0	0	0
Majority foreign-owned (number)	3	4	4	5	5
In percent of total assets	27	27	34	49	57
Number of branches of foreign banks	2	2	2	2	2
In percent of total assets	9	7	7	8	8
Number of banks accounting for:					
25 percent of total assets	1	1	1	1	1
75 percent of total assets	3	3	3	3	4

Table 3. Netherlands Antilles: Structure of the Financial Sector, 2003–07 (In percent of GDP, unless otherwise indicated)

Source: Bank van de Nederlandse Antillen.

	2003	2004	2005	2006	2007	2008 Proj.	2009 Proj.	2010 Proj.	2011 Proj.
Deel economy (change in percent)						110].	110j.	110j.	110j.
Real economy (change in percent) Real GDP 1/	1.7	1.2	1.3	2.4	3.8	3.2	2.9	2.7	2.5
Private consumption	1.7	2.5	2.4	3.3	6.6	4.5	3.5	3.3	2.5
Public consumption	5.9	-3.2	1.3	2.8	2.3	4.5 2.4	2.1	2.1	2.5
Gross fixed investment	-2.9	-5.2	4.7	6.8	9.0	7.9	3.8	2.1	1.0
Net foreign balance 2/	-2.9	-1.5	-2.9	-1.9	-7.8	7.9 3.4	0.4	1.2	1.0
5	2.0 1.6	-1.5	-2.9	-1.9	-7.8	5.0	2.0	2.3	2.4
CPI (12-month average) Unemployment rate (in percent)	15.3	15.1	3.7 16.2	2.0 13.2	2.0 11.1	5.0 10.9	2.0 10.7	2.3	2.4 10.5
	15.5	15.1	10.2	13.2	11.1	10.9	10.7	10.5	10.5
General government finances (in percent of GDP)									
Revenue	24.8	24.2	27.6	24.1	23.7	23.9	23.9	23.9	23.9
Expenditure	29.3	30.3	30.2	27.2	26.3	27.6	24.4	24.3	24.0
Current expenditure	28.0	29.1	29.9	26.5	26.0	25.8	23.4	23.3	23.0
Capital expenditure	1.6	1.2	0.4	0.6	0.3	1.8	1.0	1.0	1.0
Primary balance	0.2	-1.5	2.2	1.5	2.3	1.0	2.4	2.4	2.6
Balance on the current account			-2.3	-2.4	-2.3	-1.9	0.2	0.3	0.6
Overall balance	-4.5	-6.1	-2.6	-3.1	-2.6	-3.7	-0.5	-0.3	-0.1
Public debt 3/	79.8	81.2	78.4	79.7	80.6	76.8	21.4	19.1	16.5
Money and credit (end of year, change in percent)									
Reserve money	-6.0	19.8	13.0	11.0	18.6	17.2	12.4	13.4	13.1
Domestic credit	5.4	11.4	10.6	13.6	11.5	10.4	9.5	7.8	6.9
Private sector	1.9	7.9	12.8	17.6	11.7	11.0	10.7	8.7	7.7
Government	33.7	32.2	0.1	-8.4	10.3	6.3	0.8	0.6	0.2
M2	8.4	10.2	9.4	10.0	12.1	13.4	8.8	9.8	9.4
M2 to net foreign assets (ratio)	3.1	3.1	3.0	3.1	2.9	3.1	3.4	3.6	3.7
Money multiplier	5.1	4.7	4.6	4.5	4.3	4.1	4.0	3.9	3.8
Balance of payments (in percent of GDP)									
Trade balance	-34.4	-38.6	-41.0	-44.0	-50.8	-48.8	-48.1	-46.6	-45.1
Exports of goods	14.2	16.7	18.6	20.2	18.4	18.6	18.7	18.7	18.8
Imports of goods	48.6	55.3	59.6	64.2	69.3	67.4	66.8	65.3	63.9
Current account	0.1	-2.8	-3.2	-7.6	-16.1	-11.4	-9.7	-7.4	-5.3
Capital and financial account	-0.2	1.9	2.3	6.5	13.8	11.4	9.7	7.4	5.3
Aid (grants)	1.0	2.6	2.9	2.9	3.3	2.8	1.8	1.8	1.8
Net FDI	0.4	0.0	-0.7	-2.3	6.4	5.4	3.8	3.5	2.3
Reserves (in millions of U.S. dollars) 4/	505.3	567.2	624.5	699.4	905.4	969.6	967.7	1,012.2	1,064.1
(in months of next year's imports of goods)	3.5	3.5	3.4	3.3	4.0	4.2	4.1	4.1	4.1
(in months of next year's imports of GNFS)	2.5	2.5	2.5	2.5	3.1	3.1	3.0	3.1	3.1
(In percent of short-term debt)	91.3	96.9	91.8	92.3	117.9	117.3	195.4	185.9	181.0
External debt (in percent of GDP) 3/	28.2	29.6	26.3	26.2	24.5	24.4	13.9	14.6	15.0
(in percent of exports of GNFS)	40.3	29.0 39.7	20.3 34.6	33.6	24.5 32.5	24.4 31.5	17.9	14.0	19.0
Memorandum items:							-		,
Nominal GDP (in millions of U.S. dollars)	3,002	3,115	3,270	3,442	3.671	3,981	4,178	4,390	4,609
Per capita GDP (change in percent)	-0.7	0.0	-1.4	0.4	1.3	0.9	4,178	4,390	4,009

Table 4. Netherlands Antilles: Medium-Term Macroeconomic Framework, 2003–11

Sources: Data provided by the authorities; WEO; and IMF staff estimates.

1/ National account deflators are not available. CPI index is used instead.

2/ Contribution to GDP growth.

3/ Assumes debt relief in 2009 of about 80 percent of total debt at end-2005 (specific details still under negotiation). It is assumed that the full amount of debt relief will be immediately available to the budget, but that the actual debt relief will be disbursed by the Dutch (if the preconditions relating to the fiscal framework are met) in accordance with the maturity schedule of the government bonds.

4/ Net international reserves of the central bank, end of period.

(In percent of GDP, unless otherwise indicated)									
	2003	2004	2005	2006	2007	2008 Proj.	2009 Proj.	2010 Proj.	2011 Proj.
Current account	0.1	-2.8	-3.2	-7.6	-16.1	-11.4	-9.7	-7.4	-5.3
Trade balance	-34.4	-38.6	-41.0	-44.0	-50.8	-48.8	-48.1	-46.6	-45.1
Exports	14.2	16.7	18.6	20.2	18.4	18.6	18.7	18.7	18.8
Imports	48.6	55.3	59.6	64.2	69.3	67.4	66.8	65.3	63.9
Services balance	30.8	34.5	34.9	35.8	35.3	36.8	37.2	37.8	38.4
Transportation	2.3	2.5	2.6	2.4	2.5	2.5	2.4	2.4	2.4
Tourism	18.0	21.1	22.2	21.4	21.4	22.8	23.2	23.9	24.4
International financial sector	4.7	5.1	4.5	4.2	3.3	3.6	3.8	3.6	3.7
Refining	6.6	5.6	5.9	6.9	7.2	7.0	6.8	7.0	6.9
Other services	-0.7	0.3	-0.3	1.0	0.8	1.0	0.9	0.9	1.1
Income balance 1/	-0.2	-0.5	-0.5	0.0	0.3	0.2	0.3	0.4	0.2
Current transfers balance	3.9	1.8	3.4	0.7	-0.8	0.5	0.9	1.0	1.1
Incoming transfers	13.1	10.4	12.7	9.6	8.1	8.6	8.9	9.0	9.1
Of which: taxes 2/	2.2	1.8	5.0	2.1	1.0	1.1	1.1	1.1	1.1
Transferred abroad	9.2	8.6	9.3	8.9	8.9	8.2	8.0	8.0	8.0
Capital and financial accounts	-0.2	1.9	2.3	6.5	13.8	11.4	9.7	7.4	5.3
Capital account	0.9	2.5	2.9	2.9	3.3	2.8	1.7	1.7	1.8
Capital transfers balance	0.8	2.5	2.9	2.9	3.3	2.8	1.7	1.7	1.8
Of which: development aid	1.0	2.6	2.9	2.9	3.3	2.8	1.8	1.8	1.8
Financial account	-1.1	-0.6	-0.7	3.6	10.5	8.7	8.0	5.6	3.6
Direct investment balance	0.4	0.0	-0.7	-2.3	6.4	5.4	3.8	3.5	2.3
Portfolio investment balance	0.1	0.0	-0.7	1.6	-2.2	0.1	0.1	0.1	0.1
Other investment balance	0.0	0.6	3.1	5.6	10.5	4.8	4.0	3.1	2.3
Change in reserves (-=increase) 3/	-1.6	-1.2	-2.3	-1.4	-4.2	-1.6	0.0	-1.0	-1.1
Net errors and omissions	0.1	0.9	1.0	1.0	2.2	0.0	0.0	0.0	0.0
Exceptional financing 1/	0.0	0.0	0.0	0.0	0.0	4.9	8.2	8.1	7.7
Net official reserves	16.7	18.2	19.1	20.3	24.7	24.4	23.2	23.1	23.1
In months of next year's merchandise imports	3.5	3.5	3.4	3.3	4.0	4.2	4.1	4.1	4.1
In months of next year's imports of GNFS	2.5	2.5	2.5	2.5	3.1	3.1	3.0	3.1	3.1
In percent of short-term debt 1/	91.3	96.9	91.8	92.3	117.9	117.3	195.4	185.9	181.0
Gross official reserves, excluding gold	12.3	13.3	13.9	21.2	28.1	27.5	26.2	25.9	25.8
In months of next year's merchandise imports	2.6	2.6	2.5	3.4	4.6	4.7	4.6	4.6	4.6
In months of next year's imports of GNFS	1.8	1.9	1.8	2.6	3.5	3.6	3.4	3.5	3.5
In percent of short-term debt 1/	67.4	71.0	67.0	96.4	134.5	132.7	221.0	209.2	202.5
Memorandum items:									
Current account balance net of FDI	0.5	-2.8	-4.0	-9.8	-9.7	-6.0	-5.9	-3.9	-3.0
Current account balance net of development aid	1.1	-0.3	-0.3	-4.6	-12.7	-8.6	-7.9	-5.6	-3.5
Current account balance net of FDI and aid	1.5	-0.3	-1.0	-6.9	-6.3	-3.3	-4.1	-2.1	-1.2
Domestic public and external debt 1/									
External debt	28.2	29.6	26.3	26.2	24.5	24.4	13.9	14.6	15.0
Short-term	18.3	18.8	20.8	22.0	20.9	20.8	11.9	12.4	12.8

Table 5. Netherlands Antilles: Balance of Payments, 2003–11

Sources: Data provided by the authorities; and IMF staff estimates and projections.

Of which: public debt

Of which: public debt

Long-term

Domestic public debt

1/ Assumes debt relief in 2009 of about 80 percent of total debt at end-2005 (specific details still under negotiation). It is assumed that the full amount of debt relief will be immediately available to the budget, but that the actual debt relief will be disbursed by the Dutch (if the preconditions relating to the fiscal framework are met) in accordance with the maturity schedule of the government bonds.

5.3

10.8

7.7

68.1

5.2

5.5

6.0

67.2

6.0

9.9

8.9

65.0

7.5

3.6

5.0

68.1

6.9

3.6

4.6

65.2

6.5

4.2

5.6

67.6

0.0

2.2

0.0

19.1

0.0

2.2

0.0

16.5

0.0

3.4

0.0

21.4

2/ Mainly taxes on the international financial and business sector.

3/ Including commercial banks; excluding gold revaluation.

	2003	2004	2005	2006	2007	2008 Est.	2009 Proj.	2010 Proj.	2011 Proj.
Total revenue 1/	24.8	24.2	27.6	24.1	23.7	23.9	23.9	23.9	23.9
Tax revenue	21.0	21.6	21.4	20.8	21.4	21.7	21.7	21.7	21.7
Taxes on income and profits	10.2	10.4	10.2	9.5	9.4	9.4	9.4	9.4	9.4
Taxes on property	0.6	0.6	0.6	0.8	1.2	1.2	1.2	1.2	1.2
Taxes on goods and services	7.9	8.2	8.2	8.1	8.1	8.3	8.3	8.3	8.3
Of which : sales and turnover tax	4.8	5.1	5.3	5.3	5.4	5.7	5.7	5.7	5.7
Taxes on international transactions	2.2	2.3	2.2	2.3	2.5	2.7	2.7	2.7	2.7
Other taxes	0.1	0.1	0.1	0.1	0.1	0.1	0.1	0.1	0.1
Nontax revenue	2.4	1.9	2.6	1.8	1.9	1.9	1.9	1.9	1.9
Capital revenue	0.2	0.0	0.0	0.0	0.0	0.0	0.0	0.0	0.0
Grants 2/	1.2	0.6	3.6	1.5	0.5	0.3	0.3	0.3	0.3
Total expenditure	29.3	30.3	30.2	27.2	26.3	27.6	24.4	24.3	24.0
Current expenditure	28.0	29.1	29.9	26.5	26.0	25.8	23.4	23.3	23.0
Wages and salaries 3/	9.9	10.0	11.6	9.1	8.9	9.2	9.4	9.4	9.4
Goods and services 4/	6.8	7.8	7.4	6.8	6.5	6.7	7.1	7.1	7.1
Subsidies to enterprises	1.5	0.8	0.7	0.7	0.7	0.7	0.7	0.7	0.7
Transfers 2/	4.9	6.0	5.3	5.4	5.0	4.6	5.2	5.2	5.0
Interest payments 5/	4.6	4.6	4.9	4.6	4.9	4.7	0.9	0.9	0.9
Capital expenditure	1.6	1.2	0.4	0.6	0.3	1.8	1.0	1.0	1.0
Balance	-4.5	-6.1	-2.6	-3.1	-2.6	-3.7	-0.5	-0.3	-0.1
Memorandum items:									
Primary balance	0.2	-1.5	2.2	1.5	2.3	1.0	2.4	2.4	2.6
Balance on the current account	-3.4	-5.0	-2.3	-2.4	-2.3	-1.9	0.2	0.3	0.6
Current primary balance	1.7	-0.3	2.6	2.2	2.7	2.8	3.4	3.4	3.6
Health care fund 6/				0.1	0.1	-0.1	-0.2	-0.3	-0.4
General old age pension (AOV) deficits 7/				0.2	0.2	0.5	0.3	0.0	-0.2
Total government debt 5/	79.8	81.2	78.4	79.7	80.6	76.8	21.4	19.1	16.5

Table 6. Netherlands Antilles: Operations of the General Government, 2003–11 (In percent of GDP)

Sources: Data provided by the authorities; and IMF staff projections.

1/ Assumes constant elasticity with respect to GDP over the projection period and no change in tax policy. Future changes in tax policy would be revenue neutral but would change the composition of revenue.

2/ Net of ERNA transfers between different levels of government.

3/ 2008 estimate includes wage increases, payment of backlogs to police, and no build-up of arreas in pension premium payments. 2009–11 projections assume increase in APNA pension premiums and lower civil service wage bill.

4/ 2008 estimate includes expenses related to the constitutional changes. 2009–11 includes transfers for healthcare services.

5/ Assumes debt relief in 2009 of about 80 percent of total debt at end-2005 (specific details still under negotiation). Also assumes that the full amount of debt relief will be immediately available to the budget, but that the actual debt relief will be disbursed by the Dutch (if the preconditions relating to the fiscal framework are met) in accordance with the maturity schedule of the government bonds.

6/ Projected operational deficits at the health care fund related to increasing cost of health care may affect the fiscal balance.

7/ Projected operational deficits at the AOV funds related to aging population may affect the fiscal balance.

INTERNATIONAL MONETARY FUND

KINGDOM OF THE NETHERLANDS—NETHERLANDS ANTILLES

Staff Report for the 2008 Article IV Consultation—Informational Annex

Prepared by the European Department

August 18, 2008

Contents

Page

I.	Fund Relations	2
	Statistical Issues	

ANNEX I. KINGDOM OF THE NETHERLANDS—NETHERLANDS ANTILLES: FUND RELATIONS (As of August 18, 2008)

2008 Article IV consultation mission: A team comprising Ms. Banerji (head), Mr. Daal, and Mr. Moore (all EUR), joined by Mr. Schilperoort (the Executive Director's office), visited the Netherlands Antilles during June 19–30, 2008. The team met with the Ministry of Finance, Ministry of Economic and Labor Affairs, Central Bank (BNA), labor unions, and private sector participants (banks and businesses).

Fund Relations: The Netherlands Antilles does not have a separate quota or other financial relations with the Fund. The Kingdom of the Netherlands' acceptance of Article VIII, Sections 2, 3, and 4 also applies to the Netherlands Antilles.

Implementation of Fund Policy Recommendations

- **Fiscal policy:** The authorities continued fiscal consolidation through 2007, based on cuts in primary spending. A fiscal framework, including rules designed to ensure fiscal sustainability after the dissolution of the federation, has been agreed in the context of the dissolution agreement. Implementation is scheduled to begin in 2009. Plans to rationalize and control healthcare costs as well as pension reform plans have been drawn up and some reforms have been implemented.
- **Monetary policy:** The long-standing peg to the U.S. dollar has been maintained and the role of indirect monetary policy instruments has been strengthened. Curaçao and St. Maarten will remain in a monetary union under the new constitutional arrangements.
- **Financial sector reform:** Financial sector supervision will remain centralized in a single central bank after the breakup of the federation. The authorities have continued efforts to strengthen financial sector supervision and the AML/CFT framework. A draft law to harmonize supervision and allow the central bank to impose fines—as envisaged at the previous Article IV consultation—is now pending in parliament. The BNA plans to conduct its own stress tests on bank balance sheets in the future to improve risk assessment. Most key recommendations from the 2004 Assessment of the Supervision and Regulation of the Financial Sector were implemented around the time of the previous consultation. Regarding remaining recommendations, specific legislation to criminalize financing of terrorism and increase penalties for money laundering was adopted in mid-2008.

- Structural reforms: A range of productivity-enhancing structural reforms are pending, in line with the need to maintain competitiveness in the context of the peg to the U.S. dollar. Key steps to improve corporate governance and the finances of public enterprises are scheduled for implementation in fall 2008, including rules on the appointment process for company directors, norms on public enterprise dividend policies, and the establishment of an independent regulatory board for utilities. The authorities have engaged social partners in a dialogue on the need for greater labor market flexibility. The Labor Force Development Commission of Curaçao reflecting tripartite participation from government, employers, and unions—is finalizing a comprehensive protocol for improving labor force flexibility and skills, and increasing employment. The draft protocol draws on OECD recommendations.
- **Statistics:** A business cycle survey has been introduced and short-term indicators developed to better forecast GDP. Long-standing plans to improve dissemination are now underway.

ANNEX II. KINGDOM OF THE NETHERLANDS—NETHERLANDS ANTILLES: STATISTICAL ISSUES

General

Data provision has some shortcomings, but is broadly adequate fro surveillance. However, most data are published with considerable lags and are often subject to large measurement errors and revisions. The central bank (BNA) continues to provide comprehensive reviews of the economy in its Annual Reports and Quarterly Bulletins, and through data disseminated on its website. In December 2000, both the Central Bureau of Statistics (CBS) and the BNA adopted data release calendars and signed a detailed protocol of cooperation on statistics.

Real Sector Statistics

National accounts are compiled from the production and expenditure sides in current prices only; no deflators or official estimates of real GDP are available. No national accounts data are reported to the Statistics Department for publication in the *International Financial Statistics (IFS)*. The CBS has been publishing estimates of real GDP growth on the basis of selected indicators of **production and trade**. Private sector **employment** figures are based on annual labor market surveys and are subject to large revisions, while for government employment, several inconsistent series are available. The national **consumer price index** is generally adequate and published with a lag of two months by the CBS, while the separate consumer price indices for each of the three main islands are published by the BNA on its website with a slightly longer lag. A consistent time series on **minimum wages** is available in a timely manner.

Government Finance Statistics

Data on the cash budget execution of the central government and the island government of Curaçao are publicly available, with a lag of about six weeks. Coverage still needs to be extended to the other islands and several autonomous public institutions. Data on unpaid expenditure commitments are spotty for island governments. No public finance data is reported to STA for publication in the *IFS* or *Government Finance Statistics Yearbook*.

Monetary and Financial Statisticas

Summary indicators of monetary and financial statistics are published on the BNA's website with a delay of two to three months; monetary and financial data are provided to the Fund and published in the *IFS*. However, these data in the format of the Standardized Report Forms (SRF) have not been reported and are not published in the *IFS Supplement*.

External Sector Statistics

Balance of payments statistics are reported on a transactions basis in accordance with the fifth edition of the Balance of Payments Manual, but some problems remain. In any case, the small size and undiversified nature of the economy impart considerable volatility to individual items, making it difficult to interpret trends. In addition, the diversified and everchanging structure of the offshore sector makes an appropriate classification of capital account inflows and outflows problematic.

Netherlands Antilles: Table of Common Indicators Required for Surveillance (As of July 25, 2008)

	Date of Latest Observation	Date Received	Frequency of Data	Frequency of Reporting	Frequency of Publication
Exchange rates	7/25/2008	7/25/2008	Daily and Monthly	Daily and Monthly	Daily and Monthly
International reserve assets and reserve liabilities of the monetary authorities ¹	7/15/2008	7/24/2008	Weekly	Weekly	Weekly
Reserve/base money	May 2008	7/17/2008	Monthly	Monthly	Monthly
Broad money	May 2008	7/17/2008	Monthly	Monthly	Monthly
Central bank balance sheet	Jun 2008	7/22/2008	Monthly	Monthly	Monthly
Consolidated balance sheet of the banking system	May 2008	7/17/2008	Monthly	Monthly	Monthly
Interest rates ²	May 2008	7/17/2008	Monthly	Monthly	Monthly
Consumer price index	Feb 2008	Mar 2008	Monthly	Monthly	Monthly
Revenue, expenditure, balance and composition of financing ³ —general government ⁴	Q1 2008	7/18/2008	Quarterly	Quarterly	Quarterly
Revenue, expenditure, balance and composition of financing ³ —central government	Apr 2008	Jul 2008	Monthly	Monthly	Monthly
Stocks of central government and central government-guaranteed debt	Apr 2008	Jul 2008	Monthly	Monthly	Monthly
External current account balance	Q4 2007	5/7/2008	Quarterly	Quarterly	Irregular
Exports and imports of goods and services	Q4 2007	5/7/2008	Quarterly	Quarterly	Irregular
GDP/GNP	2007	6/17/2008	Annual	Annual	Annual
Gross external debt ⁵					
International investment position ⁶					

¹ Includes reserve assets pledged or otherwise encumbered as well as net derivative positions.

² Both market-based and officially-determined, including discount rates, money market rates, rates on treasury bills, notes,

and bonds.

³ Foreign, domestic bank, and domestic nonbank financing.

⁴ The general government consists of the central government (budgetary funds, extra budgetary funds, and social security funds) and state and local governments.

⁵ Including currency and maturity composition.

⁶ Includes external gross financial asset and liability positions vis-à-vis nonresidents.



INTERNATIONAL MONETARY FUND Public Information Notice

EXTERNAL RELATIONS DEPARTMENT

Public Information Notice (PIN) No. 08/119 FOR IMMEDIATE RELEASE September 18, 2008 International Monetary Fund 700 19th Street, NW Washington, D. C. 20431 USA

IMF Executive Board Concludes 2008 Article IV Consultation with the Kingdom of the Netherlands—Netherlands Antilles

On September 15, 2008 the Executive Board of the International Monetary Fund (IMF) concluded the Article IV consultation with the Kingdom of the Netherlands—Netherlands Antilles.¹

Background

A long period of stagnation has ended in the Netherlands Antilles as investor confidence has been boosted by the prospect of large-scale debt relief and fiscal responsibility under the December 2005 constitutional agreement. Economic growth accelerated sharply in 2007 to 3.8 percent, driven by investments in infrastructure, the housing and tourism sectors, and increased private consumption. Preliminary indications are that the growth momentum is continuing in 2008. Inflation, which broadly tracks U.S. inflation due to the exchange rate anchor, and has been historically low, is set to jump sharply due to the elimination of implicit oil subsidies in place since 2006.

The current account deficit widened markedly in 2007 to 16 percent of GDP, in line with the surge in FDI flows related to large hotel projects. While exports moderated temporarily, tourism was a bright spot due to improvements in competitiveness as a result of infrastructure investments, the euro appreciation, and cost controls from immigration. Imports surged in tandem with high oil prices and domestic demand, as could be expected given high import

¹ Under Article IV of the IMF's Articles of Agreement, the IMF holds bilateral discussions with members, usually every year. A staff team visits the country, collects economic and financial information, and discusses with officials the country's economic developments and policies. On return to headquarters, the staff prepares a report, which forms the basis for discussion by the Executive Board. At the conclusion of the discussion, the Managing Director, as Chairman of the Board, summarizes the views of Executive Directors, and this summary is transmitted to the country's authorities.

elasticities, typical for small open economies with limited domestic agricultural and manufacturing production. The large current account deficit was more than financed by Foreign Direct Investment (FDI), increased Dutch aid, and private sector trade credits. As a result, reserve coverage improved, fully covering short-term liabilities.

The government retrenched its finances, mainly through controls on spending. Notwithstanding income tax cuts, revenues have held steady due to improvements in collections. Spending cuts focused on curtailing current primary expenditure through reductions in the civil service and spending on goods and services, and low wage increases. However, total spending has remained high because of interest payments. Public debt remains close to 80 percent of GDP ahead of debt relief. All in all, the current budget balance has been held at 2¹/₃ percent of GDP during 2005–07, and is expected to decline further in 2008.

The financial sector seems broadly healthy and compares favorably with the region, with financial soundness indicators showing adequate capitalization, profitability and low nonperforming loans. Banking sector assets remain concentrated in the top two banks, reflecting limited competition on the funding side due to capital controls on institutional investors (pension funds and insurance companies), and market segmentation. However, increasing competition from smaller banks has compressed lending spreads modestly. Supervision and Anti-Money Laundering/Combating the Financing of Terrorism (AML/CFT) efforts have been strengthened.

Looking forward, constitutional changes—now foreseen for January 2010—present both opportunities and challenges. Implementation of the dissolution agreement has started, with a balanced budget rule and fiscal supervision already in place in Bonaire, St. Eustasius, and Saba, and about to begin in St. Maarten and Curaçao starting 2009. A big push is underway to implement necessary policy changes and reforms. The broad range of reforms proposed in the draft tripartite protocol agreed between labor, government and business representatives to improve productivity, and the social economic initiative, indicate strong support for seizing this "once-in-a-lifetime opportunity" to undertake necessary reforms.

Executive Board Assessment

Executive Directors welcomed the resurgence of economic growth in the Netherlands Antilles. They commended the authorities for their efforts to implement key reforms ahead of the legal and political dissolution of the Netherlands Antilles, now planned for January 2010. They encouraged the authorities to take the opportunity provided by the large debt relief from the Netherlands government under the dissolution agreement to set the budget and the economy on a more sustainable footing. Progress will now need to be made to resolve outstanding issues, particularly regarding the timing and modalities of debt relief, and post-dissolution institutions. Balanced economic growth can be expected to continue over the medium term, provided that investor confidence—instigated by fiscal discipline and debt relief—is maintained.

Directors considered that the exchange rate peg of the Netherlands Antilles guilder to the U.S. dollar has served the economy well, and remains appropriate. They welcomed the recent

indications of a strengthening of competitiveness. They took note of the staff's assessment that the exchange rate of the currency is broadly in line with fundamentals, and that the size of the current account deficit expected over the medium term appears to be manageable.

Directors welcomed the measures envisaged to underpin the balanced budget rule, and the plans to achieve balanced current budgets from 2009 onwards. They supported plans to sustain revenues by broadening the tax base and rebalancing the tax burden. Recent steps to control healthcare costs and reform the pension system should help alleviate the strains on public finances. Directors emphasized that fiscal policy will need to take into account the costs of targeted income subsidies to mitigate the impact on the poorest households of increased prices and higher levels of indirect taxes. Additional expenditure savings will be needed, including through entitlement reforms, civil service rationalization, wage restraint, and further pension reform, to achieve budget balance while meeting key social spending needs.

Directors noted the critical importance of managing the impact of debt relief on financial sector balance sheets. They welcomed the central bank's planned policy response, namely, to seek agreement with the Netherlands government on a gradual schedule of debt relief to avoid excess liquidity; to tighten monetary policy; and to ease gradually capital controls on institutional investors.

Directors considered the financial sector to be broadly healthy, but called for vigilance in the likely more challenging and competitive environment that lies ahead. As the opportunity to invest in risk-free government securities declines and lending margins narrow, financial institutions may be impelled toward greater risk-taking in order to preserve profitability. Thus, the central bank will need to monitor bank lending standards closely.

Directors observed that, given the limited macroeconomic policy tools available, structural reforms—including supportive tax and labor market policies—will be key to preserving investor confidence and external competitiveness. The broad spectrum of reforms envisaged in the draft tripartite protocol between the government, employers, and the labor unions should help in this regard. Directors recommended that the reforms be implemented as a package, to facilitate their acceptance by all the concerned parties.

Public Information Notices (PINs) form part of the IMF's efforts to promote transparency of the IMF's views and analysis of economic developments and policies. With the consent of the country (or countries) concerned, PINs are issued after Executive Board discussions of Article IV consultations with member countries, of its surveillance of developments at the regional level, of post-program monitoring, and of ex post assessments of member countries with longer-term program engagements. PINs are also issued after Executive Board discussions of general policy matters, unless otherwise decided by the Executive Board in a particular case.

	2003	2004	2005	2006	2007	2008	2009
					Prel.	Proj.	
	(Change in percent unless otherwise indicated)						
Domestic economy	,	0				,	
Real GDP	1.7	1.2	1.3	2.4	3.8	3.2	2.9
Unemployment rate (in percent of labor force) 1/	15.3	15.1	16.2	13.2	11.1	10.9	10.7
Consumer Prices (period average)	1.6	1.6	3.7	2.8	2.8	5.0	2.0
Money, credit, and interest rates							
Broad money	8.4	10.2	9.4	10.0	12.1	13.4	8.8
Domestic credit	5.4	11.4	10.6	13.6	11.5	10.4	9.5
Interest rate on 12 month deposit (in percent)	3.5	3.0	2.8	2.8			
Government bond yield (in percent)	6.7	7.1	6.5	6.8			
Exchange rates							
Exchange rate regime	Fixed exchange rate (1.79 NA f. per U.S. dollar)						
Real effective exchange 2/	-3.1	-4.0	-0.8	-1.3	-3.9		
	(In percent of GDP, unless otherwise indicated)						
Public finance							
General government balance	-4.5	-6.1	-2.6	-3.1	-2.6	-3.7	1.3
Public debt	79.8	81.2	78.4	79.7	80.6	76.8	21.4
Balance of payments							
Current account balance	0.1	-2.8	-3.2	-7.6	-16.1	-11.4	-9.7
Trade balance (goods and nonfactor services)	-34.4	-38.6	-41.0	-44.0	-50.8	-48.8	-48.1
Official reserves (in millions of U.S. dollars) 1/	505.3	567.2	624.5	699.4	905.4	969.6	967.7
Official reserves (in months of merchandise imports) 1/3/	2.5	2.5	2.5	2.5	3.1	3.1	3.0

Netherlands Antilles: Selected Economic Indicators, 2003-09

Sources: Data provided by the authorities; and IMF staff estimates. 1/ Net international reserves of the central bank, end of period. 2/ An increase represents an appreciation. 3/ Refers to next year's imports of goods and nonfactor services.

Statement by Age Bakker, Executive Director for the Kingdom of the Netherlands—Netherlands Antilles September 15, 2008

On behalf of the authorities, I would like to thank staff for their excellent work. The authorities broadly agree with their recommendations and are working on an appropriate follow-up.

Background

The Netherlands Antilles are five islands in the Caribbean with a relatively high standard of living, which is an important achievement given the challenges small open island economies typically face. While short-term risks to economic growth arise from the global slowdown and an increasing inflation, upcoming changes in the fiscal position and framework, and implementation of ambitious structural reform plans would give reason for an optimistic medium-term outlook.

Following the agreement on constitutional reform within the Kingdom, the Netherlands Antilles will cease to exist. In the new setting, currently expected to be in place in 2010, the bigger islands Curaçao and Sint Maarten will both be autonomous countries within the Kingdom, while Bonaire, St. Eustatius, and Saba will become part of the Netherlands. The greater autonomy for the bigger islands implies more responsibility and the need to strengthen institutions, notably in the fiscal domain, while closer integration of the smaller islands with the Netherlands provides them with an anchor for macroeconomic stability in view of institutional capacity constraints.

The current policy agenda of the authorities is dominated by the preparations for the new constitutional status. This agenda includes a comprehensive structural reform plan, debt relief and introduction of a new framework for the public finances, and a revised charter for the central bank. Together these changes will place the islands in a strong position to assume their new status, as illustrated by the recent boost in investor confidence and economic growth.

Economic developments

After several years of disappointing growth performance, the Netherlands Antilles' economy has been expanding at a satisfactory pace since 2006. The main drivers have been increased tourism and investments as a result of the weak dollar and increased confidence associated with the upcoming debt relief and the expected introduction of a rules-based fiscal framework. The high investment rate was largely related to the construction of new hotels, while consumer spending also expanded. All islands contribute to the strong economic performance, with Curaçao's growth most pronounced, backed by strong Dutch and Venezuela demand.

While the outlook for 2008 remains relatively favorable, growth is expected to moderate in a context of a less benign global economic environment and increasing inflation. The latest (post-mission) data show that real GDP increased by 1.7 percent y-o-y in the first quarter of 2008, compared to 2.6 percent in the first quarter of 2007. Inflation increased

to 3.4 percent on an annual basis at the end of the first quarter of 2008, reflecting rising world prices for food and energy, the strong euro, and a decision by the government of Curaçao to increase domestic gasoline and utility prices. The higher world food and energy prices, together with strong domestic demand and imports associated with the expansion of the tourism industry, have resulted in a deterioration of the current account, which was financed by an increase in development aid and external financing of the private sector.

Public finance

As part of the agreement on the new constitutional arrangements, the Netherlands has agreed to take over a large part of the total public debt of the Netherlands Antilles, which will put the new autonomous countries on a sound financial footing. The debt relief is complemented by a rules-based system that will enhance fiscal discipline and transparency: the islands will start working with multi-annual budgeting; the current budget (net of investments) should be in balance or surplus; and interest expenditures shall not exceed 5% of revenues. The budget process will be subject to an independent supervisory authority which will monitor compliance with this set of rules. The debt relief and complementary rules will help to avoid future dependence on the Netherlands and increase the autonomy of local policy makers. In the current situation, annual interest payments eat up almost 25% of tax revenue, hence limiting the room for spending on important policy areas, such as security, education, health care and poverty alleviation.

The benign economic developments resulted in a broad-based increase in tax revenue in 2007. Since expenditures increased at a slower pace, the budget deficit decreased, a trend continuing in the first half of 2008. Nevertheless, public debt has remained at a high level, also reflecting the increase in euro-denominated debt as a consequence of the depreciation of the Antillean guilder (pegged to the U.S. dollar). The authorities are currently working on the 2009 budget, which for the bigger islands will presumably be the first year that debt relief is taking place. According to the draft budget, the government targets a small primary surplus and a balanced overall budget.

Monetary and financial sector policies

The long-standing peg of the guilder to the US dollar has served the Antilles well and it remains the appropriate anchor for the Bank van de Nederlandse Antillen (BNA). The depreciation of the dollar and thereby the guilder vis-à-vis the euro since 2005, together with increasing world food and energy prices and the expansion of domestic demand, has however resulted in an upward path for inflation. On the basis of the most recent data from the islands, it is likely that inflation could reach 6.0%-6.5% by the end of 2008. Given the peg to the dollar, the BNA changed its policy rates in line with the decisions taken by the US Fed, resulting in a lowering of rates starting September last year. To temper the strong credit growth and high domestic spending, the BNA tightened the reserve requirement for commercial banks. Moreover, the BNA started to auction a larger amount of certificates of deposits, thereby successfully mopping-up excess liquidity.

Apart from the challenges arising from global developments, the upcoming debt relief further complicates monetary policy making. Once the Dutch government starts paying back the holders of outstanding debt of the Netherlands Antilles, the domestic economy will have to cope with a substantial increase in liquidity. If not sterilized adequately, this increased liquidity may endanger the stability of the financial system. In line with the staff proposals, the authorities' policy approach to address this problem is three-fold. First, a gradual schedule of debt relief payments is being discussed with the Dutch government, in line with the maturity schedule of outstanding government securities. This will mean that the liquidity inflow is spread over a longer period of time. Second, the investment rule for institutional investors will be eased, allowing them to invest more abroad and, hence, broadening their choice of investment instruments at a comparable risk-return profile. Third, any remaining excess liquidity will be mopped up through some tightening of the traditional monetary policy instruments, i.e., the reserve requirement and CD auctions, if necessary.

The constitutional changes will imply a change in BNA's charter. Monetary responsibility for the three smaller islands will be transferred to De Nederlandsche Bank, while there has been agreement on one central bank for Curaçao and Sint Maarten. A common central bank reflects the importance of economies of scale given the small size of the countries, and will help to maintain BNA's strong reputation in safeguarding financial stability. It implies that the two future countries will form a monetary union with the new fiscal rules functioning as a stability pact. The central bank will also be responsible for financial supervision, allowing monetary policy to make first-hand use of information derived from banking supervision, the payment system and the financial markets.

The Antillean banking system is well-capitalized and the impact of the ongoing international financial market turmoil has so far been limited. The financial sector continued to grow rapidly in 2007, and data for 2008 show a further increase in total assets of the commercial banking sector, accompanied by an improvement of capital adequacy ratios. At the same time, intensified competition on the local market and the decline in international interest rates has put pressure on income growth, with most earnings-related indicators on a downward trajectory. Recently, consolidation has taken place with the fourth largest bank GIRO buying mortgage bank CHB. As indicated by staff, consolidation of smaller banks, together with further regional financial integration, is expected to intensify competition.

Structural reforms

The authorities realize the importance of structural reforms to avoid a fall-back to the years of sluggish growth and prepare the country for future challenges, notably an ageing population. Therefore, they have drafted ambitious structural reform plans. First, the government, employers, and labor unions are discussing a tripartite protocol which would help to increase the flexibility of the labor market while enhancing training opportunities for employees. Furthermore, as part of the agreement on the new arrangements within the Kingdom, comprehensive socio-economic reform plans have been drafted which will help the countries to prepare for their autonomous status. The plans identify different areas of additional investment needs, like infrastructure and education, which will be co-financed by the Netherlands. Finally, as emphasized by staff, reform of entitlements has

started, but is still to be completed. Among the measures considered is an increase in the retirement age to 65 and other actions to contain pension costs, as well as health care reform.

Other

The authorities are currently working hard to implement the necessary policy measures to prepare for the constitutional changes. They have to deal with limited capacity and face difficult economic questions, for example on how to deal best with the impact of debt relief for the public finances, monetary policy and the financial sector. In this difficult environment, they are especially thankful for the continued Fund involvement, which has provided useful direction.