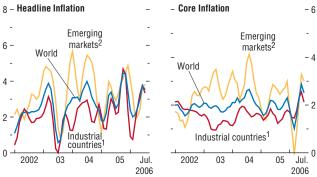
Figure 1.4. Global Inflation

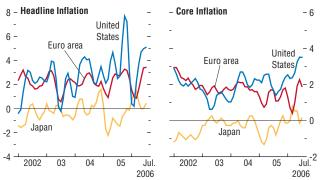
(Annualized percent change of three-month moving average over previous three-month average, unless otherwise noted)

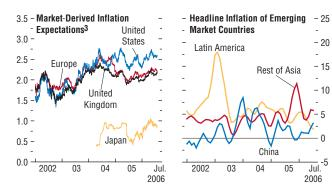
Measures of core inflation and inflation expectations in industrial countries have picked up recently, while the picture in emerging market countries is more mixed.





Industrial Countries





Sources: Haver Analytics; and IMF staff calculations.

¹Australia, Canada, Denmark, euro area, Japan, New Zealand, Norway, Sweden, the United Kingdom, and the United States.

²Brazil, Bulgaria, Chile, China, Estonia, Hong Kong SAR, Hungary, India, Indonesia, Korea, Malaysia, Mexico, Poland, Singapore, South Africa, Taiwan Province of China, and Thailand.

³In percent; nominal minus inflation-indexed yields on 10-year securities.