

Growth and Crisis, Unavoidable Connection?

Roberto Piazza

IMF Working Paper

Middle East and Central Asia Department

Growth and Crisis, Unavoidable Connection?

Prepared by Roberto Piazza¹

Authorized for distribution by Enrique Gelbard

November 2010

Abstract

This Working Paper should not be reported as representing the views of the IMF. The views expressed in this Working Paper are those of the author(s) and do not necessarily represent those of the IMF or IMF policy. Working Papers describe research in progress by the author(s) and are published to elicit comments and to further debate.

In emerging economies periods of rapid growth and large capital inflows can be followed by sudden stops and financial crises. I show that, in the presence of financial markets imperfections, a simple modification of a neoclassical growth model can account for these facts. I study a growth model for a small open economy where decreasing marginal returns to capital appear only after the country has reached a threshold level of development, which is uncertain. Limited enforceability of contracts allows default on international debt. International investors optimally choose to suddenly restrict lending when the appearance of decreasing marginal returns slows down growth. The economy defaults and enters a financial crisis.

Keywords: Growth, sudden stop, default, financial crisis, credit crunch.

JEL Classification Numbers: F32, F34, O41, O47.

Author's E-Mail Address: rpiazza@imf.org

_

¹I would like to thank participants and discussants to seminars at the Federal Reserve Bank of Minneapolis, La Pietra-Mondragone Workshop, Washington University in St. Louis, Bank of Italy, Federal Reserve Board, Federal Reserve New York, Federal Reserve San Francisco, University of Padova, Bank of Canada, North American Econometric Society 2009, EIEF, LUISS and to the Workshop in International Economics at the University of Minnesota. In particular, I have greatly benefited from discussions with Fabrizio Perri, Timothy Kehoe, Cristina Arellano, V.V. Chari, Patrick Kehoe, Victor Rios-Rull, Michele Boldrin, Enrique Mendoza and Martin Schneider. Any remaining errors are the authors' responsibility.

Contents

I.	Introduction	3
II.	Madal	5
11.	Model	
	A. Technology	
	B. Households	
	C. International Investors	10
III.	Equilibrium	11
	1	
IV.	Equilibrium with Endogenous Borrowing Constraints	14
V	Results	14
v .	Results	14
VI.	Debt and Bubbles	19
VII	Discussion and Extensions	20
,	A. Comparison with Other Models of Sudden Stops	
	B. Extension	
VIII	[. Conclusions	22
V 111	. Concrusions	22
References		23
Appendices		25

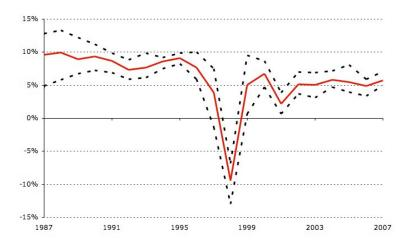


Figure 1. GDP Growth Rate for South Korea, Thailand, Indonesia and Malaysia. Average (solid), maximum and minimum (dashed).

I. Introduction

This paper shows that, in the presence of financial market imperfections, sudden stops and financial crises can simply be the natural outcome of a typical growth process with decreasing marginal returns to capital.

Extensions of the neoclassical growth model to the case of a small open economy (Barro, Mankiw, Sala-I-Martin [1995], Lucas [1990]) show that, as long as the marginal return to capital is higher than the international interest rate, a developing country borrows from the rest of the world to finance investment. As the economy grows, decreasing marginal returns eventually drive to zero the spread between the international interest rate and the return on the country's capital. The GDP reaches a steady state, while positive current accounts ensure that the debt accumulated with the rest of the world is repaid. In reality, financial markets imperfections can seriously impair the borrowing ability of a country, and expose it to financial crises. For instance, the theoretical analysis of Bulow and Rogoff (1989) emphasizes that limited enforceability of debt contracts can have the extreme consequence of completely preventing international lending. On the empirical side, financial openness and capital flows to developing countries are accompanied by sudden stops and financial crises (Calvo [1998]), especially for countries with very high growth rates (Ranciere, Tornell, Westermann [2008]).

A striking example of rapid GDP growth followed by a sudden stop is the case of the Asian crisis in the late '90s, which is among the deepest financial crises of the past 20 years. Figure I depicts the GDP growth rate of four Asian countries in the years 1987-2007. The year of the crisis is clearly marked by a fall in the GDP of about 10% in most of the economies. Capital inflows, that had financed current account deficits and fueled high growth in the first half of the decade, stopped (Figure 2). The post-crisis years see a permanent reduction in the growth rate, from an yearly 8% to about 5%, and a collapse in the investment rate (Figure 3). These patterns are confirmed in wider samples of countries that have experienced financial crises (Lee and Rhee[2000] and Ranciere, Tornell, Westermann [2008]).

Sudden stops are a recurrent features of emerging countries. Much of the existing literature rationalizes sudden stops as consequences of business cycle shocks (Mendoza [2001]), herding (Cole



Figure 2. Capital account in percentage of GDP for South Korea, Thailand, Indonesia and Malaysia. Average (solid), maximum and minimum (dashed).

and Kehoe [2000]) and exogenous shocks to trend productivity growth (Aguiar and Gopinath [2007]). The goal of this paper is to provide an alternative and complementary framework, which emphasizes how financial crises can be the natural outcome of a process of long run growth with decreasing marginal returns, provided that two conditions are met. The first condition is that there is uncertainty on the country's production technology, which creates uncertainty on the timing with which decreasing marginal returns appear. The second is that international financial markets are imperfect due to limited enforceability of debt contracts.

In particular, I construct an analytically tractable model of growth, where the growth path of a country is divided into two successive stages: in the first, marginal returns to capital are constant, while in the second they decrease over time. Decreasing marginal returns appear when the economy reaches an uncertain threshold level of development, called "turning point". Households that live in the country have access to international financial markets and at any time have the option to default on their debt obligations. The punishment for default is stochastic autarky during which households suffer output costs. Because of the default possibility, international investors impose borrowing constraints to the economy. These constraints are endogenously obtained in equilibrium, and represent the highest amount of debt that, at any given state, the household can commit to repay. Endogenous borrowing constraints have been introduced in the literature in various contexts (Kehoe and Levine [1993], Alvarez and Jermann [2000], Chatterjee, Corbae, Rios-Rull [2007]). Here I provide a novel and analytically simple treatment of endogenous borrowing constraints extending standard growth models such as Barro, Mankiw, Sala-I-Martin (1995). Under appropriate parametrizations, I prove that the borrowing constraint during the first stage is large and binding. The country experiences strong capital inflows, which fuel high growth and high investment rates (credit and growth boom). However, when the turning point is reached, international lenders restrict the supply of credit generating a sudden stop, which then triggers a financial crisis (bust). After the crisis, borrowing constraints are permanently tighter, and this permanently reduces growth and investment rates, while improving the current account.

From a policy point of view, the paper investigates whether the imposition of controls on capital inflows is beneficial. I show that, for an interesting set of parameters where a simple proof is possible, capital controls avoid the boom-bust cycle, but reduce welfare.

Finally, the equilibrium growth rate of the economy in the first stage can be large enough to exceed



Figure 3. Investment in percentage of GDP for South Korea, Thailand, Indonesia and Malaysia. Average (solid), maximum and minimum (dashed).

the interest rate paid on the international debt. The evolution of the country's debt then follows bubble-like dynamics and non-autarkic equilibria are possible even when, as in Bulow and Rogoff (1989), output costs for defaulters are absent.

The remaining of the paper is organized as follows. Section II introduces the technologies, the problem of the household and of the international investors. Section III defines an equilibrium. Section IV defines and characterizes an equilibrium with endogenous borrowing contraints. Section V summarizes the main results of the paper. Section VI shows the connection between bubbles, growth and debt sustainability. Section VII discusses some model's extensions. Section VIII concludes.

II. THE MODEL

A. Technology

In this section I introduce the properties of the production technology and I intuitively explain how it generates a growth process that can be divided into two stages. In the first, the economy grows along a balanced path with constant marginal returns to capital. This stage ends, and the second begins, when the economy reaches a threshold level of development called *turning point*. During the second stage, the economy keeps growing but the marginal return on capital progressively falls over time. The threshold turning point is given by the realization of a random variable.

Time is continuous and the instantaneous production of output Y_t takes place according to a constant return to scale technology

$$Y_t = K_t^{\alpha} H_t^{1-\alpha} \tag{1}$$

Aggregate capital K is accumulated at the household level in the usual linear fashion $\dot{K}_t = X_t - \delta K_t$, where X_t is aggregate investment and $\delta > 0$ is the depreciation rate. The input H, instead, cannot be accumulated and is supplied to the production sector at a price $w(H; \bar{H})$,

$$w(H; \bar{H}) = \begin{cases} \underline{w} & H \leq \bar{H} \\ \underline{w} + \gamma \left[\left(\frac{H}{\bar{H}} \right)^{1+\gamma} - 1 \right] & H > \bar{H} \end{cases}$$
 (2)

for strictly positive constants γ , \underline{w} and \bar{H} . The supply of H is perfectly elastic up to the level \bar{H} , the turning point. The assumption of infinite elasticity is applied, for instance, by Lewis (1954) to model the industrial revolution: a large pool of farmers live in the countryside where they gain a subsistence wage \underline{w} , which is also the reservation value at which they are willing to move to the cities and supply labor to the industrial sector. Differently from Lewis (1954), however, I assume that the pool of these "subsistence farmers" is of a finite size \bar{H} . Consequently, once \bar{H} has been reached, the wage rate must rise if more workers are to be attracted to the industrial sector. This example is part of a more general phenomenon that takes place when economic growth is driven by increased utilization of production inputs, such as labor, human capital (Chari and Hopenhayn [1991]), land and other natural resources, that are initially not fully employed. As growth unfolds, more of these idle inputs progressively enter the production process without generating any factor price increase. At a certain point, the pool of idle inputs is exhausted and further expansions in their utilization requires increases in their price. The turning point can also be thought of as a moment where the economy hits a technological barrier (as in Parente and Prescott [1994]).

There is a fundamental form of uncertainty in the economy, which surrounds the value of \bar{H} . More specifically, at time zero agents know that \bar{H} is drawn from a Pareto distribution with cumulative density function given by,

$$\operatorname{Prob}(\bar{H} \le H) = 1 - \left(\frac{H_0}{H}\right)^{\eta} \tag{3}$$

where $\eta > 0^2$ and $H_0 > 0$ is the aggregate amount of factor H used for production at time zero. Uncertainty on \bar{H} implies that the moment at which H_t reaches the turning point \bar{H} is also unknown.

Assumptions (1) and (2) deliver the classical idea (Marshall [1898]) that, without an offsetting technical progress, economic growth is eventually accompanied by a fall in the marginal return to capital. To make this point, recall that when markets are competitive the marginal return to the factor H must equal its price w_t ,

$$w_t = (1 - \alpha) \left(\frac{K_t}{H_t}\right)^{\alpha}$$

The marginal return to capital r_t^k is then,

$$r^{k}(w_{t}) = \alpha \left(\frac{K}{H}\right)^{\alpha - 1} = \alpha A \left[\frac{(1 - \alpha)A}{w_{t}}\right]^{\frac{1 - \alpha}{\alpha}} \tag{4}$$

During the first stage of growth, where $w_t = \underline{w}$, the marginal return to capital is constant and then $G_{H,t} \equiv \frac{\dot{H}_t}{H_t} = \frac{\dot{K}_t}{K_t} \equiv G_{K,t}$. Since \bar{H} is stochastic, the time \tilde{t} at which H_t to reaches the turning point is also uncertain and is given implicitly by

$$\bar{H} = H_0 e^{\int_0^{\tilde{t}} G_{H,t} dt} \tag{5}$$

Now suppose that at some time t the turning point has not been reached $(H_t < \bar{H})$. Conditional on this knowledge, the probability that the turning point is reached within time $t + \epsilon$ is obtained from

²For $\eta \in (0,1)$, the Pareto distribution has no finite first and second moment. This is of no consequence in the model. Low values for η give a distribution with a fat tail, which create beliefs that place a lot of mass on large realizations of \bar{H} .

Bayes' rule as

$$\begin{split} \operatorname{Prob}\{\bar{H} \leq H_t e^{\int_t^{t+\epsilon} G_{H,\tau} d\tau} | H_t < \bar{H}\} &= \frac{\operatorname{Prob}\{H_t < \bar{H} < H_t e^{\int_t^{t+\epsilon} G_{H,\tau} d\tau}\}}{\operatorname{Prob}\{H_t < \bar{H}\}} \\ &= 1 - e^{-\eta \int_0^{t+\epsilon} G_{H,\tau} d\tau} = \eta G_{H,t} \epsilon + o(\epsilon) \end{split}$$

As ϵ goes to zero we see how assumption (3) implies that the timing of the turning point is exponentially distributed with arrival rate π_t proportional to $G_{H,t}$, that is

$$\pi_t = \eta G_{H,t} \tag{6}$$

In the paper we will be dealing with the situation where the economy follows a balanced growth path before the turning point, with all aggregate variables growing at a common rate G^* . Equation (6) would then guarantee that the arrival rate of the turning point is constant $\pi = \eta G^*$. I make the following convenient assumptions on the marginal return to capital in the first stage of growth,

$$0 < r^k(\underline{w}) - \delta - \rho < \rho + \theta \tag{7}$$

for some parameters $\rho > 0$ and $\theta \ge 0$ defined in the next section. The lower bound on $r^k(\underline{w}) - \delta - \rho$ guarantees that the economy has a positive growth process. The upper limit, instead, is chosen for analytical tractability since it sets a convenient bound to the growth rate of the economy.

B. Households

There is a unit measure of infinitely lived households, who derive instantaneous utility $u(c_t) = \ln c_t$ from consumptions c_t . Households carry on production at the individual level according to the constant returns to scale technology (1), using their individual capital stock k_t and buying inputs h_t . Moreover, they invest x_t and make additions d_t to their outstanding stock of debt b_t , financed by international investors (discussed in the next section). Households decide, at any point in time, whether or not to default on their debt. The choice of defaulting entails the double punishment of exclusion from borrowing opportunities and a cost which reduce the household's output by a fraction ξ_t . The presence of output costs as part of the default punishment (as in Arellano [2008]) have been justified by Mendoza and Yue (2008). The default punishment ends stochastically in an i.i.d. fashion across defaulting households. The individual stock of outstanding debt b_t of a houshold in the non default state is constrained by $b_t \leq m_t k_t$, where m_t is a leverage limit exogenous to the household's choice.

To introduce the household's dynamic optimization problem, we need first to define an appropriate state space, given by an individual state s_t and an aggregate state S_t .

To keep the exposition at a tractable level, I employ a parsimonious version of the aggregate state, given simply by the price w_t , i.e. $S_t = w_t$. A vector $\mathbf{P}(S) = (\pi(S), G_S(S))$ of aggregate policies determines the Markov process for the aggregate state, in the following way. The state S_t is constant

 $(S_t = \underline{w})$ from time zero to the turning point time \tilde{t} . The turning point time \tilde{t} is exponentially with state dependent arrival rate $\pi(S_t)$,

$$\pi(S_t) = \begin{cases} \pi & S_t = \underline{w} \\ 0 & S_t > \underline{w} \end{cases}$$
 (8)

With a slight abuse of notation, we indicate with a constant³ $\pi > 0$ the arrival rate of the turning points, while $\pi(S) = 0$ indicates that at states $S > \underline{w}$ the turning point has already occurred. After the turning point, the state S_t grows at a certain rate $G_S(S_t)$. To guarantee that in equilibrium $G_S(S_t) > 0$, so that the economy goes through the turning point only once, it will be enough to assume that, at every $\xi(S)$, the output cost function $\xi(S)$ satisfies⁴

$$[1 - \xi(S)]r^k(S) - \delta - \rho \ge 0 \tag{9}$$

where $r^k(S)$ is the marginal product of capital defined in (4). Moreover, for simplicity, I require that the fraction of output lost in autarky does not increase over time, i.e. $\xi'(S) \leq 0$.

Borrowing constraints m(S) depend on the aggregate state. I progressively refine the set of functions m(S) that we are interested in considering. In this section, I only require that m(S) has at most a finite number of discontinuities. In Section C I show that international investors' rationality places further restrictions on m(S); borrowing constraints satisfying those conditions are called sustainable. The final refinement, presented in Section IV, leads us to the definition of endogenous borrowing constraints. Discontinuities on the borrowing constraint function are an important element in our analysis. In particular, define the function $m_+(S)$ as the limit from the right of m(S),

$$m_{+}(S) \equiv \lim_{\epsilon \downarrow 0} m(S + \epsilon) \tag{10}$$

I will say that there is a *credit crunch* at state S if $m_+(S) < m(S)$, meaning that the borrowing constraint is suddenly tightened. A case of particular interest is when $m_+(\underline{w}) < m(\underline{w})$, so that there is a sudden stop at the turning point.

The household's individual state is summarized by the vector $s_t = (k_t, b_t, j_t)$, where $j_t \in \{D, ND\}$ is an indicator specifying, respectively, whether the household has reached time t is in the default state or not. The household's choice to instantaneously repay or default on the debt is represented by a policy j'(s, S), with $j' \in \{D, ND\}$.

Consider an individual state $s_{ND}=(k,b,ND)$. Let $V^{j'}(s_{ND},S)$ indicate the value to a household initially in the non default state who takes the instantaneous decision to default (j'=D) or not to default (j'=ND). The optimal choice $j'^*(s_{ND},S)$ gives, at any state, the optimal value to the household $V(s_{ND},S)=\max\{V^{ND}(s_{ND},S),V^{D}(s_{ND},S)\}$. If the household is indifferent between j'=D and j'=ND I break the tie assuming $j'^*=ND$. Moreover, if $j'^*(s_{ND},S)=D$ I say that the individual state j switches from ND to D at (s_{ND},S) .

³Combining (6) and (8) we see that focusing on Markov equilibria restricts us to equilibria with a balanced growth rate $G = \frac{\eta}{\pi}$ before the turning point. This choice, while greatly simplifying the exposition, is not very restrictive since, as explained in Section IV, only forces us to choose appropriate initial conditions to set the economy at time zero on its balanced growth path.

⁴As we will see, this is indeed equivalent to requiring that the equilibrium growth rate of aggregate capital is always non negative. The condition will also be interpreted as assuming that output costs, arising from financial autarky, cannot be so high as to reduce the household's net return on capital below the international risk free rate.

At any state state s_D such that $s_D = (k, b, D)$ the autarky punishment forces the household to a choice $j'^*(s_d, S) = D$ and thus $V(s_D, S) = V^D(s_D, S)$. The default state ends stochastically with an arrival rate θ . When this happens j switches from D to ND and the household's previous debt is erased, implying that default is complete⁵. The interest rate r(s, S) paid by the household on her outstanding debt incorporates a default risk and presented in Section C.

While the aggregate state is a continuous process, the individual stocks k and b can have a finite number of discontinuities, called "jumps". The stocks k and b change continuously at (s,S) if and only if their corresponding controls x(s,S) and d(s,S) are finite valued. At such states the Bellman equations for $V^{ND}(s_t,S_t)$ and $V^D(s_t,S_t)$ satisfy⁶

$$[\rho + \pi(S)]V^{ND}(s,S) = \max_{x,d,h} \log c + \pi(S)V_{TP}(s,S) + V_S \dot{S} + V_k \dot{k} + V_b \dot{b}$$
(11)

s.t.
$$c = Ak^{\alpha}h^{1-\alpha} - w(S)h + d - x$$

$$\dot{k} = -\delta k + x$$

$$\dot{b} = r(s,S)b + d$$

$$b \le m(S)k$$

and

$$[\rho + \theta + \pi(S)]V^{D}(s, S) = \max_{x^{D}, h} \log c^{D} + \theta V^{ND}(k, 0, ND, S) + \pi(S)V_{TP}(s, S) + V_{S}^{D}\dot{S} + V_{k}^{D}\dot{k}$$
(12)

s.t.
$$c^D = [1 - \xi(S)][Ak^{\alpha}h^{1-\alpha} - w(S)h] - x^D$$

$$\dot{k} = -\delta k + x^D$$

The function V_{TP} gives the value at the turning point. The turning point brings bad news to the household, since it indicates that from that moment on the price w will rise, and it is then associated with a sudden downwards revision in the household's value. More precisely, V(s,S) is in general discontinuous at $S=\underline{w}$. The correct way to define V_{TP} is then by setting

$$V_{TP}(s, \underline{w}) = \lim_{\epsilon \downarrow 0} V(s, \underline{w} + \epsilon)$$
(13)

When the investment and debt flows $x^*(s,S)$ and $d^*(s,S)$ in (11) have no finite solution, then we say that there is a jump in k and b at (s,S). An intuitive example of how we deal with these jumps is the following. Suppose that at some state (s_{ND},S) we have b < m(S)k. Since the borrowing constraint is not binding, the household might choose to adjust instantaneously her debt to a higher level $b_+ = b + \Delta$ and, correspondingly⁷, finance an increase in her capital stock to $k_+ = k + \Delta$, where

⁵In Section B I present the case of partial default.

⁶In what follows it is understood that $V_k^{j'} = \partial V^{j'}/\partial k$, $V_b^{j'} = \partial V^{j'}/\partial b$ and $V_S^{j'} = \partial V_S^{j'}/\partial S$. If $w_t = \underline{w}$, then the economy is in the first stage of growth and $\frac{\partial V^{j'}}{\partial w}\dot{w} = 0$. Since the debt stock doesn't change in the default state we have $V_b^D\dot{b} = 0$.

⁷Appendix A shows how the model with jumps is formally derived by solving (11) and (12) with an additional constraint

 $\Delta > 0$. Clearly, feasibility requires that the jump Δ must still satisfy the borrowing constraint $b_+ \leq m(S)k_+$ and thus

$$\Delta \le \frac{m(S)k - b}{1 - m(S)} \tag{14}$$

Negative jumps $\Delta < 0$ are also possible, as we shall see in the next section, and represent situations in which the household sells part of her capital to instantaneously repay some of her outstanding debt.

Define $\Delta^*(s,S)$ the optimal jump policy for k and b. At states where $\Delta^*(s,S)=0$ the individual variables k and b move continuously and their evolution is given, respectively, by $x^*(s,S)$ and $d^*(s,S)$ in (11)-(12). The individual policy function is summarized by the vector $\mathbf{p}^*(s,S)$,

$$\mathbf{p}^*(s,S) = (x^*(s,S), d^*(s,S), j'^*(s,S), \Delta^*(s,S), h^*(s,S))$$

C. International Investors

Households borrow from competitive international investors, who are risk neutral and discount time at rate ρ . Investors take as given the evolution of the aggregate state and the household's optimal policies. In particular, investors are aware of the household's default policy $j'^*(s,S)$. In this section I show that, in order for the borrowing constraints m(S) to be meaningfully defined, default can be optimal only at the turning point. Using this result, I also provide simple expressions for the interest rate function r(s,S).

To develop intuition, think now of a discretized version of the model with time intervals $\epsilon > 0$. Assume that the household defaults when, at a certain time $t > \tilde{t}$ after the turning point, the state (s_{ND}, S) is reached. Recall that after the turning point all the uncertainty in the economy is resolved and then the household's default at t would be a deterministic event from the perspective of some time $t - \epsilon$. Any rational investor would avoid lending to the household at time $t - \epsilon$, i.e. the "moment before" default occurs. Hence, borrowing constraints can represent actual levels of debt that investors are willing to supply only if default is never optimal after the turning point,

$$j'^{*}(k, b, ND, w) = ND \qquad \forall b \le m(S)k, S > \underline{w}$$
(15)

Now consider the case where the household defaults at some time $t < \tilde{t}$ before the turning point, when the state (s_{ND}, \underline{w}) is reached. At time $t - \epsilon$ investors know that (s_{ND}, \underline{w}) is to be reached approximately with probability $1 - \pi \epsilon$. A different state (s, S) with $S > \underline{w}$ is instead reached if, with probability $\pi \epsilon$, the turning point is realized in the time span ϵ . As ϵ goes to zero, the probability of reaching the default state (s_{ND}, \underline{w}) goes to one. Once again, default is a deterministic event, and investors would not lend to the household at time $t - \epsilon$. The borrowing constraint $m(\underline{w})$ can represents actual levels of debt that international investors are willing to supply only if

$$j^{\prime *}(k, b, ND, \underline{w}) = ND \qquad \forall b \le m(\underline{w})k \tag{16}$$

 $[\]bar{D}$ on the maximum instantaneous growth of debt, and then taking the limit for $\bar{D} \to \infty$. Moreover, it is shown that if jumps Δ^b in debt and Δ^k in capital are optimal at some state then $\Delta^b = \Delta^k = \Delta$.

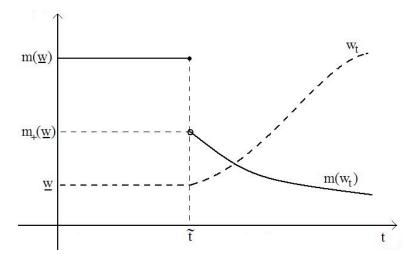


Figure 4. Example of time evolution of borrowing constraints featuring a credit crunch at the turning point \tilde{t} .

Borrowing constraints that satisfy (15) and (16) are called *sustainable*, and satisfy a minimum rationality property of the supply of credit by international investors. We have shown that when borrowing constraints are sustainable, default cannot happen at a time t strictly after $(t > \tilde{t})$ or strictly before $(t < \tilde{t})$ the turning point \tilde{t} . Can default happen exactly at \tilde{t} ? The answer is affirmative since, as noted above, at time $\tilde{t} - \epsilon$ investors would assign only a vanishing probability $\pi \epsilon$ to the default event. In particular, consider the credit crunch in Figure 4. If, at the arrival of the turning point, the household's accumulated capital and debt are such that $b \le m_+(\underline{w})k$ then it cannot be optimal to default, since equation (15) gives, in the limit, $j'_+^*(k, b, ND, \underline{w}) = ND$, where

$$j'^*_+(s,\underline{w}) \equiv \lim_{\epsilon \downarrow 0} j'^*_-(s,\underline{w} + \epsilon)$$

But, in Figure 4, $m(\underline{w}) > m_+(\underline{w})$ so it is also possible that the accumulated k and b at the turning point are such that $b > m_+(\underline{w})k$. At the turning point, the household could choose to default $(j'^* = D)$. Alternatively, in order not to default $(j'^* = ND)$ but at the same time to satisfy the new (tighter) borrowing constraint, she would have to instantaneously sell an amount Δ of her capital to repay part of her debt and make it jump down to $b + \Delta \leq m_+(\underline{w})(k + \Delta)$, for some $\Delta < 0$.

It is now easy to provide an explicit form for the interest rate function r(s, S). The zero profit condition for international investors implies that

$$r(s_{ND}, S) = \begin{cases} \rho & S > \underline{w} \\ \rho & S = \underline{w} \text{ and } j_{+}^{\prime *}(s_{ND}, S) = ND \\ \rho + \pi & S = \underline{w} \text{ and } j_{+}^{\prime *}(s_{ND}, S) = D \end{cases}$$

$$(17)$$

A default premium equal to the arrival rate π is charged to debt levels on which default is optimal at the turning point. Lending policies are given by the vector $\mathbf{l}(s,S) = (m(S),r(s,S))$.

III. EQUILIBRIUM

Any policy $\pi(\underline{w})$ is associated with an unique constant growth rate $G(\underline{w})$ in (6), implying that any equilibrium must be characterized by a balanced growth path in the first stage of growth. Given an

initial condition H_0 and a balance growth G, then (5) uniquely pins down the timing $\tilde{t}^{\bar{H}}$ of the turning point for a given realization of \bar{H} . After $\tilde{t}^{\bar{H}}$ the evolution of the aggregate state is uniquely determined by the policy $G_S(S)>0$. In conclusion, we can associate to any \bar{H} a unique deterministic path $\{S_t^{\bar{H}}\}_0^\infty$ for the aggregate state. Aggregate and individual policies must be consistent in equilibrium. In particular, given initial condition $s_0(i)=(k_0(i),b_0(i),ND)$ for each household $i\in[0,1]$, the individual optimal policies $\mathbf{p}(s,S)$ determine a unique equilibrium process for every individual state $\left\{s_t^{\bar{H}*}(i)\right\}_0^\infty$ for all i. Aggregating across households, the individual policy function $h^*(s,S)$ determines a deterministic path $\{H_t^{\bar{H}*}\}_0^\infty$ for the aggregate factor H as follows

$$H_t^{\bar{H}*} = \int_{[0,1]} h^* \left(s_t^{\bar{H}*}(i), S_t^{\bar{H}} \right) di$$
 (18)

Definition 1. An equilibrium is given by an aggregate policy vector $\mathbf{P}(S)$, a lending policy vector $\mathbf{l}(s,S)$, an individual policy vector $\mathbf{p}(s,S)$ and individual initial conditions $\{s_0(i)\}_{i\in[0,1]}$ such that

- i) Given P(S) and I(s, S), the policies p(s, S) solve the household's problem.
- ii) Given P(S) and p(s, S), the borrowing constraints in l(s, S) are sustainable and the interest rate schedule satisfies (17).
- iii) Given initial conditions, aggregate and individual policies are consistent, i.e.

$$S_t^{\bar{H}} = w\left(H_t^{\bar{H}*}; \bar{H}\right) \qquad \forall \bar{H}, t$$

where the function $w(\cdot;\cdot)$ is given by (2), $H_t^{\bar{H}*}$ is given by (18), and $\{S_t^{\bar{H}}\}$ is the process induced by the aggregate policies.

The household's problem can be significantly simplified. First, by equating w to the marginal product of h we have that

$$h^*(s,w) = \left\lceil \frac{A(1-\alpha)}{w} \right\rceil^{\frac{1}{\alpha}} k \tag{19}$$

Equation (19) tells us that the correct initial belief H_0 in (3) satisfies

$$H_0 = \left[\frac{A(1-\alpha)}{\underline{w}}\right]^{\frac{1}{\alpha}} \int_{[0,1]} k_0(i)di$$

Substituting $h^*(s, S)$ in the household's production function and defining the marginal product of capital $r^k(S)$ as in (4) we rewrite the budget constraints in (11) and (12), respectively, as

$$c = r^k(S)k + d - x$$

$$c^D = [1 - \xi(S)]r^k(S)k - x^d$$

The linearity of the constraints in k and the homotheticity of the utility functions allows us to redefine the household's problems (11)-(12) in a detrended form. For any state s, define $\hat{s}(s) = (\hat{b}, j)$

⁸The process may not be deterministic, since households that default along the equilibrium path face idiosyncratic punishment durations. Idiosyncratic shocks are irrelevant for aggregation purposes.

the detrended individual state, where $\hat{b} = \frac{b}{k}$ is the household's leverage. Call $g = \frac{\dot{k}}{k} = \frac{x}{k} - \delta$ the individual capital growth rate. It is easy to guess and verify that⁹

$$V^{j'}(s,S) = \hat{V}^{j'}(\hat{s},S) + \frac{1}{\rho} \ln k$$
 (20)

$$r(s,S) = r(1,\hat{s},S)$$
 (21)

where the detrended value $\hat{V}^{ND}(\hat{s}, S)$ solves

$$\begin{split} [\rho + \pi(S)] \hat{V}^{ND}(\hat{s}, S) &= \max_{g, \hat{d}} \log \hat{c} + \pi(S) \hat{V}_{TP}(\hat{s}, S) + \hat{V}_{\hat{b}}^{ND} \dot{\hat{b}} + \hat{V}_{S}^{ND} \dot{S} + \frac{g}{\rho} \\ \text{s.t.} \quad \hat{c} &= r^k(S) - \delta - g + \hat{d} \\ \dot{\hat{b}} &= [r(1, \hat{s}, S) - g] \hat{b} + \hat{d} \\ \hat{b} &\leq m(S) \end{split}$$

and $\hat{V}^D(\hat{s}, S)$ solves

$$\begin{split} [\rho + \theta + \pi(S)] \hat{V}^D(\hat{s}, S) &= \max_{g^D, \hat{d}} \log \hat{c}^D + \theta \hat{V}(1, 0, ND, S) \\ &+ \pi(S) \hat{V}_{TP}(\hat{s}, S) + \hat{V}_S^D \dot{S} + \frac{g^D}{\rho} \\ \text{s.t.} \quad \hat{c}^D &= \xi(S) r^k(S) - \delta - g^D \end{split}$$

The detrended values \hat{V} , \hat{V}_{TP} and the individual policy vector $\hat{\mathbf{p}}$ are correspondingly defined over the new state space (\hat{s}, S) .

As an instructive example, take the autarkic borrowing constraints m(S)=0 and initial conditions $b_0(i)=0$. These borrowing constraints are obviously sustainable, and thus ${j'}^*(s_{ND},S)=ND$ at all states. In any equilibrium, the evolution of r^k after the turning point is linked to the instantaneous growth rate of the aggregate capital $G_K=\frac{\dot{K}}{K}$ by the following differential equation

$$\frac{\dot{r}^k}{r^k} = -a(r^k)G_K \tag{22}$$

where $a(r^k)>0$ is a continuous function 0. The first order conditions in the detrended household problem give $g^*=r^k-\delta-\rho$ and $c^*=\rho$. The equilibrium path of the economy is then completely characterized by a balanced growth path $G^*=g^*=r^k(\underline{w})-\delta-\rho$ in the first stage of growth, a random turning point $\tilde{t}^{\bar{H}}=(G^*)^{-1}(\log \bar{H}-\log H_0)$, an evolution of r^k in the second stage governed by the first order differential equation (22) in the variable r^k , with $G_K^*(r^k)=r^k-\delta-\rho$ and initial condition $r^k(\underline{w})$. Marginal returns to capital asymptotically decrease to $\rho+\delta$ and capital accumulation, and thus economic growth, slows down towards zero.

⁹Appendix A provides details on the derivation of (20). Notice that once (20) is established we have $j'^*(s,S) = j'^*(1,\hat{s},S)$ so that (21) is verified from (17).

 $^{^{10}}$ For the derivation of (22) and of $a(r^k)$ see Appendix C.

IV. EQUILIBRIUM WITH ENDOGENOUS BORROWING CONSTRAINTS

The autarkic equilibrium, presented in the previous section, shows that the simple requirement that borrowing constraints be sustainable might lead to the selection of equilibria where borrowing constraints are somewhat "too tight". To make this point, assume that borrowing constraints are autarkic and take some states S and $s_{ND}=(k,b,ND)$ with b>0, k>0 and $\xi(S)>0$. Intuitively, if b is sufficiently close to zero, then the household's utility cost of not defaulting, and instantaneously adjusting her debt down to the autarkic constraint m=0 (by choosing $\Delta^*=-b$), is smaller than the utility cost of defaulting. Formally, $j^*(s_{ND},S)=ND$ and the household would not default at (s_{ND},S) . The autarkic borrowing constraints are then too tight in the sense that they prevent the household from choosing debt levels b>0 that could nonetheless be sustained in equilibrium. This situation seems unnatural, since it prevents international investors and households to enter financing contracts that could be beneficial for both parties.

To obviate this problem, we focus on borrowing constraints $m^*(S)$, defined endogenously, that have the property of being "not too tight",

Definition 2. An equilibrium is said to have endogenous borrowing constraints $m^*(S)$ if at all S the following property holds

$$\hat{j}^{\prime *}(\hat{b}, ND, S) = D \qquad \forall \hat{b} > m^*(S)$$
(23)

Borrowing constraints $m^*(S)$ are *endogenous* in the sense that they are equilibrium objects, since they depend on the equilibrium optimal policies (23). Endogenous borrowing constraints are "not too tight" in the sense that they exclude only debt contracts that would have never been signed anyway: no international investor would ever agree to leverage a household beyond $m^*(S)$ since the household would, with probability one, immediately default.

V. RESULTS

The prototypical growth model for a small open economy with exogenous borrowing constraints, as in Barro, Mankiw and Sala-I-Martin (1995), predicts a "smooth" development path for a country. This is in stark contrast with the evidence in Figure 1-2. Our model with endogenous borrowing constraints helps to bridge this gap between theory and evidence. Specifically, the model predicts that, depending on the parameters value, a small open economy will follow either a "boom-bust" growth process, marked by a sudden stop and a financial crisis, or a standard "smooth" process.

The characterization of endogenous borrowing constraints entails solving a fixed-point problem. Specifically, for any given borrowing constraints function $m(\cdot)$, the household's production choices determine the time evolution of the aggregate state S_t . In turn, the time evolution of S_t influences the household's optimal default policy $\hat{j}'^*(s,S)$, thus determining whether the constraints $m(\cdot)$ initially conjectured can indeed be labeled endogenous. As I show in the rest of the section, the solution to this fixed-point problem has a simple analytical characterization once we consider the following property,

Proposition 1. Borrowing constraints $m^*(S)$ are endogenous if and only if, in equilibrium,

$$\hat{V}^{ND}(m^*(S), ND, S) = \hat{V}^D(m^*(S), ND, S)$$
(24)

Endogenous borrowing constraints are fully characterized by the property of making households indifferent between defaulting and not defaulting. Proposition 1 thus generalizes, to the case of a production economy, the results in Eaton and Gersovitz (1981) or Hellwig and Lorenzoni (2009).

Whether the economy follows a boom-bust or a smooth growth path depends on the model's parameters,

Proposition 2. Given appropriate initial conditions, an equilibrium with endogenous borrowing constraints always exists. There is always a credit crunch a the turning point, $m_+^*(\underline{w}) < m^*(\underline{w})$, and $m^*(S)$ is continuous and decreasing at states $S > \underline{w}$. Moreover, there exist threshold values $\eta < \bar{\eta} < 1$ such that

- 1) for $\eta \leq \underline{\eta}$, $m^*(S)$ always optimally binds. All households default at the turning point (boom-bust equilibrium).
- 2) for $\eta \geq \bar{\eta}$, $m^*(S)$ optimally binds only at $S > \underline{w}$, while at $S = \underline{w}$ households choose the constant leverage $\hat{b}^* = m_+^*(\underline{w})$. No household ever defaults (smooth equilibrium).

Proof. See Appendix E.

Q.E.D.

An appropriate initial condition is needed for the existence of an equilibrium, and boils down to making sure that the economy at time zero is already set on its initial balanced growth path As a parallel to Figure 1-3, Figure 5 reports the evolution for the GDP growth rate G_Y^* , the capital account to GDP ratio $\frac{D^*}{Y^*}$, and the investment to GDP ratio $\frac{X^*}{Y^*}$ for the two types of equilibria. In a smooth equilibrium the variables follow the standard path as in Barro, Mankiw and Sala-I-Martin (1995). The situation, instead, is quite more dramatic in a boom-bust equilibrium. The initially greater leverage $b^*(\underline{w}) = m^*(\underline{w}) > m_+^*(\underline{w})$ boosts capital inflows, investment rates and growth to higher levels than those of a smooth equilibrium. Households initially choose to leverage all the way up to $m^*(\underline{w})$, but then they face a sudden tightening of the borrowing constraint at the turning point. Rather than sell their capital to satisfy the new and lower constraint $m_+^*(\underline{w})$, households choose to default. Lack of access to the financial market and output costs force output, investment and the capital account to drop. As households idiosyncratically regain access to the financial market, all the variables improve, but they settle down to much lower levels than those before the turning point. Part of the reason is that returns to capital are now marginally lower. But more important is the fact that

¹¹Our parsimonious choice of the aggregate state S=w excludes the possibility of transitional dynamics to the balanced growth occurring up to the turning point, before which the aggregate state is constant $S=\underline{w}$. Therefore, to guarantee the existence of an equilibrium, we need to select appropriate initial distributions of capital $\{k_0(i)\}_{i\in[0,1]}$ and debt $\{b_0(i)\}_{i\in[0,1]}$ across households that match the equilibrium leverage $\hat{b}^*(\underline{w})$ on the balanced growth path. In a boom-bust equilibrium the correct choice is then $b_0(i)=m^*(\underline{w})k_0(i)$, and in a smooth equilibrium $b_0(i)=m^*(\underline{w})k_0(i)$.

¹²In a boom-bust equilibrium, the GDP at the turning point time \tilde{t} instantaneously drops from $Y_{\tilde{t}}$ to $Y_{\tilde{t}_+} = [1 - \xi(\underline{w})]Y_{\tilde{t}}$, and thus the growth rate $G_{Y,t}^* = \frac{\dot{Y}_t}{Y_t}$ is not defined at \tilde{t} . In particular, $\lim_{t\downarrow\tilde{t}}\frac{Y_t-Y_{\tilde{t}}}{t-\tilde{t}} = -\infty$. To address this issue, stemming from the continuous-time nature of our model, and allow a direct comparison with Figure 1, the GDP growth rate in Figure 5 is computed over discretized intervals of arbitrary length $\epsilon > 0$, so that $G_{Y,t}^* = \frac{Y_{t+\epsilon-Y_t}}{Y_t}$ in Figure 5.

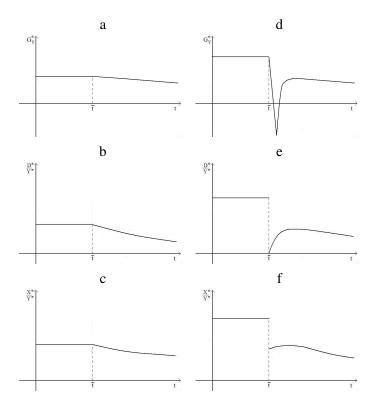


Figure 5. GDP growth G_Y^* , capital account-GDP ratio $\frac{D^*}{Y^*}$ and investment rate $\frac{X^*}{Y^*}$ in a smooth equilibrium (a-c) and in a boom-bust equilibrium (d-f).

the credit crunch is permanent (Figure 4) and, correspondingly, the lower leverage permanently reduces growth, investment rates and the capital account.

To gain intuition for Proposition 2, it is useful to treat separately its two main results. The first is that endogenous borrowing constraints always feature a credit crunch at the turning point, and behave exactly as in Figure (4). The second is that, when η is small, the economy follows a boom-bust equilibrium with $m^*(\underline{w})$ binding, while for η large the economy is on a smooth equilibrium with $m^*(\underline{w})$ not binding.

Let us start with the first result, which is better understood when we focus on boom-bust equilibria, where the effects of the credit crunch fully play out. In equilibrium, the spread between the net marginal return to capital and the interest rate paid by households on their debt is always positive,

$$(r^k - \delta) - r^* > 0 \tag{25}$$

Inequality (25) is an intuitive arbitrage condition that has to hold in order to provide the households with incentives to borrow from abroad and invest at home. Moreover, the indifference condition (24) for a household with leverage $m^*(S)$ is equivalent to

$$\log \hat{c}^* + \frac{g^*}{\rho} = \log \hat{c}^{*D} + \frac{g^{*D}}{\rho} + \frac{\theta}{\rho} \log \frac{1}{1 - m^*}$$
 (26)

where optimal capital growth rates g^* , g^{*D} and (detrended) consumptions \hat{c}^* , \hat{c}^{*D} respectively in the

non-default and default states are obtained at any instant from the household's first order conditions,

$$g^* = \frac{(r^k - \delta) - r^* + \dot{m}^*}{1 - m^*} + r^* - \rho \tag{27}$$

$$g^{*D} = (1 - \xi)r^k - \delta - \rho \tag{28}$$

$$\hat{c}^* = \rho(1 - m^*) \tag{29}$$

$$\hat{c}^{*D} = \rho \tag{30}$$

Details on the derivation of (25) and (26)-(30) are given in Appendix E. The left-hand side of (26) is the flow of value to a household that chooses to stay in the contract and repay her debt, and is equal to the flow of utility from consumption plus the increase g^* in the household's assets (capital), discounted by the rate of time preference ρ . The right-hand side is the flow of value to a household that defaults, which equals the utility from consumption and the growth in assets in the default state, plus a third term. The term captures the discounted value of the instantaneous growth $\frac{1}{1-m^*}$ in the household's net worth, stemming from the fact that, at the rate θ , the household is readmitted to the financial market with its prior debt erased (net worth then goes up from $k-m^*k$ to k). Using (29)-(30) it is easy to verify that (26) can hold only if $g^* > g^{*D}$; the non-default state is characterized by greater capital accumulation, and this is why it features a lower detrended consumption $\hat{c}^* < \hat{c}^{*D}$.

Equation (26) says that a large endogenous leverage m^* can be sustained only if a high growth q^* counterbalances the loss of utility from a reduced consumption \hat{c}^* and from a lower net worth. By (27), high growth requires a large large spread $(r^k - \delta) - r^*$ (notice, also, that before the turning point leverage is constant and then $\dot{m}^* = 0$). Moreover, crucially, growth and leverage are self-reinforcing: while a large growth is needed to sustain a large leverage m^* , a large leverage in turns magnifies the positive effect on growth of a large spread $(r^k - \delta) - r^*$. Intuitively, when leverage is large, the household can achieve a high investment rate. Since her capital stock is expanding fast, her borrowing constraint m^*k is also expanding fast. In this situation, debt is to a great extent rolled-over at every instant, reducing the household's incentives to default. The self-reinforcing property of growth and leverage is a powerful mechanism, which can give rise to equilibria where the country's debt grows fast enough to form a bubble (see Section VI). Before the turning point, r^k is high making it possible to sustain high growth and a large endogenous leverage. However, as the economy surpasses the turning point, the ability of the self-reinforcing property to sustain a high leverage breaks down. As marginal returns r^k decrease, growth g^* slows down, reducing households' incentives not to default. Equation (26) then requires that, in parallel to the reduction in r^k , leverage m^* must also be reduced, namely $\dot{m}^* < 0$ (recall also that $r^* = \rho$ after the turning point). Since the de-leveraging process further chokes-off growth, it cannot be too pronounced, otherwise (26) would stop holding and the household would choose to default. For instance, from (27) an obvious bound on \dot{m}^* is $\dot{m}^* > -(r^k - \delta - \rho)$ at any time. Endogenous borrowing constraints after the turning point must then make sure both that leverage m^* is low when marginal returns r^k eventually become low, and both that the de-leveraging process is not too sharp. This double requirement can be met only if $m_+^*(\underline{w})$, the borrowing constraint at the beginning of the de-leveraging process, is not too large.

In conclusion, before the turning point, a high and steady marginal return r^k allows a large growth g^* , which positively self-reinforces the ability of the economy to sustain an initial large and constant $m^*(\underline{w})$. After the turning point, instead, falling marginal returns progressively slows down growth g^* , negatively self-reinforcing the dynamics of m^* . The necessary de-leveraging process requires an

initial sudden downwards adjustment of the borrowing constraint to a lower level $m_+^*(\underline{w}) < m^*(\underline{w})$, creating a credit crunch.

The second aspect of Proposition 2 that we need to explain is why the size of the parameter η determines whether the economy follows a boom-bust or a smooth equilibrium. First of all a household that, before the turning point, chooses a leverage $\hat{b}^*(\underline{w})$ such that $m_+^*(\underline{w}) < \hat{b}^*(\underline{w}) \leq m^*(\underline{w})$ is charged a default premium $\pi^* = \eta G^*$ on her debt. Instead, if $\hat{b}^*(\underline{w}) \leq m_+^*(\underline{w})$, the household pays only the risk-free rate $r^* = \rho$. The equilibrium spread $(r^k - \delta) - r^*$ is strictly positive, and thus it is always optimal for the household to be as much leveraged as possible for a given r^* . The household's problem is then simply to decide between the two options $b^*(\underline{w}) = m_+^*(\underline{w})$ or $b^*(\underline{w}) = m^*(\underline{w})$ (incidentally, this also explains why $m^*(S)$ always binds after the turning point). Households have to choose whether to limit their arbitrage activity to a lower leverage m_+^* but take advantage of a larger spread $(r^k - \delta) - \rho$, or to increase their leverage to $m^* > m_+^*$ but face a smaller spread $(r^k - \delta) - \rho - \pi^*$. The former choice is optimal if η , and thus π^* , are high, while the latter is optimal if η is small.

When η is smaller, the tail of the distribution for \bar{H} is fatter, and the country has a better "fundamental" for long-term growth. Our discussion then implies that countries with better fundamentals for long-term growth are more likely to face high initial growth and capital inflows (with possible bubble-like characteristics, as in Section VI), interrupted by a sudden stop and a financial crisis. On the contrary, countries with worse fundamentals, attract less capital, grow less rapidly, and do note go through a financial crisis¹³.

Is it optimal, from a welfare perspective, to a allow an economy to follow a boom-bust path, or would it be better to force it on a smooth equilibrium? A smooth equilibrium can always be artificially achieved if the government imposes capital controls that limit to $m_+^*(\underline{w})$ the maximum leverage of households before the turning point. The answer to the above question is difficult to provide in general, but there is a case of particular interest where we can show that capital controls turn out to be sub-optimal, and households are better off in a boom-bust equilibrium. Consider an economy which, in the absence of capital controls, would follow a boom-bust equilibrium and denote with $m^{*BB}(S)$ the usual endogenous borrowing constraints. Call $m^{CC}(S)$ the borrowing constraints that have the property of being endogenous after the turning point, i.e. $m^{CC}(S) = m^{*CC}(S)$ for $S > \underline{w}$, but limit leverage to $m^{CC}(\underline{w}) = m_+^{*CC}(\underline{w})$ before the turning point. If $\theta = 0$ we can prove the following,

Proposition 3. Call $\hat{V}_{BB}(\hat{b}, ND, \underline{w})$ and $\hat{V}_{CC}(\hat{b}, ND, \underline{w})$ the (detrended) optimal household's values, respectively, in the boom-busts equilibrium and in the capital control equilibrium. Then, for $\theta = 0$,

$$\hat{V}_{BB}(\hat{b}, ND, \underline{w}) > \hat{V}_{CC}(\hat{b}, ND, \underline{w})$$

for any $\hat{b} \leq m^{CC}(\underline{w})$.

Proof. See Appendix D.

Q.E.D.

 $^{^{13}}$ If $\underline{\eta} < \eta < \overline{\eta}$ the equilibrium is a "mix" between the two pure cases of boom-bust and smooth. For $\underline{\eta} < \eta < \overline{\eta}$ households are indifferent in equilibrium between choosing the higher leverage $m^*(\underline{w})$ or the lower leverage $m^*_+(\underline{w})$. A certain endogenous fraction ϕ^* chooses the higher leverage and defaults at the turning point, and the remaining fraction $1-\phi^*$ chooses the lower leverage and doesn't default. Appendix E explains how ϕ^* is computed.

When $\theta=0$, default entails permanent exclusion from the financial market and permanent output costs. This is the case where the punishment from default is the toughest, and hence this is the situation where one might expect the capital control policy to be most effective in improving welfare. Contrary to this intuition, Proposition 3 shows that capital controls that avoid the crisis reduce welfare. The reason is that the benefits of a fast development process in the first stage, made possible by the large leverage an capital inflows, outweigh the costs of having to go through a sudden stop and the associated crisis.

VI. DEBT AND BUBBLES

In their influential paper, Bulow and Rogoff (1989) showed that no contingent debt contract can be enforced between a lender and a borrower whenever the only punishment for default is the permanent exclusion from future borrowing. The model that I have constructed gives an instructive example of how the Bulow-Rogoff (from now BR) result is strictly connected to a transversality condition that rules out bubbles.

The formulation of BR is easily replicated here by setting $\theta = 0$ and $\xi(S) = 0$ for all S. We can show that, consistently with the BR result¹⁴,

$$m^*(S) = 0 \quad \forall S > w$$

However, as stated in Proposition 2, we find can $m^*(\underline{w}) > 0$ if η is sufficiently small. Why does the BR result seem to fail here? In this case, after substituting for the first order conditions, equation (26) is equivalent to

$$\rho[\log(1-m^*)+m^*]-m^*(\rho+\pi^*-G^*)=0$$

where as usual $G^* = \pi^*/\eta$. Clearly, we can have a solution $m^* > 0$ only if

$$\rho + \pi^* - G^* < 0 \tag{31}$$

The balanced growth path prior to default has strictly positive debt only if the interest rate $r^* = \rho + \pi^*$ is smaller than the balance rate G^* . The household can then continuously roll over her current debt obligations by issuing new debt.

Following BR, define $D^0(T)$ as the time zero present value of the net payment flows d_t^* up to time T from the international investors to the small open economy. After the turning point \tilde{t} the economy is in autarky, then $d_t=0$. Rewriting the law of motion of the household's debt in terms of leverage we obtain that, before the tuning point,

$$0 = (\rho + \pi^* - G^*)m^*(\underline{w}) + \hat{d}_t^*$$

where, as usual, $\hat{d}_t = \frac{d_t}{k_t}$ is the detrended debt flow. The present value $D^0(T)$ is then

$$D^{0}(T) = E\left[-\int_{0}^{T} e^{-\rho t} \hat{d}_{t}^{*} k_{t}^{*} dt\right] = (\rho + \pi^{*} - G^{*}) m^{*}(\underline{w}) k_{0} \int_{0}^{T} e^{-(\rho + \pi^{*} - G^{*})t} dt$$

where the expectation for the time \tilde{t} after which the flows $\hat{d}_t = 0$ are zero is computed using the arrival rate π^* . Notice that $D^0(\infty) = -\infty$, meaning that the usual transversality conditions does not

¹⁴An easy way to see this is by noting that $m_t = 0$ solves (37) in Appendix E for $\xi_t = 0$.

hold here. These equilibria are ruled out by BR, who restrict themselves to considering only cases where the present value of the payments is non negative. Equilibria with rational bubbles can be obtained in a number of ways (see for instance Weil [1989], Jovanovic [2007], Hellwig and Lorenzoni [2009]). Interestingly, for the existence of an equilibrium with rational bubbles it is generally necessary that the bubble asset has at any time a bounded supply (Jovanovic [2007]). In our model, the bound on the amount of debt that the country can issue is endogenously obtained because incentives to default limit at any time to $m^*(\underline{w})$ the household's leverage.

VII. DISCUSSION AND EXTENSIONS

A. Comparison with other models of sudden stops

Various models have tried to rationalize the presence of sudden stops and financial crises in emerging economies. These models rely mainly either on business cycle shocks (as in Arellano [2008]), or on trend productivity shocks (Aguiar and Gopinath. [2007]). The model presented in this paper shares, with the aforementioned literature, common observational predictions about the path of growth rates, productivity and capital accounts. However, it suggests very different causal relations between these variable.

Business cycle shocks are usually measured by Solow residuals (TFP). In the model, the TFP calculated across the households' production technologies at any time t is

$$TFP_t = (1 - \phi_t^*)A + \phi_t(1 - \xi_t)A = (1 - \xi_t\phi_t^*)A$$

where ϕ_t^* is the endogenous fraction of aggregate capital owned by households in the default state¹⁵. The time series of the TFP in a boom-bust equilibrium would show a constant value A up to the crises, then a sharp fall down to $[1 - \xi(\underline{w})]A$ at the turning point $(\phi_t^* = 1)$ and a subsequent smooth reversion to the long run value A ($\phi_t^* = 0$ asymptotically). In the model, the default event is then associated with a fall in productivity, but is not caused by it (as in Arellano [2008]). In fact, the causality runs in the opposite direction, because it is the sudden stop that forces the households to default and thus to bear the output costs (Mendoza [2008] makes a similar point).

Causalities are also reversed when we compare the model with Aguiar and Gopinath. (2007). In the latter, a shock to output growth, due to a trend shock to productivity, generates a sudden stop. Here, instead, it is the sudden stop, with the permanent reduction in leverage, which causes a trend shock to output growth.

B. Extension

In this section I consider three generalizations of the model: non-Pareto distributions for the threshold \bar{H} , decreasing marginal returns also before the turing point, and partial default.

-

¹⁵The equilibrium law of motion for ϕ_t is given in Appendix E

Consider any probability distribution function $F(\cdot)$ for \bar{H} with infinite support. A first order Taylor expansion gives

 $\operatorname{Prob}\left\{H_{t} < \bar{H} < H_{t}e^{\int_{t}^{t+\epsilon}G_{H,t}d\tau}\right\} = \hat{\eta}(H_{t})G_{H,t}\epsilon + o(\epsilon)$

where $\hat{\eta}(H) = \frac{F'(H)}{1-F(H)}H$. In a model with a general probability distribution for \bar{H} we would have then to include H as a state variable to derive the arrival rate policy $\pi(S) = \hat{\eta}(S)G_H(S)$. To obtain a boom-bust equilibrium it is crucial that, at least asymptotically, $\hat{\eta}(H)$ is small enough. Good candidates for this property are fat tail distributions¹⁶, for which we have

$$\lim_{H \to \infty} \hat{\eta}(H) = \eta$$

for some constant $\eta > 0$. The Pareto distribution gives, in fact, the tail behavior of fat tail distributions.

The assumption that w, and thus the marginal return to capital, is constant in the first stage of growth can also be dispensed of. All we need is that $w(H; \bar{H})$ is convex in H and satisfies,

$$w(H; \bar{H}) \le w \quad \forall H, \bar{H} > 0, H < \bar{H}$$

As long as the economy has not reached the turning point $(H < \bar{H})$, the price w must be bounded above by some constant \underline{w} , for any possible realization of \bar{H} . This preserves the uncertainty, before the turning point, about the time when marginal returns to capital eventually fall below $r^k(\underline{w})$. The presence of this uncertainty, which makes default a random event, is vital for the existence of a boom-bust equilibrium. As an example, take

$$w(H; \bar{H}) = \underline{w} \frac{H}{1+H} \cdot \max \left\{ 1, \frac{H}{\bar{H}} \right\}$$

for $\underline{w} > 0$. Here, marginal return to capital are strictly decreasing even during the first state of growth. The endogenous borrowing constraint would not be constant anymore during the first stage where, but would still have to satisfy (26).

The extension to a debt re-negotiation environment with partial default is straightforward. The question to answer is the following: at the turning point, what is the maximum debt b_{max} that international investors can re-negotiate with an household under the threat of the usual default punishment? By the very definition of endogenous borrowing constraints, the straightforward answer is $b_{max} = m_+^*(\underline{w})k$, where k is the household's capital at the turning point. In a boom-bust equilibrium, the households would now partially default only on the fraction $\zeta^* = \frac{m^*(\underline{w}) - m_+^*(\underline{w})}{m^*(\underline{w})}$ of her debt. The appropriate default premium would then now be $\pi\zeta^*$.

$$1 - F(H) = cH^{-\eta} + o\left(H^{-\eta}\right)$$

¹⁶Fat tail distributions, used in extreme value theory, are defined as having the property that, for some constant c and $\eta > 0$,

VIII. CONCLUSIONS

I have constructed a model that links, along the growth path of a small open economy, the growth rate of output, the capital flows and the possibility of a financial crisis. Households of the small economy borrow from international investors to finance the capital accumulation which drives economic development. Default on the international debt is possible, determining the presence of endogenous borrowing constraints. Marginal returns to capital are initially constant but start to decrease when the economy reaches an exogenously given level of development that I call "turning point". The interaction of the borrowing constraints with the growth process gives rise to interesting dynamics whenever we introduce a simple element of uncertainty, i.e. agents have only a probabilistic knowledge of the level of the turning point. Two paths of development are possible, depending on the model's parametrization. In the boom-bust case, borrowing constraints are initially large and binding, and the economy grows very rapidly. When the turning point is reached, the economy is hit by a sudden stop and a financial crisis. The country eventually recovers from the distressed periods, but the greater tightness of the borrowing constraints permanently reduces the growth of output and the investment rate. In a smooth equilibrium, instead, the endogenous borrowing constraints are not initially binding. This produces a slower but more stable growth, and no crisis takes place at the turning point. Policies that impose constraints on capital inflows avoid financial crises but can reduce welfare. I show that there is a strict connection between debt sustainability and the existence of equilibria featuring bubbles. Overall, the model provides, in an analytically tractable form, a new explanation for the occurrence of financial crises. Such crises may be triggered simply by financial market imperfections and a growth characterized by decreasing marginal returns.

REFERENCES

Alvarez F., Jermann U. (2000), *Efficiency, Equilibrium, and Asset Pricing with Risk of Default*, Econometrica 68, 775-797.

Aguiar M., Gopinath G. (2007), *Emerging Market Business Cycles: The Cycle is the Trend*, "Emerging Market Business Cycles: The Cycle Is the Trend," Journal of Political Economy 115, 69-102.

Arellano C. (2008), *Default Risk and Income Fluctuations in Emerging Economies*, American Economic Review, 98, 690-712.

Barro R., Mankiw G., Sala-I-Martin X. (1995), *Capital Mobility in Neoclassical Models of Growth*, American Economic Review 1, 103-115.

Boldrin M., Levine D. K., (2001), *Growth cycles and market crashes*, Journal of Economic Theory 96, 13-39.

Bulow, J., K. Rogoff (1989), *Sovereign Debt: Is to Forgive to Forget?*, American Economic Review 79, 43-50.

Calvo G., (1998), Capital flows and capital-market crises: the simple economics of sudden stops, Journal of Applied Economics, 1, 25-54.

Chari V.V., H. Hopenhayn (1991), *Vintage Human Capital, Growth, and the Diffusion of New Technology*, Journal of Political Economy 99, 1142-65.

Chatterjee S., Corbae D., Rios-Rull J. (2007), *A quantitative theory of unsecured consumer credit with risk of default*, Econometrica 76, 1525-1589.

Cole H.L., Kehoe T.J. (2000), Self-fulfilling debt crises, Review of Economic Studies 67, 91-116.

Eaton J., Gersovitz M. (1981), *Debt and potential repudiation: theoretical and empirical analysis*, The Review of Economic Studies 48, 289-309.

Franklin J., (1954), On the Existence of Solutions of Systems of Functional Differential Equations, Proceedings of the American Mathematical Society, Vol. 5-3: 363-369.

Guimaraes B., (2008), *Optimal external debt and default*, Discussion Paper, Centre for Economic Performance, mimeo LSE.

Hellwig C., G. Lorenzoni, (2009), Bubbles and Self-Einforcing Debt, Econometrica 77, 1137-1164.

Jovanovic B. (2007), *Bubbles in Prices of Exhaustible Resource*, NBER Working Paper Series W13320.

Kehoe T.J., Levine D. K., (1993), *Debt-Constrained asset markets*, The Review of Economic Studies 60, 865-888.

Kehoe T. J., D.K. Levine (2001), *Liquidity Constrained Markets versus Debt Constrained Markets*, Econometrica 69, 575-598.

Kehoe P., F. Perri (2002), *Business Cycles with Endogenous Incomplete Markets*, Econometrica 70, 907-928.

Lee, J.W., C. Rhee (2000), *Macroeconomic Impacts of the Korean Financial Crisis: Comparison with the Cross-country Patterns*, Rochester Center for Economic Research, working paper 471.

Lewis W.A. (1954), *Economic Development with Unlimited Supplies of Labour*, The Manchester School, Vol. 22, pp. 139-191.

Lucas, R. (1990), Why doesn't Capital Flow from Rich to Poor Countries?, American Economic Review 80: 92-96.

Marshall A. (1898), *Principles of economics*, Chapter III, London, Macmillan and Co.

Mendoza E.G. (2001), Credit, prices and crashes: business cycles with a sudden stop, NBER Working Paper Series 8338.

Mendoza E.G. (2008), Sudden stops, financial crises and leverage: a Fisherian deflation of Tobin's Q, NBER Working Paper Series 14444.

Mendoza E., Yue V. (2008), A Solution to the Default Risk-Business Cycle Disconnect, NBER Working Paper No. 13861.

Neumayer P.A., F. Perri (2005), *Business cycles in emerging economies: the role of the interest rate*, Journal of Monetary Economics 52, 345-380.

Parente S. L., E. Prescott (1994), *Barriers to technology adoption and growth*, Journal of Political Economy 102, 298-321.

Ranciere R., Tornell A, F. Westermann (2008), *Systemic Crises and Growth*, The Quarterly Journal of Economics, 359-406.

Solow R. (1954), A Contribution to the Theory of Economic Growth, Quarterly Journal of Economics, 65-94.

Weil P. (1989), Overlapping Families of Infinitely Lived Agents, Journal of Public Economics 38, 183-198.

APPENDIX A

This appendix is divided in two parts. In the first I show how to obtain the husehold's detrended problem. In the second I given an example that shows how the model with jumps is derived as a limit of a model with continuous policies. For concision, I provide these derivations only at states $S > \underline{w}$ (the case $S = \underline{w}$ is very similar).

Deriving the detrended model. Notice that,

$$\dot{\hat{b}} = \frac{\dot{b}}{k} - \hat{b}g$$

Guess that (20) holds. We have

$$V_k^{ND}(k,b,ND,S)\dot{k} = -\hat{V}_{\hat{b}}(\hat{b},ND,S)\hat{b}g + \frac{g}{\rho}$$

$$V_b^{ND}(k, b, ND, S)\dot{b} = \hat{V}_{\hat{b}}(\hat{b}, ND, S)\frac{\dot{b}}{k}$$

From which,

$$V_k^{ND}\dot{k} + V_b^{ND}\dot{b} + V_S^{ND}\dot{S} = \hat{V}_{\hat{b}}(\hat{b}, ND, S)\dot{\hat{b}} + \hat{V}_S(\hat{b}, ND, S) + \frac{g}{\rho}$$

Substituting into the definition of V^{ND} we obtain

$$\rho V^{ND}(k, b, ND, S) = \log k + \max_{g, \hat{d}} \log \hat{c} + \hat{V}_{\hat{b}}(\hat{b}, ND, S) \dot{\hat{b}} + \hat{V}_{S}(\hat{b}, ND, S) + \frac{g}{\rho}$$

s.t.
$$\hat{c} = r^k(S) - \delta + \hat{d} - g$$

$$\dot{\hat{b}} = \rho \hat{b} + \hat{d} - \hat{b}g$$

$$\hat{b} \leq m(\tau)$$

which verifies (20).

The detrending property (20) provides a simple way to express the value function at states where the household's debt has a jump from some (detrended) vale \hat{b} to some \hat{b}_+ . To see this, take any k, b such that $\hat{b} = \frac{b}{k}$. To make \hat{b} jump to \hat{b}_+ the household needs to choose Δ so that

$$\Delta = \frac{\hat{b}_{+} - \hat{b}}{1 - \hat{b}_{+}} \cdot k$$

which implies that the capital stock jumps from k to $k_+=k+\Delta$, and the un-detrended debt from b to $k_+\hat{b}_+$, with

$$k_{+} = \frac{1 - \hat{b}}{1 - \hat{b}_{+}} k \tag{32}$$

Therefore,

$$V^{ND}(k, b, ND, S) = V^{ND}(k_+, k_+\hat{b}_+, ND, S)$$

A direct application of (20) finally gives

$$\hat{V}^{ND}(\hat{b}, S) = \hat{V}^{ND}(\hat{b}_{+}, S) + \log \frac{1 - \hat{b}}{1 - \hat{b}_{+}}$$
(33)

Deriving the model with jumps from a continuous model. Let us add a constraint $\hat{b} \leq \bar{D}$ to the maximization problem defining \hat{V}^{ND} , for some $0 < \bar{D} < \infty$. In this way, jumps in \hat{b} are not possible, because the control variable \hat{d} has to be finite. Now, if at some (normalized) time zero the household wants to move as quickly as possible her leverage from a value \hat{b} to a value $\hat{b}_+ > \hat{b}$, she has no choice but to choose $\hat{b} = \bar{D}$ for a length of time $\epsilon > 0$ defined implicitly by

$$\hat{b}_{+} = \hat{b} + \bar{D}\epsilon$$

For any $0 \le \tau \le \epsilon$ the first order condition with respect to $g(\tau)$ gives the usual optimal growth rate for the individual capital

$$g(\tau) = \frac{r^k(\tau) - \delta - \rho + \bar{D}}{1 - \hat{b}(\tau)} = \frac{r^k(\tau) - \delta - \rho + \bar{D}}{1 - \hat{b} - \tau \bar{D}}$$

Recall that $r^k(\tau)$ decreases over time, hence $r^k(0) \leq r^k(\tau) \leq r^k(\epsilon)$ for any $\tau \in [0,\epsilon]$. Since $\epsilon = \frac{\hat{b}_+ - \hat{b}}{\bar{D}}$ we obtain

$$\frac{k_+}{k} \le \exp\left\{ \int_0^\epsilon \frac{r^k(0) - \delta - \rho + \bar{D}}{1 - \hat{b} - \tau \bar{D}} d\tau \right\} = \exp\left\{ \left[1 + \frac{r^k(0) - \delta - \rho}{\bar{D}} \right] \log \frac{1 - \hat{b}}{1 - \hat{b}_+} \right\}$$

and

$$\frac{k_+}{k} \ge \exp\left\{ \int_0^{\epsilon} \frac{r^k(\epsilon) - \delta - \rho + \bar{D}}{1 - \hat{b} - \tau \bar{D}} d\tau \right\} = \exp\left\{ \left[1 + \frac{r^k(\epsilon) - \delta - \rho}{\bar{D}} \right] \log \frac{1 - \hat{b}}{1 - \hat{b}_+} \right\}$$

Taking the limit for $\bar{D} \to \infty$ (or equivalently $\epsilon \to 0$) we conclude that

$$\log \frac{k_+}{k} \to \frac{1 - \hat{b}}{1 - \hat{b}_+}$$

which is in fact the formulation of a jump provided in (32).

APPENDIX B

Proof of Proposition 1.

Proof. As in Eaton and Gersovitz (1981) it is easy to show that the value of not defaulting $\hat{V}^{ND}(\hat{b},ND,S)$ is continuous and strictly decreasing \hat{b} , while the value of defaulting $\hat{V}^D(\hat{b},ND,S)$ is independent on \hat{b} . If $m^*(S)$ represents endogenous borrowing constraints then $\hat{V}^{ND}(m^*(S),ND,S) \leq \hat{V}^D(m^*(S),ND,S)$, because otherwise there would exist a leverage $\hat{b}=m^*(S)+\epsilon$, with $\epsilon>0$, such that $\hat{V}^{ND}(\hat{b}+\epsilon,ND,S)>\hat{V}^D(\hat{b}+\epsilon,ND,S)$, a contradiction to the definition of endogenous borrowing constraints. Since borrowing constraint are sustainable only if $\hat{V}^{ND} \geq \hat{V}^D$, we conclude that if $m^*(S)$ is endogenous then (24) holds. Now assume that (24) holds, we want to prove that $m^*(S)$ is endogenous. Again, by strict monotonicity of \hat{V}^{ND} in \hat{b} and independence of \hat{V}^D on \hat{b} , we have $\hat{V}^{ND}(\hat{b},ND,S)<\hat{V}^D(1,\hat{b},ND,S)$ for all $\hat{b}>\hat{m}^*(S)$, so that $m^*(S)$ is endogenous.

APPENDIX C

This section derives the differential equations governing the evolution of the marginal product of capital r^k , of the aggregate capital K and of the fraction ϕ of aggregate capital allocated to households in the default state.

Evolution of r^k . From (2) we have

$$\dot{w} = (1+\gamma)(w-\underline{w}+\gamma)\frac{\dot{H}}{H} \tag{34}$$

Aggregating k and h across households in (19) gives

$$\frac{\dot{H}}{H} = \frac{\dot{K}}{K} - \frac{1}{\alpha} \frac{\dot{w}}{w} \tag{35}$$

and from (4)

$$\frac{\dot{r}^k}{r^k} = -\frac{1-\alpha}{\alpha} \frac{\dot{w}}{w} \tag{36}$$

Substituting (34) into (35) and then into (36) gives (22), where

$$a(r^k) = \frac{(1-\alpha)(1+\gamma)(w-\underline{w}+\gamma)}{\alpha w + (1+\gamma)(w-\underline{w}+\gamma)}$$

Evolution of K. At discretized intervals of length ϵ we have,

$$K_{t+\epsilon} = (1 - \phi_t) K_t e^{\int_0^{\epsilon} g_{t+\tau} d\tau} + \phi_t K_t \left[e^{-\theta \epsilon} e^{\int_0^{\epsilon} g_{t+\tau}^d d\tau} + \int_0^{\epsilon} \frac{e^{\int_0^{\tau} g_{t+\tau}^d dT + \int_{\tau}^{\epsilon} g_{t+\tau} dT}}{1 - m_{t+\tau}} \theta e^{-\theta \tau} d\tau \right]$$

which gives

$$K_{t+\epsilon} = K_t[(1 - \phi_t)(1 + g_t \epsilon) + \phi_t \left[1 + (g_t^d - \theta)\epsilon + \frac{\theta}{1 - m_t} \epsilon \right] + o(\epsilon)$$

Taking the limit for $\epsilon \to 0$ we obtain (38).

Evolution of ϕ At discretized intervals of length ϵ we have

$$1 - \phi_{t+\epsilon} = \frac{K_{t+\epsilon} - \phi_t K_t e^{-\theta \epsilon} e^{\int_0^{\epsilon} g_{t+\tau}^d d\tau}}{K_{t+\epsilon}}$$
$$\phi_{t+\epsilon} = \phi_t \frac{e^{-\theta \epsilon + \int_0^{\epsilon} g_{t+\tau}^d d\tau}}{e^{\int_0^{\epsilon} G_{t+\tau}^d d\tau}}$$
$$\phi_{t+\epsilon} = \phi_t [1 + (g_t^d - \theta - G_t)\epsilon] + o(\epsilon)$$

from which we get (39).

APPENDIX D

Proof of Proposition 3.

I will prove that, for any realization of \tilde{t} , and for $z \in \{BB, CC\}$ the optimal consumption paths $\{c_t^{*z}\}$, respectively in the boom-bust and in the capital control equilibrium, satisfy $c_t^{*BB} > c_t^{*CC}$ for any t > 0. Take any initial $\hat{b}_0 \leq m^{CC}(\underline{w}) = m_+^{*CC}(\underline{w})$. In the boom-bust equilibrium the household optimally chooses a leverage jump to $m^{*BB}(\underline{w})$ so that capital jumps from k_0 to $k_+ = \frac{1-\dot{b}_0}{1-m^{*BB}(w)}$. Consumption at time zero is $c_0^* = \hat{c}_0^{*BB} k_+ = \rho [1 - m^{*BB}(\underline{w})] k_+ = \rho (1 - \hat{b}_0)$. From time zero to the turning point consumption grows at the rate $G^{*BB} = \frac{r^k(\underline{w}) - \delta - \rho}{1 - (1 - \eta) m^{*BB}(\underline{w})}$. Similarly, in the CC equilibrium the leverage jumps to m^{CC} , consumption at time zero is again c_0^* , and consumption grows at rate $G^{*CC} = \frac{r^k(\underline{w}) - \delta - \rho}{1 - m^{CC}(\underline{w})}$. Since $\hat{V}^{ND}_{CC}(m^{CC}, ND, \underline{w}) > \hat{V}^{D}_{CC}(m^{CC}, ND, \underline{w})$, we can find msuch that $m_+^{*CC} < m < m^{*BB}$ and satisfying $\log \hat{c}^{*CC} + \frac{G^{*CC}}{\rho} = \log \log c^{*D} + \frac{g^{*D}}{\rho} + \frac{\theta}{\rho} \log \frac{1}{1-m}$. We know that $\log \hat{c}^{*BB} + \frac{G^{*BB}}{\rho} = \log \hat{c}^{*D} + \frac{g^{*D}}{\rho} + \frac{\theta}{\rho} \log \frac{1}{1-m^{*BB}}$. Since $\hat{c}^{*BB} < \hat{c}^{*CC}$, it must be the case that $G^{*BB} > G^{*CC}$. The time \tilde{t}^z of the turning point for the equilibrium $z = \{BB, CC\}$ is $ilde{t}^z=rac{\log ar{H}-\log H_0}{G^{*z}}$ and the household's capital stocks at the turning points are $k_{\tilde{t}^{BB}} = e^{\log \bar{H} - \log H_0} \frac{1 - \hat{b}_0}{1 - m^{*BB}(\underline{w})}$ and $k_{\tilde{t}^{CC}} = e^{\log \bar{H} - \log H_0} \frac{1 - \hat{b}_0}{1 - m^{CC}(\underline{w})}$. Notice that $k_{\tilde{t}^{BB}} > k_{\tilde{t}^{CC}}$. Without loss of generality assume that the household defaults at the turning point also in the CC equilibrium (the no-default choice would gives the same utility). For the two equilibria z, let's compare the value of the consumption streams $\{c_{T^z(\tau)}^{*D}\}_{\tau=0}^{\infty}$ at any $T^z(\tau)=\tilde{t}^z+\tau$, where $\tau>0$ is the time elapsed since $ilde{t}^z$. For any au>0 the marginal return to capital at time $T^z(au)$ in the two equilibria satisfies $r_{T^{BB}}^{k,BB}>r_{T^{CC}}^{k,CC}$. This is because at any state the growth rate of capital $G^{*z}(S)$ is strictly bigger in the CC state, $G_K^{*BB}(S) = [1 - \xi(S)]r^k(S) - \delta - \rho < G_K^{*CC} = \frac{r^k(S) - \delta - \rho}{1 - m^{*CC}(S)}$. Therefore for any $\tau > 0$, the growth rate of the household's capital in equilibrium z is such that $g_{T^{BB}(\tau)}^{*D} > g_{T^{CC}(\tau)}^{*D}$. Given that $k_{\tilde{t}^{BB}} > k_{\tilde{t}^{CC}}$ we conclude that $k_{T^{BB}(\tau)} > k_{T^{CC}(\tau)}$ for any $\tau \geq 0$. By (30) we then have $c_{T^{BB}(\tau)}^{*D} > c_{T^{CC}(\tau)}^{*D}$ for any $\tau \geq 0$. In conclusion, consumption in the BB equilibrium is strictly higher than that in the CC equilibrium at any time, implying that the BB equilibrium provides strictly higher utility.

APPENDIX E

Proof of Proposition 2.

Step 1: At states where $m^*(S)$ binds, derive a system of differential equations characterizing $m^*(S)$. At these states where $b^* = m^*$, equations (24)-(33) together imply ¹⁷(26). The right-hand side of (26) is in part obtained using (33), and incorporates the value $log \frac{1}{1-m^*}$ of the (detrended) jump (see also (32)) in the capital stock when the household re-enters the financial market with $\hat{b} = 0$ and

¹⁷Equation (24) and the optimality of a binding borrowing constrain imply that $\frac{d\hat{V}^D(m^*,S)}{dt} = \frac{d\hat{V}^{ND}(m^*,S)}{dt}$ or, equivalently, $\hat{V}^D_S \dot{S} = \hat{V}^{ND}_b \dot{m} + \hat{V}^{ND}_S \dot{S}$.

immediately follows the optimal policy $\hat{b}^* = m^*$.

Taking the first order condition for \hat{V}^j with respect to consumption and capital growth, we obtain equations (27)-(30). Recall that after the turning point $\pi^*(S) = 0$. Substituting (27)-(30) into (26) we obtain the following differential equation

$$\dot{m} = -(1 - m^*)(\rho + \theta)\log(1 - m^*) - m^*[(1 - \xi)r^k - \delta - \rho] - \xi r^k$$
(37)

The evolution of the marginal product of capital r^k after the turning point is given by (22), where the growth rate of aggregate capital G_K^* is now a weighted average of the growth rate of the capital of households in the default and in the non default state. In particular,

$$G_K^* = (1 - \phi^*)g^* + \phi^* \left(g^{*D} + \theta \frac{m^*}{1 - m^*}\right)$$
(38)

with the weight ϕ^* representing the fraction of aggregate capital owned by households in the default state. The evolution of ϕ is given by 18 ,

$$\dot{\phi}^* = -\phi^* (\theta + G_K^* - g^{*D}) \tag{39}$$

Equations (22), (37), (38) define a system of three first order differential equations in the variables m^* , r^k , ϕ for the equilibrium in the second stage of growth. The initial condition for r^k must be $r(\underline{w})$ for any equilibrium, while for ϕ it is $\phi = 1$ in a boom-bust equilibrium and $\phi = 0$ in a smooth equilibrium.

Step 2. Define an upper bound m_t^L for m_t^* at any $t > \tilde{t}$. From (37) we can write $\dot{m} = f(m; r^k)$. Condition (7) guarantees that for any $r^k \leq r^k(\underline{w})$ there are two solutions $m^L(r^k), m^H(r^k)$ to $f(m; r^k) = 0$, with $0 \leq m^L < m^H < 1$. In fact, $f(0, r_0) \leq 0$ and $f(1; r^k) = -(r^k - \delta - \rho) < 0$. Moreover, for $r^k(\underline{w}) < \frac{2\rho + \delta + \theta}{1 - \xi(\underline{w})}$ the function f has a unique maximum in the interval $m \in [0, 1]$, and for $r^k(\underline{w}) < 2\rho + \delta + \theta$ the function is strictly positive at such maximum. We conclude that under (7) the function f as an inverted-U shape and that f > 0 for $m \in (m_L, m_H)$ and $f \leq 0$ otherwise. By the assumption $\xi'(w) \leq 0$, the cost ξ decreases in r^k and thus it is easy to show that f increases in r^k . Therefore, as $r^k \downarrow \rho + \delta$ monotonically after the turning point we have $m^H(r^k) \uparrow 1$ monotonically and $m^L(r^k)$ decreases monotonically. It follows that any solution to the system of differential equations must have an initial leverage $m_+ \leq m^L(r^k(\underline{w}))$, because any other leverage $m_+ > m^L(r^k(\underline{w}))$ would lead to an increasing path $m \to 1$ (this cannot be a solution since $\hat{c}^* = 0$ for m = 1).

Step 3. Prove the existence of a solution to the system of differential equations. Define $r_0 = r^k(\underline{w})$ and choose any $\phi_0 \in [0,1]$. I show that the system (22), (37), (39) has a solution for the given initial conditions r_0 , ϕ_0 . Write the system as $\dot{y} = z(y)$ with $y = (m, r^k, \phi)$ and let $y_n(y)$ and $z_n(y)$ be the n-th element in the vector $y_n(y)$ and z(y) respectively. Define

$$Y = \{(m, r^k, \phi) | 0 \le m \le m^L(r_0), 0 \le r^k \le r_0, 0 \le \phi \le 1\}$$

¹⁸Appendix C shows how (38) and (39) are obtained.

For p>0 and small, denote with B(y;p) the open ball centered at y with radius p and define \bar{Y}_0 as

$$\bar{Y}_0 = \bigcup_{y \in Y} B(y, p)$$

It is easy to show that there exists a constant L > 0

$$|z_n(y)| \le L \quad \forall y \in \bar{Y}_0$$

with n = 1, 2, 3. Moreover, call $J_{i,j}(y)$ the typical element of the Ha Jacobian matrix of z(y) at any differentiable point y. We can show that there is a constant $L_1 > 0$ such that

$$|J_{i,j}(y)| \le L_1 \quad \forall y \in \bar{Y}_0$$

i = 1, 2, 3, j = 1, 2, 3. Then the following Lipschitz condition holds

$$\sum_{n} |z_n(y) - z_n(x)| \le L_1 \sum_{n} |y_n - x_n|$$

for any pair $y, x \in \bar{Y}_0$. Define the constant $T_1 = \frac{p}{L}$. General arguments on the existence of local solutions $T_1 = \frac{p}{L}$ solutions for any $T_2 = \frac{p}{L}$ one continuous solution $T_3 = \frac{p}{L}$ solutions $T_3 = \frac{p}{L}$ so $T_3 = \frac{p}{L}$ solutions $T_3 = \frac{p}{L}$ so $T_3 = \frac{p}{L}$ solutions $T_3 = \frac{p}{L}$ so $T_3 = \frac{p}$

$$y^*(0) = y$$
$$|y_n^*(\tau) - y_n^*(0)| \le p \quad 0 \le \tau \le T_1$$

 $n=1,2,3. \text{ Let } F_n(y^*(0))=y_n^*(T_1) \text{ be the continuous function that maps the initial condition } y^*(0) \text{ to the n-th component of the final value } y^*(T_1). \text{ Define the set } M_0=[0,m^L(r_0)] \text{ and choose initial states } \underline{y}^{0*}(0)=(0,r_0,\phi_0) \text{ and } \overline{y}^{0*}(0)=(m^L(r_0),r_0,\phi_0). \text{ Notice that } \underline{y}^{0*}(0), \overline{y}^{0*}(0)\in Y \text{ and that } z_1(\underline{y}^{0*}(0))<0, z_1(\overline{y}^{0*}(0))\geq 0. \text{ Our discussion in Step 1 about the shape of } f \text{ then implies } F_1(\underline{y}^{0*}(0))<0 \text{ and } F_1^1(\overline{y}^{0*}(0))>m^L(r_0). \text{ By continuity of } F \text{ there exits a closed interval } M_1=[\underline{m}_1,\overline{m}_1]\subset M_0 \text{ such that } F_1(m,r_0,\phi_0)\in M_0 \ \forall m\in M_1, \text{ and } F_1(\overline{y}^{1*}(0))=m^L(r_0) \text{ and } F_1(\underline{y}^{1*}(0))=0 \text{ for initial conditions } \overline{y}^{1*}(0)=(\overline{m}_1,r_0,\phi_0), \underline{y}^{1*}(0)=(\underline{m}_1,r_0,\phi_0). \text{ At any } \tau\in[0,T_1] \text{ we automatically have } y_2^*(\tau)\in[\rho+\delta,r_0] \text{ and } y_3^*(\tau)\in[0,1] \text{ for any } y_1^*(0)\in M_1. \text{ This can be easily seen by inspecting (22) and (39) and recalling that } G_K(r^k=\rho+\delta)=0 \text{ and } y_1^*(\tau)\in[0,m^L(r_0)], \forall \tau\in[0,T_1] \text{ and } \forall y_0^*(0)\in M_1.$

The procedure in Step 2 can be iterated. Define the set \bar{Y}_{T_1} as

$$\bar{Y}_{T_1} = \{y | y = F(y^*(0)), y^*(0) = (m, r_0, \phi_0), m \in M_1\}$$

Define $T_2 = T_1 + \frac{p}{L}$. Since $\bar{Y}_{T_1} \subset \bar{Y}_0$, we then know that, for any $y \in Y_{T_1}$ there exists a unique solution $y^*(\tau)$ with $\tau \in [T_1, T_2]$ to system of differential equations such that $y^*(T_1) = y$. In this way we have constructed a solution $y^*(\tau)$ with $\tau \in [0, T_2]$ for any initial $y^*(0) = (m, r_0, \phi)$, $m \in M_1$. Clearly, for any such solution we have $y^*(T_2) = F(F(y^*(0)))$. Again, we can construct an interval $M_2 = [\underline{m}_2, \bar{m}_2] \subset M_1$ such that $F_1(F(m, r_0, \phi_0)) \in M_0 \ \forall m \in M_2$, and $F_1(F(\bar{y}^{2*}(0))) = m^L(r_0)$ and $F_1(F(\underline{y}^{2*}(0))) = 0$ for initial conditions $\bar{y}^{2*}(0) = (\bar{m}_2, r_0, \phi_0)$, $\underline{y}^{2*}(0) = (\underline{m}_2, r_0, \phi_0)$. Proceeding in this way we construct a sequence $M_0 \supseteq M_1 \supseteq M_2 \supseteq \dots$ of nested, non-empty closed sets. Choose any $N = 1, 2, \dots$, then any $m \in M_{N+1}$ gives a valid initial condition $y^*(0) = (m, r_0, \phi_0)$

¹⁹See, for instance, Franklin (1954).

to which we associate a unique solution $y^*(\tau)$ to the system up to time $\tau = T_N$ such that $y_1^*(T_N) \in [0, m^L(r_0)]$. By the finite intersection property we conclude that

$$M_+ \equiv \bigcap_{N=1}^{\infty} M_N \neq \emptyset$$

Any $m_+^* \in M_+$ gives an initial condition $y^*(0) = (m_+^*, r_0, \phi_0)$ and a corresponding solution $y^*(\tau)$ for $\tau \geq 0$ to the system of differential equations.

Step 4. Show that $m_+(\underline{w}) < m^L(r_0)$ I show that for any valid initial condition $m^*(0) = m_+^*$, it must be that $m_+^* < m^L(r_0)$. By Step 1 we already know that $m_+^* \le m^L(r_0)$. Suppose, by contradiction, that $m_+^* = m^L(r_0)$. Using (37) we find

$$\ddot{m}^*(0) = -\dot{r}^k(0)[m_+^* + \xi(0)(1 - m_+^*)] - \dot{\xi}(0)r^k(0)(1 - m_+^*) > 0$$

Therefore, if $m_+^* = m^L(r_0)$ we have $\dot{m}^*(0) = 0$ and $\ddot{m}^*(0) > 0$, implying that $m^*(\tau)$ is strictly increasing in a neighborhood of $\tau = 0$, which contradicts $m^*(\tau) \leq m^L(r_0)$ for all τ .

Step 5. Derive the endogenous borrowing constraint $m^*(\underline{w})$ before the turning point and and show that $m^*(\underline{w}) > m_+^*(\underline{w})$. Any equilibrium with endogenous borrowing constraint can be characterized by the three constants $m^*(\underline{w})$, ϕ , m_+^{ϕ} with $m^*(\underline{w}) > m_+^{\phi}$. The balanced growth before the turning point is given by

$$G_{K,\phi} = (1 - \phi) \frac{r_0 - \delta - \rho}{1 - m_{\perp}^{\phi}} + \phi \frac{r_0 - \delta - \rho - \pi_{\phi} m^*}{1 - m^*}$$

for an arrival rate $\pi_{\phi} = \eta G_{K,\phi}$. To construct the equilibrium values m^* , ϕ and m_+^{ϕ} it is enough to compare the values of the following five strategies in the first stage: a) given a leverage m^* , have the leverage first jump to, and then remain constant at m_+^{ϕ} , b) keep the constant leverage m^* c) default and, after readmission to the financial market, keep a leverage m_+^{ϕ} , d) default, jump to m^* after regaining admission to the financial market, instantaneously default and keep repeating the cycle e) keep a constant leverage m_+^{ϕ} . Call the values corresponding to the strategies a)-e), respectively, $V_{m_+^{\phi},\phi}^{ND}(m^*)$, $V_{m_+^{\phi},\phi}^{ND}(m^*)$, $V_{m_+^{\phi},\phi}^{ND}(m^*)$. Since the borrowing constraint is endogenous after the turning point, all the strategies above yield the same value $V_{TP,\phi}$ at the turning point (the household's value at the turning point is independent on her default choice). We have,

$$V_{m_{+}^{\phi},\phi}^{ND}(m^{*}) = V_{\phi}^{ND}(m_{+}^{\phi}) - \frac{1}{\rho} \log \frac{1 - m_{+}^{\phi}}{1 - m^{*}}$$

$$\tag{40}$$

$$(\rho + \pi_{\phi} + \theta)V_{m^*,\phi}^D = \log \hat{c}^D + \frac{g^D}{\rho} + \theta V_{m^*,\phi}^D + \frac{\theta}{\rho} \log \frac{1}{1 - m^*} + \pi_{\phi} V_{TP,\phi}$$
 (41)

$$(\rho + \pi_{\phi} + \theta)V_{m_{+},\phi}^{D} = \log \hat{c}^{D} + \frac{g^{D}}{\rho} + \theta V_{m_{+},\phi}^{D} + \frac{\theta}{\rho} \log \frac{1}{1 - m_{\perp}^{\phi}} + \pi_{\phi} V_{TP,\phi}$$
(42)

$$(\rho + \pi_{\phi})V_{\phi}^{ND}(\hat{b}_{1}) = \log \hat{c} + \frac{g}{\rho} + \pi_{\phi}V_{TP,\phi}$$
(43)

with \hat{c} , g, \hat{c}^D , g^D as in (29)-(28). Define $\hat{b}_{\phi} > m_+^{\phi}$ the unique value solving

$$V_{m_{+}^{\phi},\phi}^{ND}(\hat{b}_{\phi}) = V_{m_{+}^{\phi},\phi}^{D} \tag{44}$$

We will start guessing that $m^* = \hat{b}_{\phi}$. In this case, equations (44)-(42) imply that,

$$V_{m_{+}^{\phi},\phi}^{ND}(m^{*}) = V_{m_{+}^{\phi},\phi}^{D} = V_{m^{*},\phi}^{D}$$

Therefore, any household with leverage $\hat{b} > m^*$ is always better-off by defaulting, as required by the definition of endogenous borrowing contraint. A households prefers to keep the leverage m^* , and pay a default premium, rather than jump down to m_+^{ϕ} and pay no premium if and only only if

$$V_{m^{\phi},\phi}^{ND}(m^*) \ge V_{\phi}^{ND}(m^*)$$
 (45)

If (45) holds for $\phi=0$ then we have found the endogenous borrowing constraint before the turning point in a smooth equilibrium. If this is not the case, then condition (45) might hold with equality for some $\phi\in(0,1]$. In this case we have found the endogenous borrowing constraint in an equilibrium where, before the turning point, a constant fraction ϕ of capital is allocated to households with leverage m^* . Notice that households can indifferently jump between the leverages m^*_+ and m^* . The final possibility is that (45) does not hold for any $\phi\in[0,1]$, and we have to make another guess for $m^*>\hat{b}_1$. Fix $\phi=1$ and notice that for $m^*\geq\hat{b}_1$,

$$\rho \left[V_1^{ND}(m^*) - V_{m^*,1}^D \right] = (\rho + \theta) \log(1 - m^*) + \frac{m^*}{1 - m^*} [r_0 - \delta - \rho - \pi_1 m] + \xi(\underline{w}) r_0$$

where we have $\pi_1=\eta \frac{r_0-\delta-\rho}{1-(1-\eta)m^*}$. It is easy to show that $V_1^{ND}(m^*)-V_{m^*,1}^D<0$ for m^* sufficiently close to one, while, since (45) does not hold, $V_1^{ND}(m^*)-V_{m^*,1}^D>0$ for $m^*=\hat{b}_1$. Hence, by continuity, there exists a $m^*>\hat{b}_1$ such that $V_1^{ND}(m^*)-V_{m^*,1}^D=0$, i.e. (24) holds. We have found an endogenous borrowing constraint before the turning point of a boom-bust equilibrium. By Step 4 we have $m_+^*< m^L(r_0)$ and thus $V_{m_+^\phi}^{ND}(m_+^\phi)>V_{m_+^\phi,\phi}^D$. Therefore $\hat{b}_\phi>m_+^\phi$ in (44), and thus $m^*\geq b_\phi>m_+^\phi$ for any $\phi\in[0,1]$.

Step 6. Show that bounds η , $\bar{\eta}$ exist. Set $\phi = 1$ and notice that

$$V_1^{ND}(m) - V_{m,1}^D \to f(m, r_0)$$
 for $\eta \to 0$

where convergence is pointwise and f was defined in Step 1. By continuity, for any η sufficiently small, there is an endogenous borrowing constraint m^* satisfying $V_1^{ND}(m^*) = V_{m,1}^D$ and arbitrarily close to $m^H(r_0)$. Since $m^H(r_0) > m_+^1$ we have constructed $m^*(\underline{w})$ in a boom bust equilibrium. Finally, set $\phi = 0$ and take η arbitrarily large. No household would choose an equilibrium leverage strictly greater than m_+^0 , because the default premium $\pi_0 = \eta G_{K,0}$ would be arbitrarily large. It follow that for any η large enough only a smooth equilibrium exists.