Monetary Policy Transmission Mechanisms in Pacific Island Countries

Paper presented at the 25th Meeting of South Pacific Central Banks Governors Wellington, New Zealand, 2–3 December 2010

November, 2010

The views expressed in this paper are those of the authors and do not necessarily represent those of the IMF or IMF policy.

Monetary Policy Transmission Mechanisms in Pacific Island Countries¹

2

I. Introduction

- 1. The recent global financial crisis has tested the effectiveness of monetary policy transmission mechanisms in Pacific island countries (PICs).² At the onset of the crisis, monetary policy remained tight in a number of countries, reflecting the overriding priority of protecting foreign reserves and keeping inflation under control. However, as the effects of the crisis intensified, central banks began to loosen their policy stance in order to maintain a flow of credit to productive sectors and ease pressures on existing borrowers, with an explicit objective to lower interest rates. The policy stance was eased through lowering policy rates (Fiji and Samoa), ceasing sale of government and central bank paper into the market (Samoa and Tonga), lowering reserve requirements (Tonga, Fiji, and Vanuatu) and exchange rate devaluation or depreciation (Fiji and Solomon Islands). Despite these efforts, however, there have been limited reductions in bank lending rates and the growth of private credit has been anemic. These sluggish responses have raised a key question about the effectiveness of monetary policy transmission mechanisms in PICs.
- 2. PICs are susceptible to external shocks and effective monetary policy is a key tool to maintain macroeconomic stability. As most countries in the region maintain a fixed exchange rate regime, the burden of addressing the impact of exogenous shocks falls most heavily on monetary and fiscal policies. Because of limited capital flows, monetary policy enjoys a certain degree of freedom despite the fixed exchange rate regimes. However, if monetary policy transmission is indeed muted and the prospects for improvement in the short run are limited, effective macroeconomic management will require an appropriate mix of monetary, fiscal and exchange rate policies. In particular, monetary policy should be closely coordinated with fiscal policy to achieve the desired impact. Meanwhile, the fixed exchange rate regimes should not preclude considerations to introduce some flexibility to increase the role of the exchange rate in absorbing external shocks and to provide additional freedom for monetary policy.
- 3. The aim of this paper is to provide an assessment of monetary policy transmission mechanisms in PICs and explore options for an appropriate mix of macroeconomic policies. The paper is structured as follows. The next section reviews the key objectives of monetary policy and how it is conducted in PICs. This is followed in Section III by an empirical assessment of monetary policy transmission mechanisms,

¹ Prepared by Yongzheng Yang, Matt Davies, Shengzu Wang, Jonathan Dunn, and Yiqun Wu. The authors wish to thank Ray Brooks, Tubagus Feridhanusetyawan, Tarhan Feyzioglu, Simon Gray, Joji Ide, Papa N'Diaye, Runchana Pongsaparn, and Daranee Saeju for their helpful comments on an earlier version of the paper.

٠

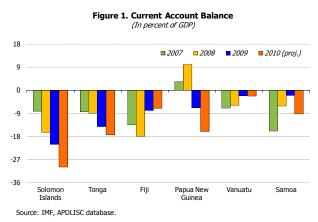
² Discussions in this paper cover six PICs that have their own currencies: Fiji, Papua New Guinea (PNG), Solomon Islands, Samoa, Tonga, and Vanuatu.

focusing on the responses of market interest rates and private sector credit growth to policy rates. Section IV examines the structural constraints on monetary policy transmission and identifies areas of reform that could foster financial market development in the long run, and Section V discusses the role of monetary and fiscal policy coordination as well as of exchange rate flexibility. Section VI concludes with some policy implications.

II. MONETARY POLICY OBJECTIVES AND OPERATIONS

4. Monetary policy is primarily aimed at preserving international reserves in the context of fixed exchange rate arrangements in most PICs (Table 1). Countries in

the region have small open economies that are subject to frequent internal and external shocks. Maintaining an adequate level of foreign reserves is therefore essential to allowing their economies to weather such shocks. With a narrow export base and the need to import most manufactured goods, food and fuel, trade balances are generally in deficit. Although most countries enjoy a surplus on the services and income accounts due to



tourism and remittances, current account deficits are often very high (Figure 1). Capital inflows—both private and official that are needed to offset the current account deficits—are volatile. Monetary policy therefore needs to be vigilant to contain import demand—speculative capital inflows are not a significant issue in PICs at the moment, but could become an issue given ample global liquidity.

5. Maintaining price stability is also a key objective, as is preserving financial sector stability in some countries. While managing aggregate demand is the key focus in maintaining price stability, movements in world commodity prices and domestic supply conditions, mainly in agriculture, often play a dominant role in determining inflation outcomes in PICs. This highlights the importance of monetary policy not only in mitigating the direct impact of exogenous shocks, but also in preventing their second-round effects on inflation with support of other policies (e.g., through restraint on public sector wage bills). Information and analysis of such effects are often lacking, and policy makers therefore have to take decisions based on judgment and with the knowledge that monetary policy actions to influence domestic demand often have limited impact on headline inflation and their longer-term impact is subject to considerable uncertainty. The role of monetary policy in maintaining financial sector stability is mainly reflected in combating high inflation and non-performing loans by avoiding excessive money and

credit expansion. Other policy tools that central banks use to ensure financial sector stability are prudential regulation and supervision.³

Table 1. Monetary Policy Frameworks in PICs

Country	Monetary Objectives	Monetary target	Monetary Instruments	Exchange Rate Regime
Fiji	Promote monetary stability and a sound financial structure; foster credit and exchange conditions conducive to the orderly and balanced economic development.	Broad money (M2)	Open market operations; discount windows; reserve requirements; policy rate	Pegged to a basket (USD, AUD, Euro, etc.)
PNG	Achieve and maintain price stability and financial system stability, and promote macroeconomic stability and economic growth.	Broad money (M3)	Open market operations; discount windows; policy rate	Float
Samoa	Promote sustainable real economic growth by maintaining price stability and international reserves viability.	Broad money (M2)	Open market operations	Pegged to a basket within a ±2 percent band. (NZL, AUS, US, EURO)
Solomon Islands	Promote monetary stability and a sound financial structure; foster financial conditions conducive to orderly and balanced development.	Broad money (M3)	Liquid asset requirement; foreign exchange surrender	De facto peg to the US dollar
Tonga	Maintain internal and external monetary stability; promote a sound and efficient financial system; support macroeconomic stability and economic growth.	Broad money (M2)	Reserve requirements; direct limits on credit growth; Open market operations	Pegged to a basket with monthly adjustment band of up to 5 percent.
Vanuatu	Maintain low and stable inflation rate and maintain a sufficient level of official foreign exchange reserves.	Broad money (M2)	Statutory reserve deposits; Open market operations; rediscount rate	Adjustable peg, linked to an undisclosed transactions- weighted basket of currencies.

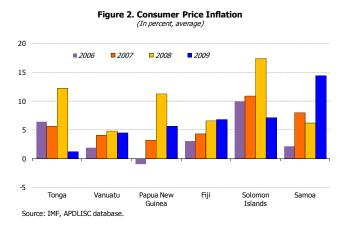
Source: Authors' compilation.

³ Recent research has highlighted the importance of effective prudential supervision—as well as better regulation—in maintaining financial sector stability. In drawing lesions from the global financial crisis, Viñals and Fletcher (2010) argue that good supervision is "intrusive, skeptical, proactive, comprehensive, adaptive, and conclusive."

6. **Most central banks in the region explicitly include promotion of growth in their monetary policy objectives.** Indeed, most do react to threats to growth by loosening monetary policy, as shown during the recent global financial crisis. It is widely recognized that with a small and narrow base of domestic production, the effects of monetary policy on domestic supply are generally weak and credit growth often translates largely into raising import demand with limited pass through into the domestic economy. Thus, the effectiveness of monetary policy in managing domestic supply and aggregate demand is often diminished because of limited capacity of domestic production and large external leakages.

7. Like in any other region, it is difficult to achieve these multiple objectives using monetary policy alone even if its transmission were strong. This difficulty was

made abundantly clear during the 2007-08 global food and fuel crisis. To arrest the rapid losses of foreign reserves as a result of rising import costs and to prevent inflation from getting out of control, countries needed to tighten monetary policy. Yet such tightening would have exacerbated falling liquidity in the economy and rising production costs. The limitation of monetary policy was also evident at the onset



of the global financial crisis. Despite declining external demand for exports (including tourism) and falling growth, some PICs were reluctant to ease monetary policy as inflation remained high (Figure 2) and international reserves were low. Exchange rate depreciation—which was not considered an option for most countries because of the fixed exchange rate regime—could have helped cushion the demand shock and contain import growth, though it would have had an adverse effect on inflation.⁴ A fiscal expansion—again not a viable option for some countries that entered the crisis with high public debt—would also have exacerbated the inflationary pressure, but it could at least be more targeted to help the segments of the society that were most affected by the crisis. The key point here is that in many circumstances monetary policy cannot achieve one objective (e.g., stimulating growth) without possibly undermining others (e.g., controlling inflation and preserving reserves).

8. All six PICs under examination conduct their monetary policy through various money-targeting frameworks (Table 1). Central banks in the region typically target some broad money aggregates such as M2, with a view to ensuring adequate credit growth and a healthy level of foreign reserves. Policy instruments for achieving money targets include policy rates, open market operations (OMO), central bank discount

⁴ Nevertheless, Fiji did decide to devalue its currency by 20 percent in April 2009 to arrest declining foreign reserves.

6

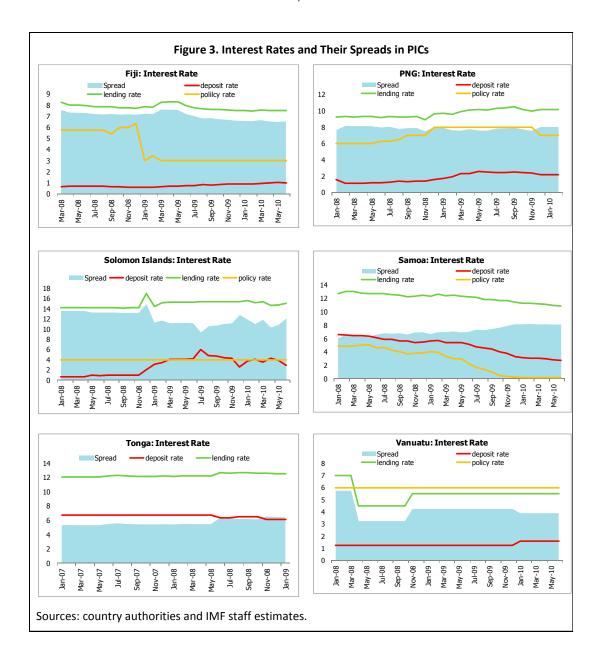
windows, reserve requirements, moral persuasion, and sometimes administrative measures (e.g., interest rate/spread and credit controls). Countries are making efforts to move away from administrative measures to market-based instruments. A key policy challenge is to make these market-based instruments more effective in the broad macroeconomic policy context (an issue discussed in Section IV below).

III. EMPIRICAL EVIDENCE ON MONETARY PASS-THROUGH

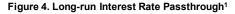
- 9. Interest rate movements have been used as the key indicator to gauge the effectiveness of monetary policy transmission in PICs. As noted earlier, the lack of response of market interest rates to central bank policy changes during the crisis has been a major source of frustration. It had been hoped that changes in central bank policy rates would translate into commensurate movements in commercial banks' lending and deposit rates and the amounts of credit to the private sector would increase, boosting economic activity. Given this background, our assessment of monetary policy transmission begins with the assessment of the role of policy rates.
- 10. The pass-through of policy rates to commercial bank interest rates indeed appears to be low and varies across PICs (Figure 3). While in PNG and Vanuatu commercial banks' deposit and lending rates do seem to respond to changes in policy rates, such a response is hardly discernable in Fiji, Solomon Islands, and Tonga. The low response in the latter group of countries is hardly surprising given that their policy rates do not change very often, indicating either an inactive interest rate policy or the presence of some other policy measures that may have been taken as substitutes for interest rate policies. Indeed, in the case of Fiji, for example, the Reserve Bank of Fiji introduced in early 2009 administrative measures to push down lending rates by setting an interest rate ceiling at the end-2008 level and imposing an allowable interest rate spread of 4 percent. While interest rate spreads have fallen somewhat in Fiji and Vanuatu, they have not changed much, or have even increased, in other PICs. It is worth noting that interest rate spreads in PICs are broadly comparable to those observed in Caribbean countries and their recent developments have followed a similar path (PFTAC, 2010).⁵

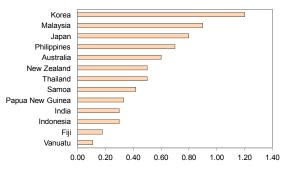
⁵ PFTAC (2010) also shows, based on prudential data, that profitability of PIC banks from interest operations does not appear to be out of line with international norms, though overall profitability is higher than comparable regions when all sources of bank income are considered.

-



that interest rate pass-through in PICs is generally low (see the appendix). Based on an Autoregressive Distributed Lags model using monthly data over the period 2001-10, the estimated long-run interest rate pass-through—defined as the percentage point change in commercial banks' lending rates divided by the percentage point change in central bank policy rates—ranges from 0.1 in Vanuatu to



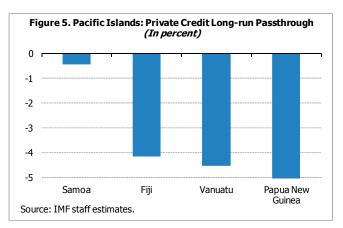


Source: IMF staff calculations. Note: Not available for Solomon Islands and Tonga due to data limiations.

0.5 in Samoa (Figure 4).6 Although it is not surprising that pass-through in PICs is lower than that in larger Asia-Pacific countries, its absolute levels indeed indicate limited influence of central bank policy rates over commercial bank lending rates in some countries. The analysis also shows that PNG and Samoa have much higher pass-through than Fiji and Vanuatu. This is primarily because PNG and Samoa's policy rates are more directly linked to money market rates (rates on central bank securities and government paper) and are more actively used to signal the policy stance, as measured by the frequency of change in policy rates (see Figure 3).8 This highlights the importance of a well developed money market through which policy rates can directly affect liquidity conditions.

12. Compared with interest-rate pass-through, the response of private sector credit to policy rate changes is more significant. A similar econometric analysis (see

the appendix) shows that for each percentage point change in policy rates, the growth of private sector credit responds by a change of 4-5 percentage points in Fiji, PNG and Vanuatu and by only half a percentage point in Samoa (Figure 5). Such large variations of results may reflect different underlying economic circumstances (data could also be an issue). In the



case of Samoa, for instance, the limited response of credit growth could be the result of higher interest rate pass-through—competition forces commercial banks to lower lending rates but they are reluctant to increase lending when responding to lower policy rates, perhaps due to limited low-risk lending opportunities. In Fiji and Vanuatu, on the other hand, commercial banks respond by primarily increasing credit rather than lowering lending rates, while banks in PNG seem to respond by both reducing lending rates and

⁶ To the extent that policy rate changes are accompanied by other policy moves (such as changes in reserve requirements), the estimated pass-though would reflect the combined effects of all simultaneous policy changes. This also applies to the estimates of pass-through from policy rates to private sector credit (see next paragraph). Pass-through rates could not be estimated for Tonga (no policy rate) and Solomon Islands (no change in the policy rate over time).

⁷ The results for Fiji here seem to be consistent with the findings of Jayaraman and Choong (2009) that the most effective channel of monetary policy transmission is money supply. The low interest rate pass-through found here is also consistent with findings for developing countries in other regions. Dabla-Norris and Floerkemeier (2006), for instance, show that the interest channel of monetary policy transmission in Armenia is weak.

⁸ Given that short-term money market rates are probably more indicative of the monetary policy stance in PICs, it would have been useful to estimate their pass-through to lending rates and credit growth. However, data limitations precluded such estimation.

9

increasing credit. One possible reason that credit is generally more responsive than lending rates is that banks target risk-adjusted returns on their lending. For example, when funding costs are reduced as a result of policy easing, banks may be more willing to extend credit to customers with higher credit risk without lowering interest rates.⁹

13. Monetary policy transmission appears to have been even weaker during the global crisis than these long-term responses would suggest. Not only has the interest rate pass-through been generally low, but the response of private sector credit appears to have deviated from its long-run behavior. As shown in Figure 6, despite the easing of the policy stance the growth of private sector credit has slowed sharply in the wake of the global financial crisis—in the case of Solomon Islands and Tonga, growth turned negative in 2009. The slow credit growth has also been reflected in the rising levels of excess reserves held by commercial banks and their falling loan-to-deposit ratios in some countries. Nevertheless, the rising level of excess reserves and loan-to-deposit ratios do indicate that monetary policy in PICs has achieved an important objective—ensuring sufficient liquidity when economic activity is weak.

Private Sector Credit Private Sector Credit (Year-on-year Percentage Change) Fiii Papua New Guinea (Year-on-vear Percentage Change) Tonga Vanuatu ■2007 ■2008 ■2009 60 50 50 40 40 30 30 20 20 10 10 0 -10 Aug-09 Dec-09 Feb-10 Mar-10 Apr-10 Jan-10 Jun-09 Jul-09 Sep-09 Oct-09 Fiii PNG Samoa Solomon Tonga Vanuatu **Excess Reserves** Loan to Deposit Ratio (Index, Jan 2009=100) Samoa - Solomon Islands Vanuatu Tonga Vanuatu 700 130 600 120 500 110 100 300 90 200 80 60 Apr-10 Aug-09 Mar-10 Apr-10 Jan-10 Feb-10 Mar-10 May-10 May-09 Aug-09 Sep-09 Jun-10 Apr-09 Oct-09 Nov-09 Dec-09 Jun-09 Oct-09 Nov-09 Jun-09 Jul-09

Figure 6. Credit and Liquidity Indicators in PICs

Sources: country authorities and IMF staff calculations.

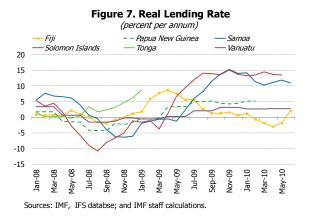
⁹ An examination of the effective lending rates or distribution of lending rates could shed light on this hypothesis, but data limitations preclude such an analysis at this stage.

9

14. The poor interest and credit responses to monetary policy during the crisis seem to reflect the weak state of regional economies as well as the broader **international environment.** The sharp slowdown in economic growth has undoubtedly reduced opportunities for profitable investments. On the supply side, even though central banks have signaled an easing of the monetary policy stance, it appears that commercial banks have been reluctant to lower lending rates or increase lending. This appears to be the case even in Samoa, where long-term interest pass-though is relatively high (Pongsaparn, 2010). The global financial crisis has made banks more risk-averse, resulting in tighter lending standards. This has occurred despite the fact that most banks in the region (mostly owned by Australian parents) have weathered the global financial crisis well. 10 Other factors have also played a role. In the case of Tonga, the slowdown of credit expansion was a reaction to high non-performing loans arising from a previous lending boom. In Fiji, exchange restrictions and intensified price controls in the wake of the crisis may have dampened the appetite for new investment and hence demand for credit. On the other hand, Vanuatu's strong credit expansion in 2008 and 2009 resulted from the opening of a branch by BRED Bank and ensuing competition in the banking sector.

15. Developments in real interest rates may have also dampened credit demand

during the crisis. As world food and fuel prices began to retreat in the second half of 2008, inflation fell quickly in most PICs, leading to sharp increase in real lending rates and keeping them at elevated levels in most countries (Figure 7). The sharp fall in Fiji's real lending rates since the second quarter of 2009 reflected the one-off increases of domestic prices in the wake of the April 2009 devaluation. Overall, real borrowing costs for business have



increased considerably during the crisis and this likely contributed to slow credit growth.

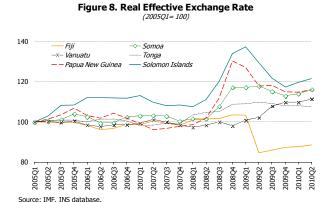
16. **Real exchange rate appreciation during the crisis may have also contributed to weak credit demand.** The appreciation was also a result of the pass-through to domestic markets of higher world food and fuel prices, although in the case of Solomon Islands the real exchange rate was on an appreciating trend well before world prices began to rise (Figure 8). The decline in world prices since mid-2008 has not brought real exchange rates back to their pre-crisis levels in PICs. The monetary easing to boost

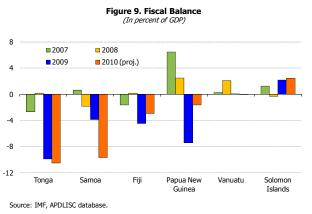
¹⁰ Parent banks in Australia also experienced slower credit growth after the crisis, especially to the corporate sector for similar reasons—tighter credit standards and some corporate deleveraging.

¹¹ Real lending rates were obtained by deflating nominal rates by the headline consumer price index. Ideally, a core inflation index should have been used, but such data are not available.

economic activity has therefore not been supported by real exchange rate movements, with Fiji being an exception. Fiji's April 2009 devaluation has led to a sharp real depreciation of the Fiji dollar since the second quarter of 2009, which has boosted tourism amid weak overall economic activity.

17. Fiscal policy was eased in most PICs during the crisis to support economic activity. Except Vanuatu (there the policy stance was neutral) and Solomon Islands (where the policy stance was tightened), all other PICs covered here loosened fiscal policy in 2009, and Tonga and Samoa continued to loosen in 2010 (Samoa's policy stance was largely driven by the need for post-Tsunami reconstruction) (Figure 9). At least part of the fiscal expansion has been financed domestically, but given weak private sector activity there was little risk of





crowding out and hence the fiscal expansion has most likely not contributed to the slow growth of private sector credit.

18. Macroeconomic policy developments during the crisis highlight the limitations of monetary policy in macroeconomic management without support of other policies. To be sure, the crisis experience does not prove that monetary policy easing has been totally ineffective. One could argue that even though interest and credit responses appear to be weak, the credit situation facing the private sector could have been worse without the policy actions. Nonetheless, the crisis experience does point to the inconsistency between exchange rate and monetary policies, a situation that is difficult to avoid when a fixed exchange rate regime is faced with an adverse terms of trade shock such as rising international prices.

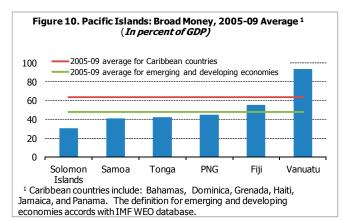
IV. CONSTRAINTS ON MONETARY POLICY TRANSMISSION

19. At the broadest level, the effectiveness of monetary policy transmission depends on the macroeconomic policy framework in which it operates. In particular, since most PICs have a fixed exchange rate regime one way or another, monetary policy is subordinate to the maintenance of the exchange rate regime. However, because of limited capital flows across their borders (at least so far), monetary policy does enjoy a certain degree of autonomy. Namely, higher domestic interest rates in response to

monetary policy may not attract rapid capital inflows and bring interest rates back to where they were, thereby largely avoiding increased liquidity and inflation pressures. It is not clear, however, how some private transfers, particularly remittances, respond to domestic interest rates. The literature suggests that remittances respond mainly to the needs of families in migrants' home countries, rather than returns on investments or exchange rates (Chami et al., 2008). Nevertheless, given the large volumes of remittances received by PICs (see Australian and New Zealand Governments, 2010), their response to interest rates and exchange rates could make a major difference to the domestic liquidity situation and hence the effectiveness of monetary policy transmission.¹²

20. The main constraint on monetary policy transmission seems to be underdeveloped domestic financial markets in PICs. Measured by the ratio of broad

money (M2) to GDP, domestic money markets are quite shallow, and on average compare unfavorably with Caribbean countries (Figure 10). Collateralized interbank lending is not widely available, and secondary markets for government and central bank paper are virtually non-existent. Markets for commercial paper, corporate bonds and foreign exchange



products are also underdeveloped, while equity markets are still in their infancy.¹³ The underdeveloped state of the financial markets affects not only interest rate and credit pass-through, but also all other channels of monetary policy transmission—namely those through asset prices and exchange rates.¹⁴

21. Lack of vigorous competition in the domestic banking sector may also be partly responsible for the weak monetary policy transmission. Reflecting the small size of domestic markets, there are only a few commercial banks in each of the PICs (Table 2). These banks, together with provident funds and a few insurance companies, are also key players in

Table 2. Structure of banking sector in South Pacific 2000-2009

	=		
	2000	<u>2005</u>	2009
	Number of commercial	commercial	Number of commercial
	banks	banks	banks
Solomon Islands	3	3	3
Samoa	3	4	4
Vanuatu	4	3	4
Tonga	3	3	3
Papua New Guinea	6	4	4
Fiji	5	5	5

Sources: Central bank information and IMF staff reports.

¹² This subject may be worth a separate examination.

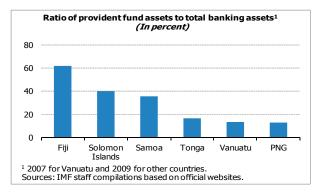
¹³ The lack of foreign exchange products is predictable given the fixed exchange rates in most countries.

¹⁴ For an overview of various channels of monetary policy transmission, see Bank of England (2009) and Loayza and Schmidt-Hebbel (2002).

domestic money markets. Provident funds account for a large share of total domestic financial assets in PICs. Because of the lack of opportunities for long-term investment and restrictions on overseas investment, provident funds often hold large volumes of their assets in bank deposits and government paper. Given their size, actions by provident funds often have a large influence on domestic liquidity and hence of the effectiveness of monetary policy transmission (Box 1).

Box 1. Provident Funds in PICs

Provident Funds are the largest financial sector institutions in PICs. They account for the majority of private saving in many PICs. Their assets average around 30 percent of total banking sector assets and reach over 60 percent in Fiji (see chart). Provident fund assets are normally held in a mixture of long-term investments, government paper and bank deposits. Very few funds hold assets overseas, in part due to concerns over the impact that such investment may have on official reserve positions.



Provident funds complicate the transmission of monetary policy in a number of ways.

- **Deposit rates** as provident funds often control much of the liquidity in the banking system banks compete vigorously for their deposits, which are often made available in lumpy amounts. This can drive up banks' cost of funding, even when there is ample liquidity in the system, frustrating central bank attempts to ease monetary policy
- Lending rates provident funds are in some countries significant sources of private sector
 credit. This can diminish the influence of monetary policy actions on credit growth and aggregate
 demand as monetary policy actions designed to tighten the credit environment have limited
 impact on the credit made available by provident funds.
- **Dampening price signals** where provident funds are government owned and represent a key source of domestic finance for the budget deficit they can come under pressure to provide finance at lower than true market rates. Some funds also have considerable lending to quasi-government bodies and state-owned enterprises, and such lending is not always on a fully commercial basis.

Some central banks have taken action to moderate the impact of provident funds on the domestic money market. For instance, in Vanuatu the reserve bank placed a temporary ceiling on deposit rates when provident fund offerings began pushing up interest rates as the RBV was trying to loosen policies.

Provident funds are likely to continue to complicate monetary policy transmission in PICs. While markets are still relatively shallow and investment opportunities limited provident funds are likely to remain one of the main providers of liquidity to the banking system. There are, however, a number of measures that could increase their sensitivity to market interest rates and thus strengthen the transmission of monetary policy. These include ensuring open and transparent auctions for the deposits they place in the banking system, market-based variable-rate auctions for government securities, increasing the range of financial products available to provident funds for investments and, contingent on the external position, allowing greater levels of investment overseas.

The development of domestic financial markets will require continued reforms to reduce risk to investors. Broader country risk is perceived to be elevated in PICs, as is economic risk (PFTAC, 2010). Such risk not only finds its way into higher interest rates, but also serves as an impediment to the expansion and deepening of financial markets, as investors will require higher returns on their investment. While some of the risk factors (e.g., vulnerability to cyclones) are beyond governments' control, much can be done to improve market infrastructure for financial development. In many PICs, this would include establishing credit reporting bureaus, secured transactions laws, and collateral registries. Moreover, the enforcement of credit contracts needs to be strengthened to ensure reliable and rapid resolution of defaults, bankruptcies, and disputes.

22. Policy consistency can also help market development and strengthen signals for monetary policy transmission. Market expectations can play an important role in monetary policy transmission. Central bank independence, policy consistency and effective communications would help build expectations in line with policy intentions. For instance, when fiscal and monetary policies are moving in the same direction, it increases the credibility of monetary policy and the strength of monetary policy transmission. In contrast, if a monetary easing is not supported by the fiscal policy stance, its effect on market interest rates is likely to be muted or to move even in an unintended direction. Similarly, restrictions and controls over interest rates that are inconsistent with market conditions are unlikely to help monetary policy transmission in the long run as market players see greater uncertainty and risk to their future activities.

V. MACROECONOMIC POLICY COORDINATION

- 23. The ultimate objective of macroeconomic policies is to achieve high economic growth and low and stable inflation. As noted earlier, it is difficult to rely on a single policy to accomplish this objective, be it fiscal, monetary, or exchange rate policy. Given the relatively weak transmission of monetary policy in PICs, it is particularly important that monetary policy be employed in a macroeconomic policy framework in which all policies are geared toward the same objectives.
- 24. Despite the fixed exchange rate regimes adopted in most PICs, exchange rate policy can still play a useful role in macroeconomic adjustment. Under a flexible exchange regime, the exchange rate is the first shock absorber of external shocks. Although such an automatic role is precluded under a fixed exchange rate regime, some flexibility of the regime—either through one-off devaluation when facing a negative external shock or through movement within a narrow band—could still have significant stabilizing effects. Fiji, for instance, devalued its dollar by 20 percent in April 2009 when its balance of payments was subject to considerable pressure with foreign reserves running very low. The devaluation helped to rebuild reserves quickly, and there have been few second-round effects on inflation. One could argue that had Fiji relied on monetary tightening alone, the domestic price level would have had to fall substantially to restore the external balance, possibly with significant output losses. More generally, Wood (2010) argues that greater downward exchange rate flexibility could be expected to

have favorable impacts on competitiveness over the medium to longer run, though it may not be able to counter recession-induced decline in exports in the short run.

- 25. The expenditure-switching effects of exchange rate policy can be powerful in PICs. Even though real exchange rate depreciation through devaluations may have limited impact on domestic goods supply, tourism seems to respond well to real exchange rate movements. Moreover, imports (which often consist of a high proportion of manufactured goods) tend to be more elastic, and devaluations can quickly reduce import demand. At the same time, because of high dependency on imports, devaluations can put considerable upward pressure on domestic prices, rendering policymakers reluctant to take such actions. However, an increase in the price of imports is a necessary part of expenditure-switching adjustment, a key reason that the exchange rate can be effective in monetary policy transmission.¹⁵ A critical step in preventing the second-round effects of higher import prices, as Fiji did in 2009, is to have supportive monetary and fiscal policies to stamp out further inflation pressure.
- 26. **Fiscal policy plays a particularly important role in maintaining macroeconomic stability in PICs.** As discussed earlier, a key objective of monetary policy under mostly fixed exchange rate regimes in PICs is to protect foreign reserves by keeping inflation in line with that in major trading partners. Such an objective can only be achieved if fiscal policy is prudent and aimed at keeping aggregate demand at an appropriate level. Moreover, when there is a need to stimulate domestic demand—such as when an external shock weakens domestic economic activity—fiscal policy is more powerful under a fixed exchange rate regime. To take advantage of such a role of fiscal policy, countries need to build adequate fiscal space during good times to serve as a policy buffer during bad times.
- 27. A prudent fiscal policy can also help ensure adequate credit to the private sector and promote long-term growth and stability. Although it is now less common for governments to borrow directly from central banks (which in turn finance such borrowing by printing money), even a fiscal expansion financed in a non-inflationary manner (e.g., by issuing government paper) will ultimately require a tightening of credit to the private sector to keep overall inflationary pressure under control. This is particularly important in PICs as the public sector tends to be large and government borrowing can have a large crowding-out effect on the private sector, undermining the objective of having private sector-led growth in the region.
- 28. At an operational level, fiscal and monetary authorities need to coordinate closely to maintain an appropriate level of liquidity. While central bank operations should aim to maintain money supply at a level consistent with its inflation objective, fiscal authorities should provide central banks with forecasts for their borrowing needs to

_

¹⁵ Jayaraman and Dahalan (2009) show that in the case of Samoa money (M1) and exchange rate channels are important channels in transmitting monetary impulses to output. In its exchange rate assessment for Fiji, IMF (2010) reports that a one-percent real depreciation leads to 4 percent increase in gross reserves, This suggests that most of the increase in reserves (excluding the SDR allocation and the repatriation by Fiji National Provident Fund assets) since April 2009 was due to the devaluation.

ensure that adequate liquidity is available. At the same time, there is considerable scope for central banks in the region to strengthen their own monetary projections and liquidity forecasts. Such projections are made challenging by frequent exogenous shocks in the region. In addition, as noted earlier, actions by the large provident funds also have significant effects on domestic liquidity.

29. Past experience in the region has demonstrated the importance of a prudent fiscal policy in maintaining price stability and promoting growth. Figure 11 shows that smaller fiscal deficits and lower public debt are generally associated with lower inflation among PICs and Caribbean countries. Moreover, countries with lower inflation also seem to experience lower variability of inflation, generating greater certainty for economic agents (as can be seen in Figure 11, smaller bubbles, which indicate lower variability of inflation, tend to be associated with lower levels of inflation). Similarly, both lower fiscal deficits and lower public debt appear to be associated with higher economic growth.

Pacific Islands: Fiscal Balance and Inflation Pacific Islands: Public Debt and Inflation : change) : change) 10 -0.571x + 5.388 Solomon Islands 10 Inflation on year percentage year percentage $R^2 = 0.166$ v = 0.017x + 5.253 Inflation $R^2 = 0.030$ 6 (Year (Year Vanuatu 20 120 -8 0 80 100 Fiscal balance Public Debt (In percent of GDP) (In percent of GDP) ¹ Bubble size indicates standard deviation of inflation. Black and white bubbles indicate e following Caribbean countries: Bahamas, Dominica, Grenada, Haiti, Jamaica, and Pai Bubble size indicates standard deviation of inflation. Black and white bubbles indicate the following Caribbean countries: Bahamas, Dominica, Grenada, Haiti, Jamaica, and Panama **Pacific Islands: Fiscal Balance and GDP Growth** Pacific Islands: Public Debt and GDP Growth change) 10 on year percentage change) Vanuatu 0 8 GDP 6 4.001 Real Real GDP 0.502 4 rear, 2 (Year on) 2 0 0 -0.011x + 3.063 0 $R^2 = 0.020$ (Year Fiii -2 Fiscal balance 0 20 40 60 80 100 120 (In percent of GDP) Public Debt (In percent of GDP) of Real GDP growth - Black and white hubbles indica

Figure 11. Fiscal Indicators and Macroeconomic Performance, average 2005-09

Source: IMF staff estimates.

VI. SUMMARY AND POLICY IMPLICATIONS

30. The recent experience in managing the impact of the global financial crisis has highlighted the weakness of monetary policy transmission in PICs. In particular,

interest rate pass-through—a channel to lower borrowing costs to boost economic activity—seems to be quite limited in some countries. On the other hand, the credit channel of monetary policy transmission appears to be stronger in some countries. However, the weak interest rate pass-through should not be interpreted as total ineffectiveness of monetary policy in influencing commercial interest rates, as other factors, such as changes in risk premium (including risk arising from policy interventions, such as controls and restrictions), the availability of investment opportunities, and actions of provident funds, could also offset the effects of monetary policy on commercial interest rates and credit growth.

- 31. Nevertheless, cross-country variations in pass-through point to the disconnect of policy rates from money markets in some countries. This is exacerbated by the inactive use of policy rates, weakening their signaling effects. It is thus not surprising, especially given the shallow money markets, that monetary policy transmission through the interest rate channel is relatively weak. During the recent crisis, monetary easing has not been supported by real exchange rate movements, because domestic inflation was higher than in trading partners and nominal exchange rate adjustments were avoided due to concerns about rapid inflation pass-through. This further diminished the power of monetary policy to stimulate economic activity.
- 32. Continued efforts to develop domestic financial markets should be the key focus in strengthening monetary policy transmission. Measured by standard indicators, such as the ratio of broad money to GDP, domestic financial markets in PICs are relatively shallow compared with comparable countries such as those in the Caribbean. A deeper financial market would strengthen monetary policy transmission not only through interest rate and credit channels, but also other channels that are likely to be very weak at present—such as those through asset prices and balance sheets that are effective only in deep and sophisticated financial markets.
- 33. Improving market infrastructure will be a critical step to strengthen monetary transmission. In many PICs, specific measures could include establishing credit reporting bureaus, secured transactions laws, and collateral registries. Moreover, the enforcement of credit contracts needs to be strengthened to ensure reliable and rapid resolution of defaults, bankruptcies and disputes. As market infrastructure improves, countries can accelerate the development of financial products, such as commercial paper, corporate bonds, equities, and foreign exchange products.
- 34. While focusing on the development of domestic financial markets as a long-term goal, policymakers need to expand the use of their toolkit in macroeconomic management. The ultimate objective of monetary policy—and those of other macroeconomic policies—is to achieve low and stable inflation and high economic growth. Achieving this objective, along with other intermediate objectives such as protecting foreign reserves, calls for use of all macroeconomic tools available and close coordination in the application of these tools, especially when monetary policy transmission is weak.

- 35. Exchange rate policy remains a powerful tool for macroeconomic management in PICs. Fixed exchange rates have provided a useful nominal anchor, and this benefit should be recognized. However, some exchange rate flexibility (i.e., a band around the fixed rate) would help countries absorb the impact of external shocks that are frequent in PICs. Monetary and fiscal policy adjustment without the support of such exchange rate flexibility would require larger changes in domestic prices to restore external balance and could result in larger output losses. Such flexibility could be extended to one-off devaluations of the central parity when inconsistent fiscal and monetary policies have made the fixed exchange rate untenable at its set level. Of course, such considerations should be carefully examined at the country level for their feasibility and appropriateness.
- 36. **Prudent fiscal policy is vital to macroeconomic stability in PICs.** To maintain a credible fixed exchange rate, fiscal policy must ensure that government spending does not lead to higher inflation than in trade partners. Even when governments finance spending in a non-inflationary manner, they would still need to be mindful of crowding-out private sector credit. Past experience in PICs and the Caribbean shows that prudent fiscal policy does pay off: lower fiscal deficits and lower public debt seem to be associated with lower average inflation and higher GDP growth. Moreover, lower fiscal deficits and lower public debt are also associated with lower variability of inflation.

References

- Australia and New Zealand Governments, 2010. "Trends in Remittance Fees and Charges", paper prepared for the Forum Economic Ministers' Meeting, Niue, 26-29 October 2010.
- Bank of England, 2010. "The Transmission Mechanism of Monetary Policy," Bank of England, available at www.bankofengland.co.uk.
- Brooks, Ray, 2007. "Inflation and Monetary Policy Reform," in Anoop Singh, Josh Felman, Ray Brooks, Tim Callen, and Christian Thimann (eds.) *Australia:*Benefiting from Economic Reform (Washington: International Monetary Fund).
- Chami, Ralph, Adolfo Barajas, Thomas F. Cosimano, Connel Fullenkamp, Michael T. Gapen, Peter Montiel, 2008. *Macroeconomic Consequences of Remittances*, Occasional Paper No. 259 (Washington: International Monetary Fund).
- Cottarelli, C. and A. Kourelis. 1994. "Financial Structure, Bank Lending Rates, and the Transmission Mechanism of Monetary Policy," IMF Staff Papers, 41(4): 587–623.
- Dabla-Norris, Era and Holger Floerkemeier, 2006. "Transmission Mechanisms of Monetary Policy in Armenia: Evidence from VAR Analysis," IMF Working Paper WP/06/248 (Washington: International Monetary Fund).
- Espinosa-Vega, Marco and Alessandro Rebucci, 2003, "Retail Bank Interest Rate Pass-Through: Is Chile Atypical?," IMF Working Paper 03/112 (Washington: International Monetary Fund).
- Guimarães, Roberto and Marta Ruiz-Arranz, 2009. "Monetary Transmission in Asia: Is It Working?" in *Asia and Pacific: Regional Economic Outlook*, October (Washington: International Monetary Fund).
- International Monetary Fund, 2010. "Fiji: 2009 Article IV Consultation—Staff Report," IMF Country Report, May (Washington: International Monetary Fund).
- Jayaraman, T.K. and Dahalan, J., 2009. "Monetary Policy Transmission in an Undeveloped South Pacific Island Country: A Case Study of Samoa," *International Journal of Monetary Economics and Finance*, **1**(4): 380-398.
- Jayaraman, T.K. and Chee-Keong Choong, 2009. "How Does Monetary Policy Transmission Work in Fiji?" *International Review of Economics*, **56**:145-61.
- Kumar, Saten and Rup Singh, 2009. "Some Empirical Evidence on the Demand for Money in the Pacific Island Countries," Auckland University of Technology July 2009.
- Loayza, Norman and Klaus Schmidt-Hebbel, 2002. "Monetary Policy Functions and Transmission Mechanisms: An Overview," in Norman Loayza and Klaus Schmidt Hebbel (eds.), *Monetary Policy: Rules and Transmission Mechanisms* (Santiago: Central Bank of Chile).

- Moazzami, B., 1999. "Lending Rate Stickiness and Monetary Transmission Mechanism: The Case of Canada and the United States", *Applied Financial Economics*, **9**:533-38.
- PFTAC, 2010. "Interest Rates and Bank Profitability in the South Pacific," paper prepared for the Pacific Forum Economic Ministers' Meeting, Niue, October 26-29, 2010.
- Pongsaparn, Runchana, 2010. "Samoa: Impediments to Bank Intermediation and Monetary Transmission," Selected Issues Paper (Washington: International Monetary Fund).
- Viñals, Jose and Jonathan Fletcher, 2010. 'The Making of Good Supervision: Learning to Say "No",' IMF Staff Position Note, SPN 10/08, May 18 (Washington: International Monetary Fund).
- Wood, Richard, 2010. "Monetary and Exchange Rate Policy Issues in Pacific Island Countries," Treasury Working Paper No. 2010-05, September. Canberra.

Appendix. Estimating Interest Rate and Credit Pass-Through

We used an Autoregressive Distributed Lags (ADL) model to estimate interest rate and credit pass-through. The model postulates the relationship between the policy rate and lending rate as follows:

$$l_t = \alpha_0 + \alpha_{1*} m_t + \alpha_{2*} p_t + \alpha_{3*} l_{t-1} + \alpha_{4*} p_{t-1} + \varepsilon_t.$$
 (1)

where l_t = lending rate

 p_t = policy rate

 m_t = time trend

 ε_t = error term

 α = parameters to be estimated

The long-run interest pass-through is measured by $(\alpha_2 + \alpha_4)/(1 - \alpha_3)$.

This type of ADL models has been widely used in empirical studies to compare the interest rate pass-through across countries (Cottarelli and Kourelis, 1994; Moazzami, 1999; Espinosa-Vega and Rebucci, 2003; Guimarães and Ruiz-Arranz, 2009; and Pongsaparn, 2010). Another type of popular model for the analysis of monetary policy transmission is the Vector Autoregression (VAR) model. However, the multivariable-VAR approach requires much more information and determination of the optimal lag length for each variable. Moreover, a VAR model with long lag structures would reduce estimation efficiency in small samples. The two-variable ADL model used here can be reparameterized as a VAR-type error-correction model (ECM) without altering the estimated residuals.

The ADL model for estimating credit pass-through follows a similar structure by essentially replacing the lending rate with credit growth in equation (1).

Data used for the estimation were compiled from various internal IMF sources, which are often supplied by country authorities. For easy reference, we have listed the sources below:

Fiji

Deposit rate (savings deposit rate): IMF, International Financial Statistics (IFS) database.

Lending rate (maximum commercial bank lending rate): IMF, IFS database.

Policy rate (bank rate, end of period): IMF, IFS database.

Private sector credit (monthly): IMF, MBTS database.

Private sector credit (annual): IMF, APDLISC database.

Excess reserves: IMF staff estimate.

Loan to deposit ratio: IMF, MBTS database. Overall fiscal balance: IMF, APDLISC database. Total government debt: IMF, APDLISC database.

PNG

Deposit rate (weighted average): Country Authority.

Lending rate (weighted average): Country Authority.

Policy rate (bank rate, end of period): Country Authority.

Private sector credit (monthly): Country Authority.

Private sector credit (annual): IMF, APDLISC database.

Excess reserves: Country Authority and IMF staff estimates.

Loan to deposit ratio: Country Authority and IMF staff estimate.

Overall fiscal balance: IMF, APDLISC database. Total government debt: IMF, APDLISC database.

Samoa

Deposit rate (weighted average): Central Bank of Samoa.

Lending rate (weighted average): Central Bank of Samoa.

Policy rate (bank rate, end of period): Central Bank of Samoa.

Private sector credit (monthly): Central Bank of Samoa.

Private sector credit (annual): IMF, APDLISC database.

Excess reserves: Central Bank of Samoa.

Loan to deposit ratio: Central Bank of Samoa.

Overall fiscal balance: IMF, APDLISC database.

Total government debt: IMF, APDLISC database.

Solomon Islands

Deposit rate: Central Bank of Solomon Islands (CBSI).

Lending rate: Central Bank of Solomon Islands (CBSI).

Private sector credit (monthly): Central Bank of Solomon Islands (CBSI).

Private sector credit (annual): IMF, APDLISC database.

Excess reserves: Central Bank of Solomon Islands (CBSI) and IMF staff estimate.

Loan to deposit ratio: Central Bank of Solomon Islands (CBSI) and IMF staff estimate.

Overall fiscal balance: IMF, APDLISC database. Total government debt: IMF, APDLISC database.

Tonga

Deposit rate (6 months): National Reserve Bank of Tonga.

Lending rate (weighted average): National Reserve Bank of Tonga.

Private sector credit (monthly): National Reserve Bank of Tonga.

Private sector credit (annual): IMF, APDLISC database.

Excess reserves: National Reserve Bank of Tonga and IMF staff estimate.

Loan to deposit ratio: National Reserve Bank of Tonga and IMF staff estimate.

 $Overall\ fiscal\ balance:\ IMF,\ APDLISC\ database.$

Total government debt: IMF, APDLISC database.

Vanuatu

Deposit rate (three months, representative): IMF, IFS database.

Lending rate (commercial advances, representative): IMF, IFS database.

Policy rate (discount rate, end of period): IMF, IFS database.

Private sector credit (monthly): IMF, MBRF2 database.

Private sector credit (annual): IMF, APDLISC database.

Excess reserves: IMF, MBRF2 database. Loan to deposit ratio: IMF, MBRF2 database. Overall fiscal balance: IMF, APDLISC database. Total government debt: IMF, APDLISC database.