Caucasus and Central Asia Regional Economic Outlook Update

Yulia Ustyugova
IMF Resident Representative for Armenia
June 2018



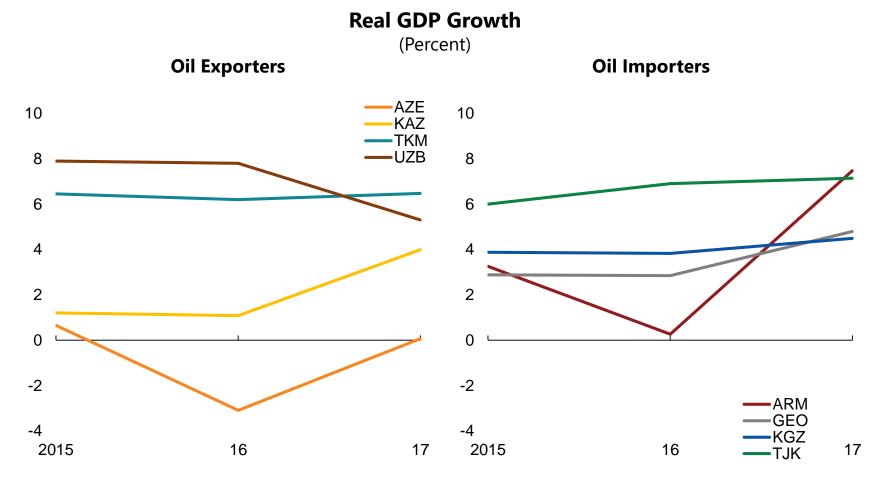
Outline

- 9
- The Outlook for the Region
- 9
- **Drivers of the Outlook**
- 9
- **Implications for Policy**
- 9
- The IMF's Contribution





Growth picked up in 2017...

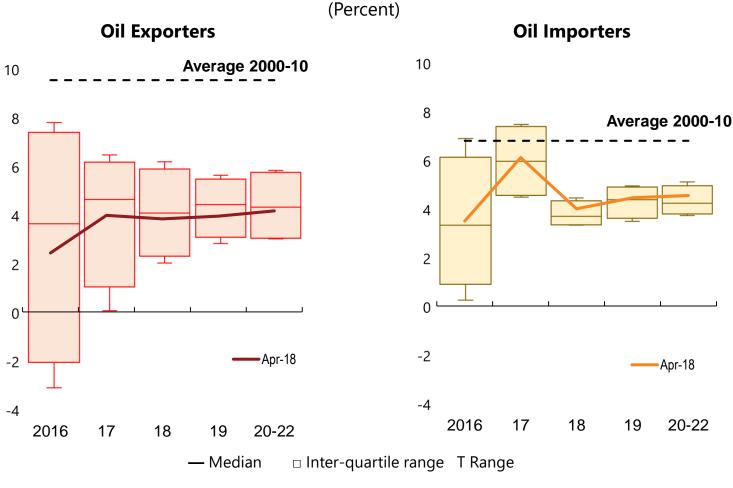






...but is expected to moderate over the medium term.

Real GDP Growth



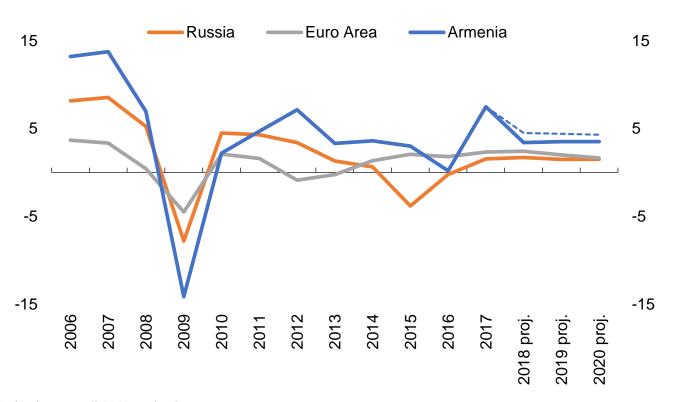




Armenia: Growth highly depends on trading partners...

Real GDP Growth

(Percent)



Source: WEO database, April 2018 projections





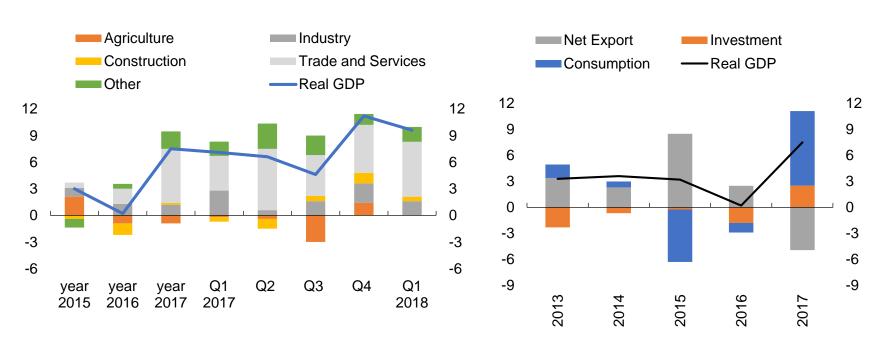
... and remains volatile.

Armenia: Contributions to Real GDP Growth by Sector

(Percent and Percentage Points)

Armenia: Contributions to Real GDP Growth by Expenditure Components

(Percent and Percentage Points)



Source: RA NSS and IMF staff calculations

Source: RA NSS and IMF staff calculations





Outline

- 9
- The Outlook for the Region
- 9
- **Drivers of the Outlook**
- 9
- **Implications for Policy**
- 9
- The IMF's Contribution

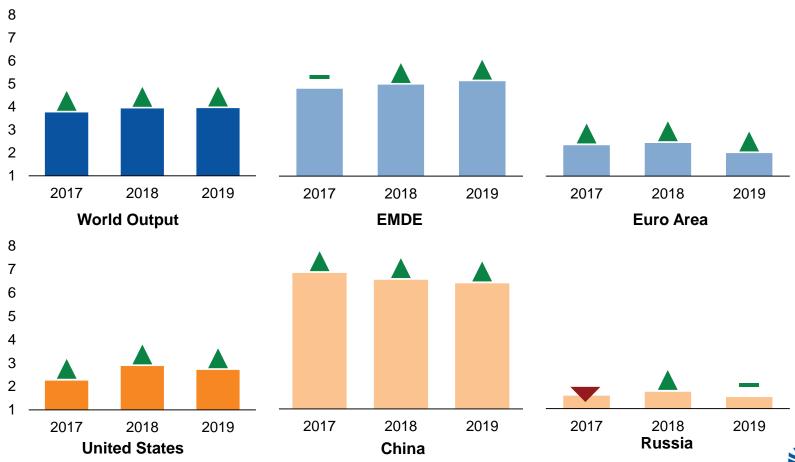




The outlook is supported by a strengthening global economy, ...

Real GDP Growth of Trading Partners

(Arrows represent direction of revision since Oct. 2017 WEO)





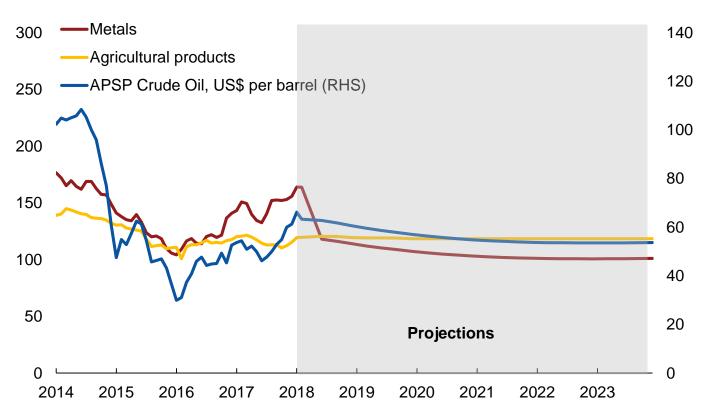
Note: EMDE = Emerging Market and Developing Economies.



... a temporary boost to commodity prices, ...

Commodities Prices

(Price index, 2005 = 100)



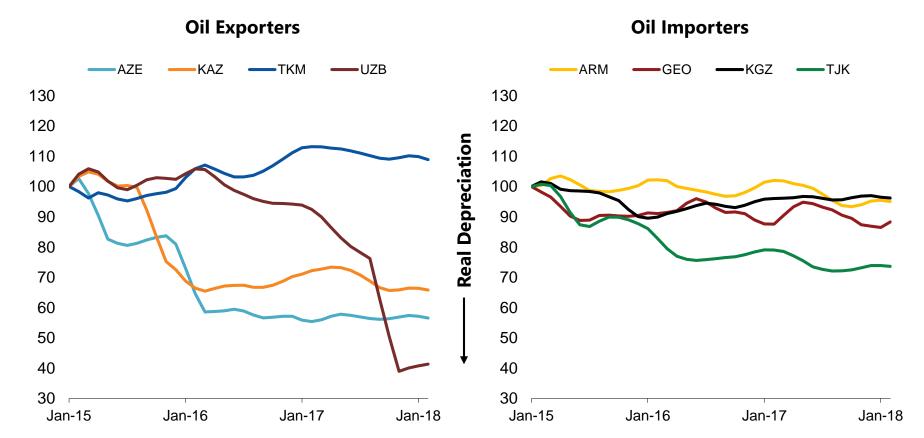




... increased competitiveness, ...

Real Effective Exchange Rates

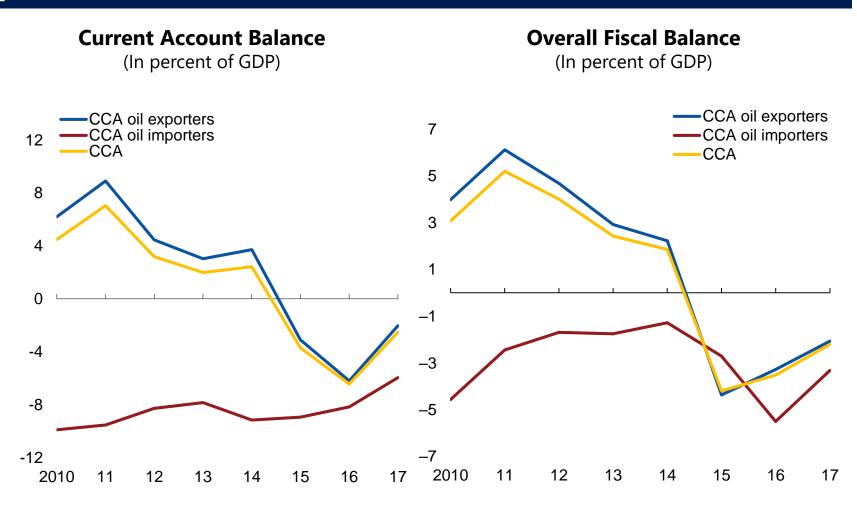
(Three-month moving average, index 2015=100)







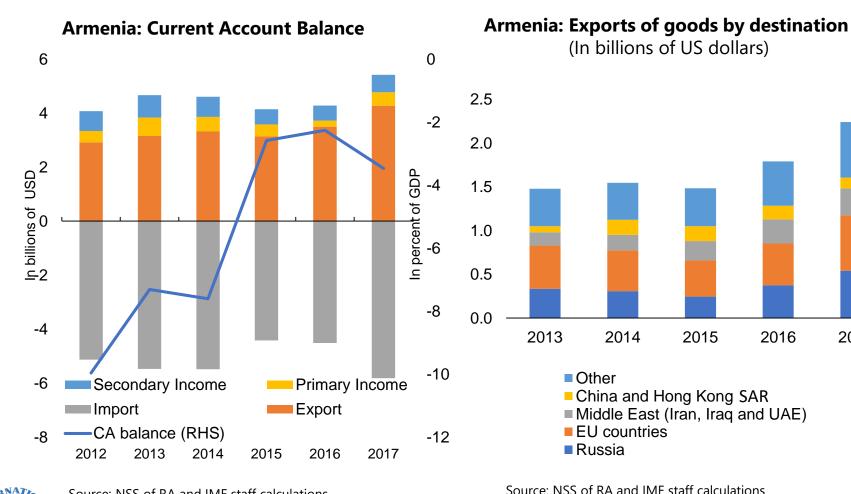
... and strengthening external and fiscal positions.







Armenia: Current account deficit widened despite higher exports...





Source: NSS of RA and IMF staff calculations

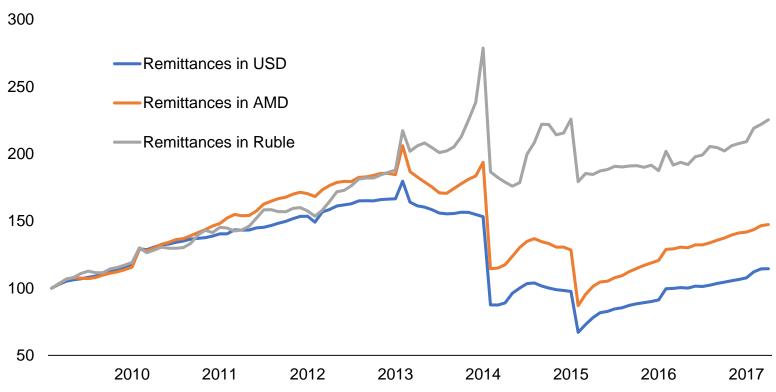


2017

... and recovery in remittances.



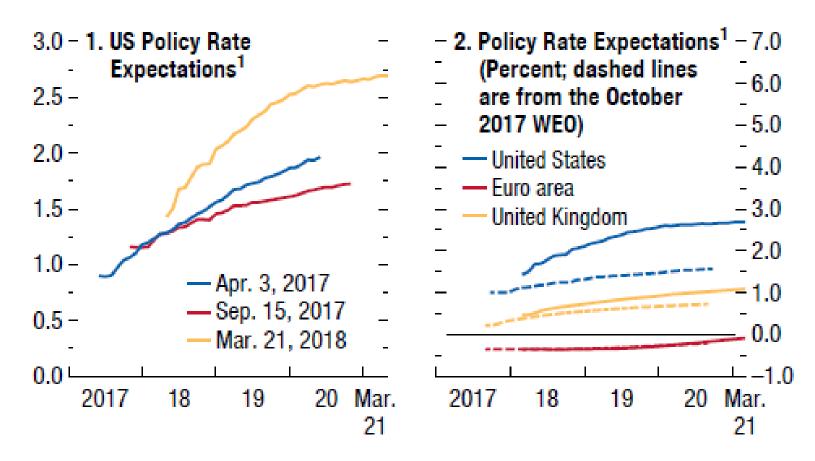
(Index, Jan 2010=100, SA)







Financial conditions: higher policy rates but sustained risk appetite



Source: IMF World Economic Outlook, April 2018.

1/ Expectations are based on the federal funds rate futures for the United States, the sterling overnight interbank average rate for the United Kingdom, and the euro interbank offered forward rate for the euro area; updated March 21, 2018

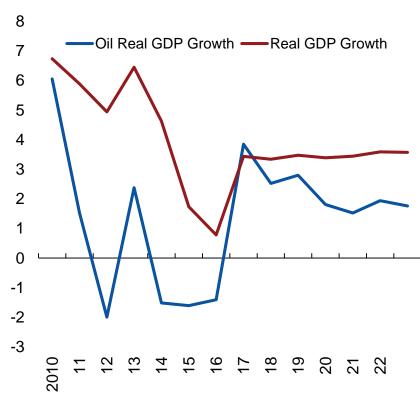




Growth is held back by dependence on commodities and remittances, ...

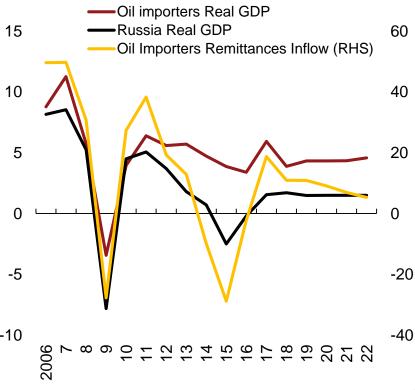
Real GDP and Real Oil GDP Growth in CCA Oil Exporters

(Weighted averages, percent)



Cyclicality of Remittances¹, Russia and CCA Oil Importers Growth

(Percent)





Note: ¹Remittances are in USD billions.

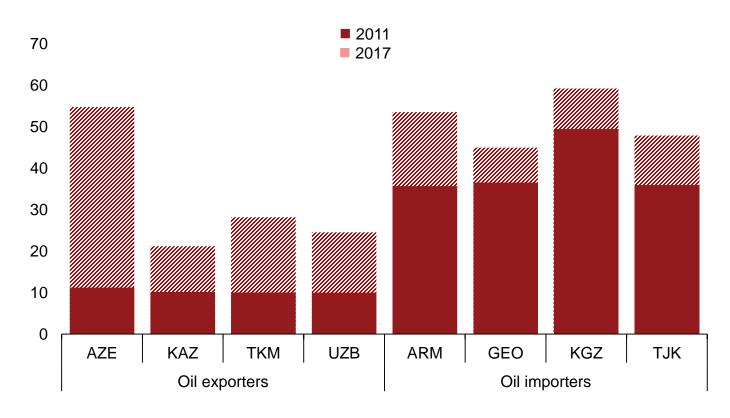
Real GDP growth and real oil GDP growth exclude Uzbekistan due to data availability.



... limited room for fiscal stimulus, ...

Gross General Government Debt

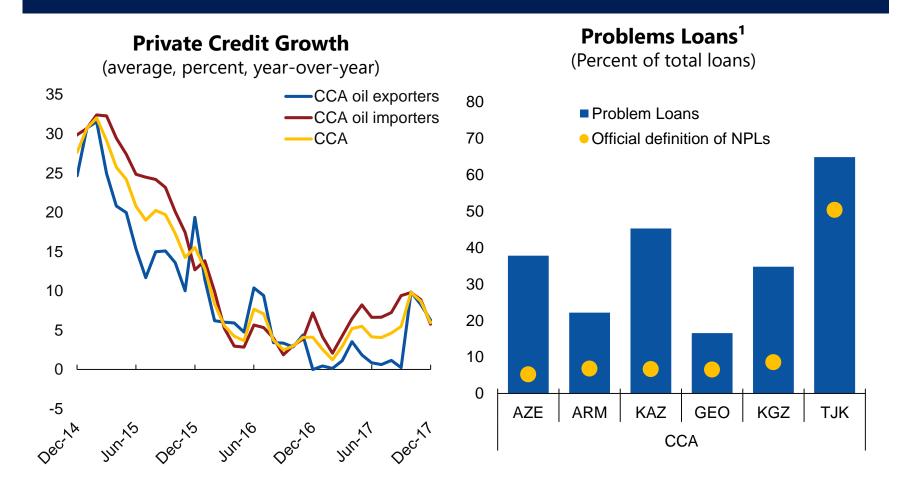
(Percent of GDP)







... and financial sectors in need of repair.





Note: ¹latest available data for each country. NPL = nonperforming loans.

Problem Loans include (1) overdue loans > 90 days; (2) watch loans < 90 days; (3) restructured/prolonged loans; (4) write-offs; and, (5) transfer to special-purpose vehicles or other vehicles. Credit growth chart excludes Uzbekistan.



Outline

- 9
- The Outlook for the Region
- 9
- **Drivers of the Outlook**
- 9
- **Implications for Policy**
- 9
- The IMF's Contribution

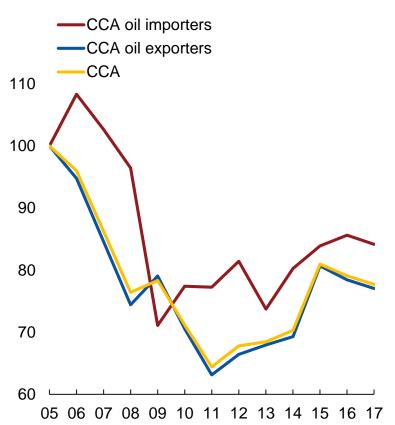




A new model of private-sector driven growth is needed ...

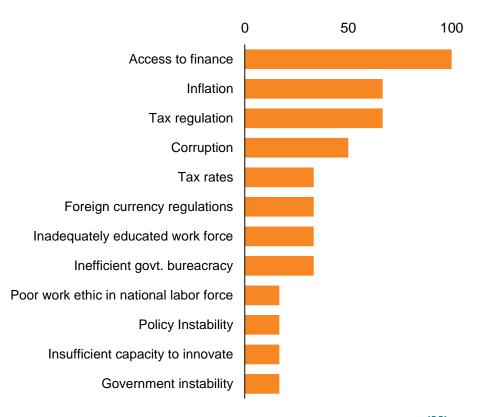
Private Investment

(Percent of GDP, index 2005=100)



Challenges to Doing Business

(Percent of countries identifying the constraint among the top five)





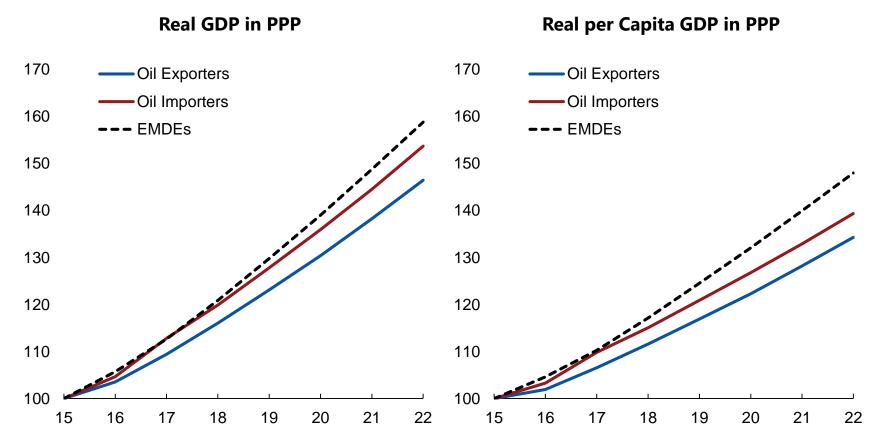
Source: World Economic Forum Competitiveness Report 2017-18



... to prevent output falling behind peers...

GDP Divergence

(In dollars at purchasing power parity, index, 2015 = 100)





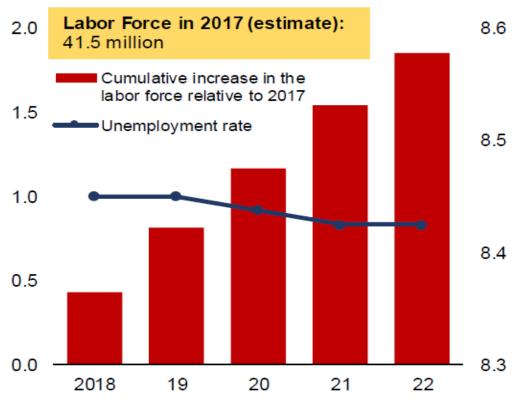
Note: EMDEs = Emerging Market and Developing Economies.



...and meaningfully reducing unemployment.

Projected Labor Force Increase and Unemployment Rate

(Percent of total working age population — left scale; percent of total labor force — right scale)

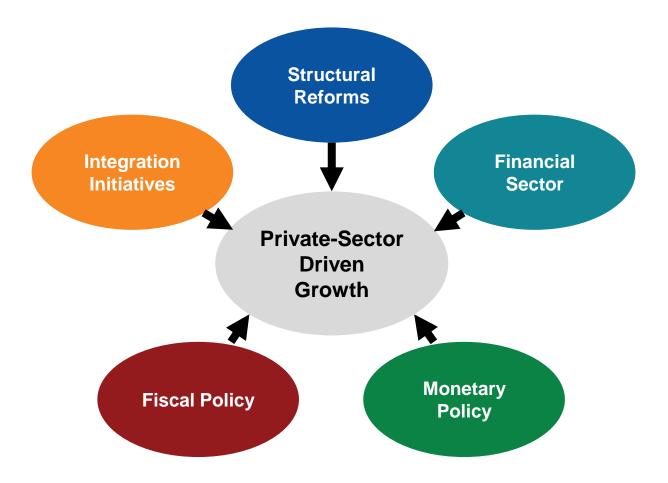








A comprehensive set of policies are needed to support this transition.







This includes: rebuilding buffers within a comprehensive fiscal plan, ...

Overview of Fiscal Management Frameworks

	Fiscal Rules	Medium-term fiscal framework
Armenia	Yes	Yes
Azerbaijan	In progress	No
Georgia	Yes	Yes
Kazakhstan	Yes	Yes
Kyrgyz Republic	In progress	No
Tajikistan	No	Yes
Turkmenistan	Yes	No ¹
Uzbekistan	Yes	No

¹ Medium-term budgeting is planned to be introduced in 2019.

Note: Fiscal rules are a mechanism for placing durable constraints on fiscal discretion through procedural and numerical limits on budgetary aggregates. Medium-term fiscal frameworks consist of institutional arrangements and procedural or numerical rules that provide incentives for overcoming the deficit bias.

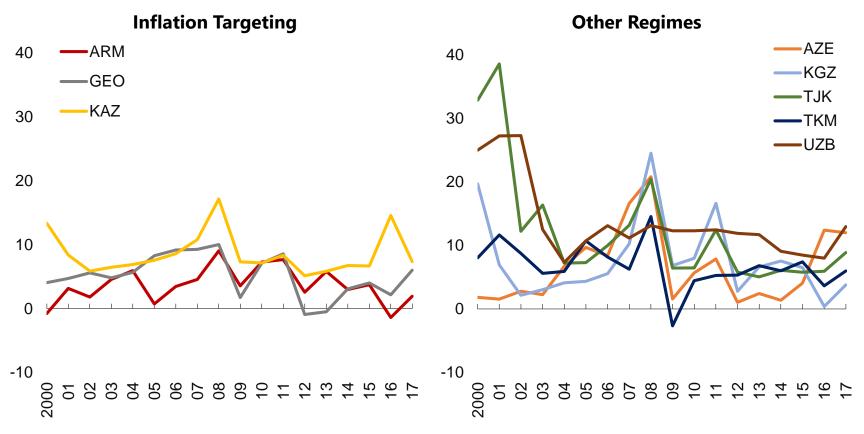




... strengthening monetary institutions, ...

Inflation 2000-17

(CPI, percent change, year average)





Note: CPI = Consumer Price Index.

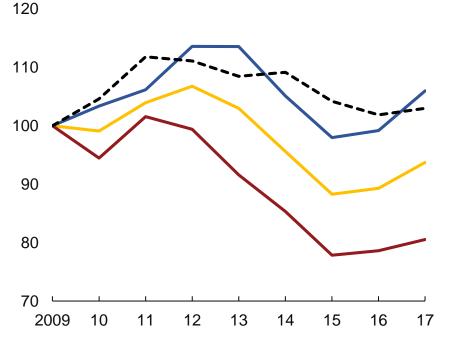


... and taking advantage of regional integration opportunities

Trade Openness

(Index 2009=100 of the sum of exports and imports as a percent of GDP in nominal terms)

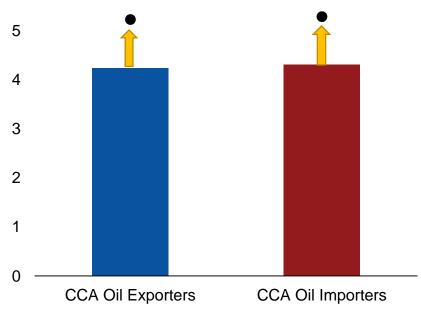




Estimated Contributions of Trade Openness to Growth

(Percent)

- 2018–22 expected annual growth 1/
- With trade openness



Note: 12018–22 expected annual growth is used as a proxy for long-term growth.

For more information see Oct. 2017 MCD REO Chapter 4.

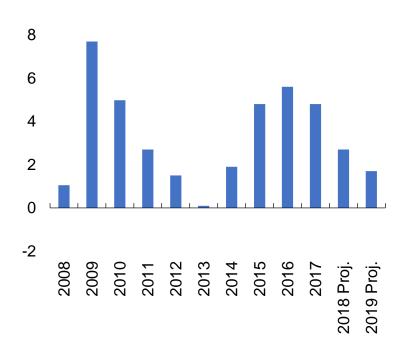


6

Armenia: Growth-friendly fiscal consolidation is needed

Armenia: Budget Deficit

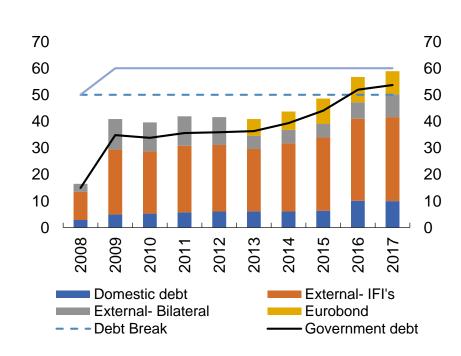
(In Percent of GDP)



Source: RA Ministry of Finance and IMF staff calculations

Armenia: Public Debt

(In Percent of GDP)



Source: RA Ministry of Finance and IMF staff calculations

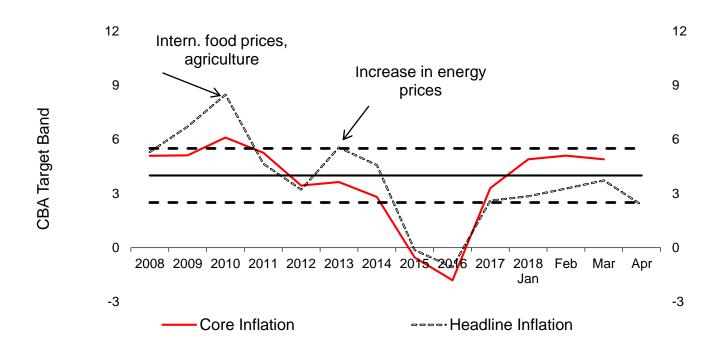




Armenia: Inflation is within the CBA tolerance range

Armenia: Inflation Developments

(Percent, 12-month)



Source: RA NSS, CBA and IMF staff calculations





Case study: Reform in Uzbekistan

Past constraints on growth

- > State intervention via regulation and state monopolies
- > Fixed exchange rate, foreign exchange restrictions
- Inefficient import substitution

2017 reform plan

- > Remove exchange controls
- Price & trade liberalization
- ➤ Public investment in transport & utility networks
- Fewer visa restrictions for foreigners

Outcomes

- Stimulate private sector growth
- Increased trade through better integration
- Positive spillovers for the region.





Outline

- 9
- The Outlook for the Region
- 9
- **Drivers of the Outlook**
- 9
- **Implications for Policy**
- 9


The IMF's Contribution





IMF's role

Policy Analysis







Bilateral Engagement

- ✓ Monetary Policy Workshop, Joint Vienna Institute
- ✓ Peer-to-Peer Event, IMF Annual Meetings

Regional Cooperation





Takeaways:

➤ Growth picked up in 2017, but is expected to moderate over the medium term.

- A new model of private sector-led growth is needed to prevent the region from falling behind peers.
- ➤ Policy priorities are structural reform, comprehensive fiscal plans, strong monetary institutions, more resilient financial sectors, and increased regional integration.





To download the latest **Regional Economic Outlook Update: Middle East and Central Asia, May 2018**, please visit

http://www.imf.org/en/Publications/REO/MECA/Issues/2018/04/24/mreo0518

IMF Armenia Website

http://www.imf.org/en/Countries/ResRep/ARM



