Caucasus and Central Asia Regional Economic Outlook

November, 2017



Roadmap

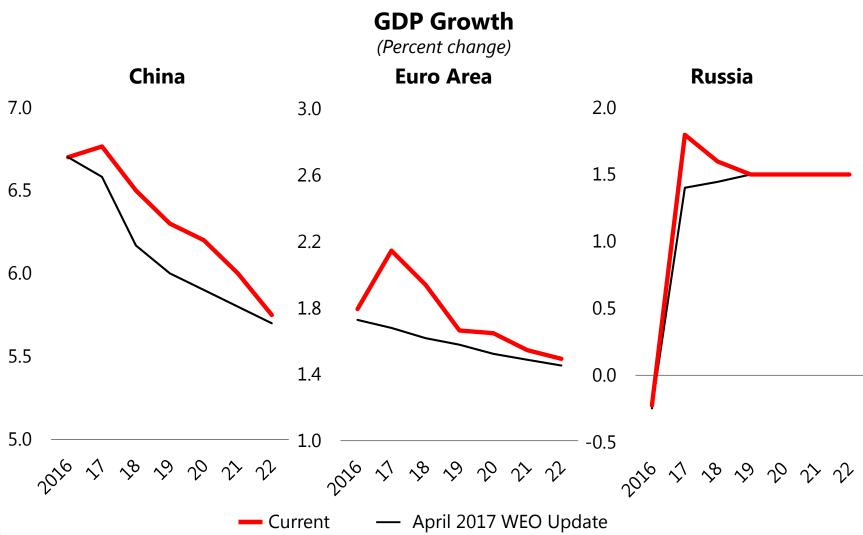
Outlook, Opportunities, and Challenges

Maintaining Macroeconomic Stability

Securing Higher and More Inclusive Growth

Key Takeaways and IMF's Role

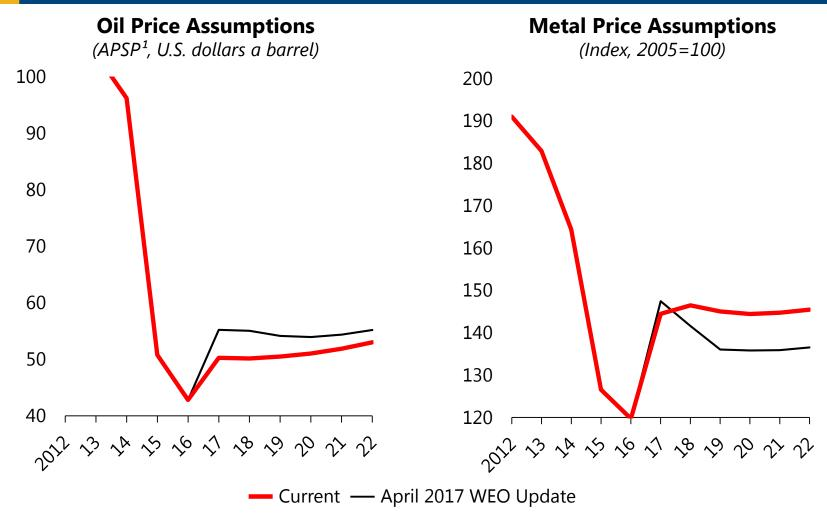
Growth strengthening in CCA's main economic partners





Sources: National authorities and IMF staff calculations.

Commodity prices stabilizing, but outlook subdued

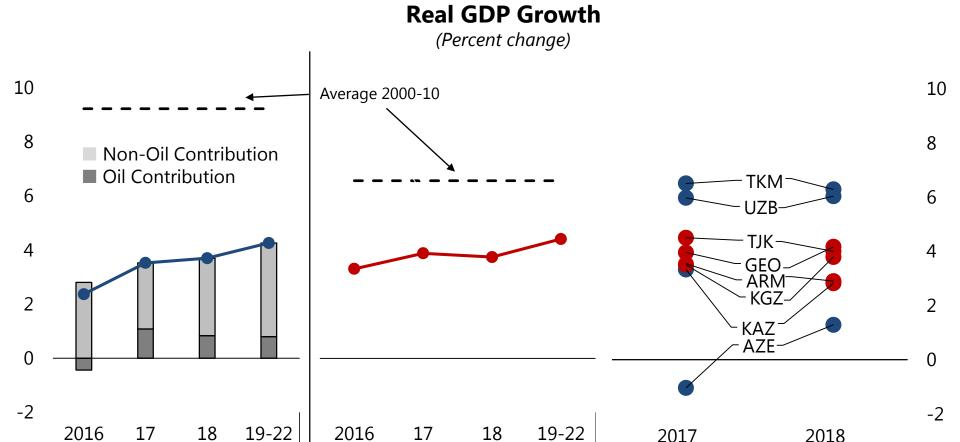




Source: IMF staff calculations.

Note: REO = Regional Economic Outlook: Middle East and Central Asia; WEO = World Economic Outlook. ¹APSP = Average Petroleum Spot Prices; Average of U.K. Brent, Dubai Fateh, and West Texas Intermediate crude oil prices.

CCA growth expected to accelerate, but remain below historical norms





Sources: National authorities and IMF staff calculations.

Oil Exporters

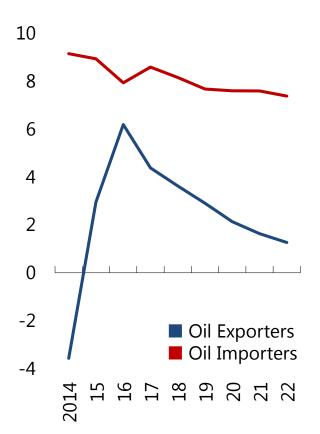
Oil ExportersOil Importers

Oil Importers

External deficits declining gradually, helped by exchange rate adjustment

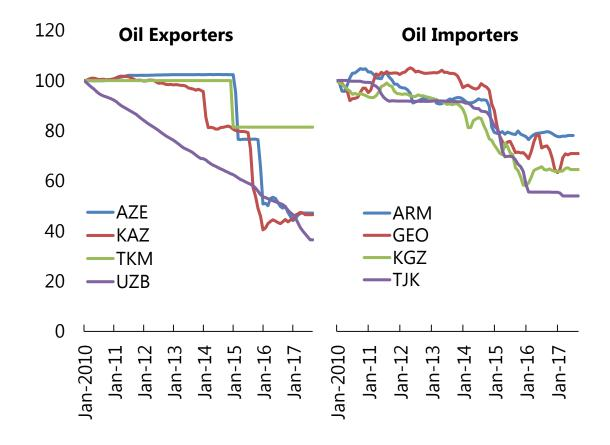
Current Account Deficits

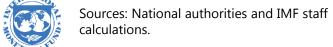
(Percent of GDP)



Nominal Exchange Rates

(US Dollars per national currency index, Jan-2010 = 100)





Sources: Information Notice System database; and IMF staff calculations. Note: Country abbreviations are International Organization for Standardization (ISO) country codes.

Opportunities

Window of opportunity—with challenges

External

Improved economic conditions in main trading partners

Internal

New integration initiatives

Challenges

Rapid tightening of global financial conditions

Shift towards inward-looking policies

Financial sector distress in some countries

Slow implementation of structural reforms



Roadmap

Outlook, Opportunities, and Challenges

Maintaining Macroeconomic Stability

Securing Higher and More Inclusive Growth

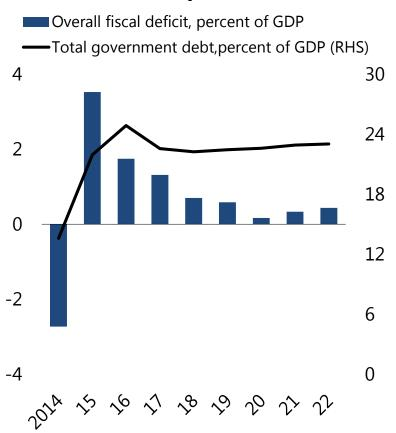
Key Takeaways and IMF's Role

Fiscal consolidation should continue to ensure debt sustainability, but become more growth friendly

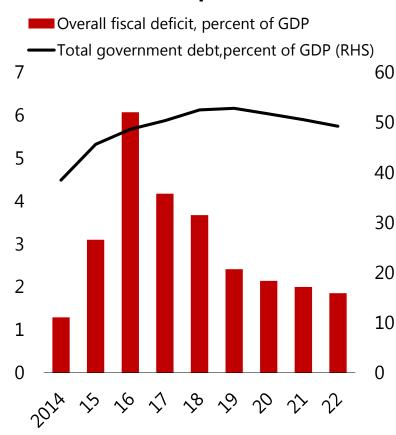
Fiscal Deficit and Public Debt for CCA

(Percent of GDP)

Oil Exporters



Oil Importers





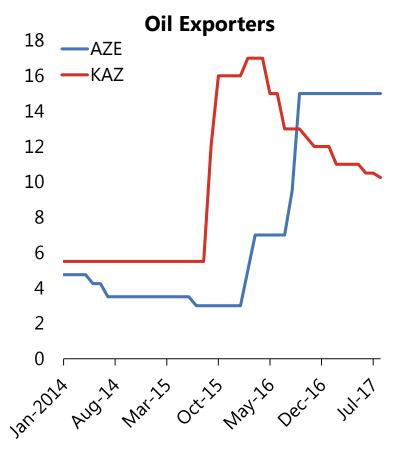
Sources: National authorities and IMF staff calculations.

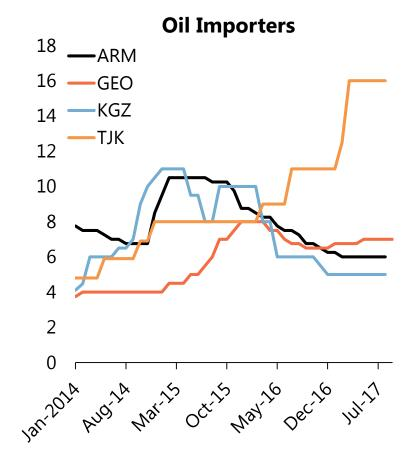
Note: For Oil Exporters, the deficit for 2017 excludes a one-time fiscal transfer to the financial sector in Kazakhstan.

Despite differences in the monetary stance, frameworks should be further strengthened

Monetary Policy Rate

(Percent)



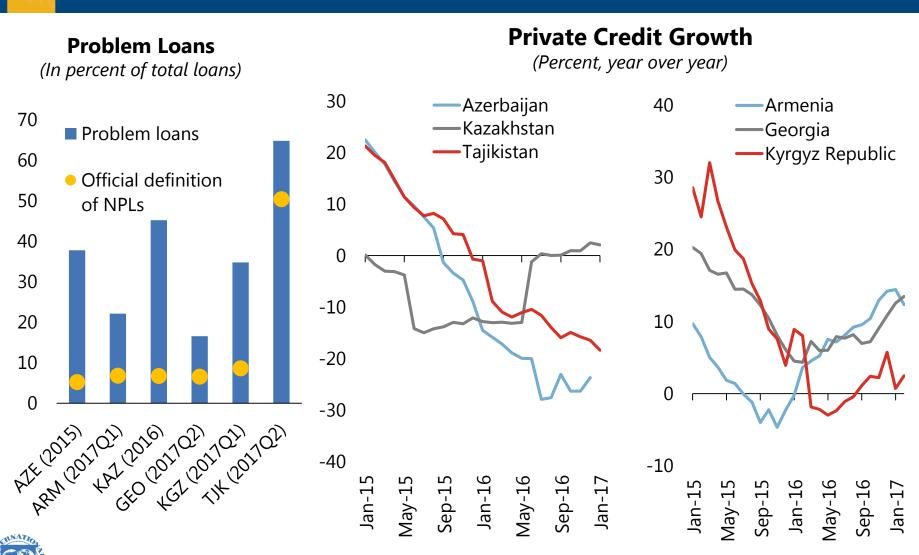


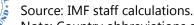


Source: IMF IFS and IMF staff calculations.

Note: Country abbreviations are International Organization for Standarization (ISO) country codes.

Financial sector vulnerabilities exposed





Note: Country abbreviations are International Organization for Standardization (ISO) country codes.

Important steps have been taken to address these vulnerabilities, but further action is needed

Policy Responses

Macro Policies

Financial Support

Supervisory and Prudential Measures

Diagnose the Problem

Address Financial Stability Risks

Immediate

Priorities

Enhance Prudential Regulation and Supervision Strengthen Banks'
Corporate
Governance



Roadmap

Outlook, Opportunities, and Challenges

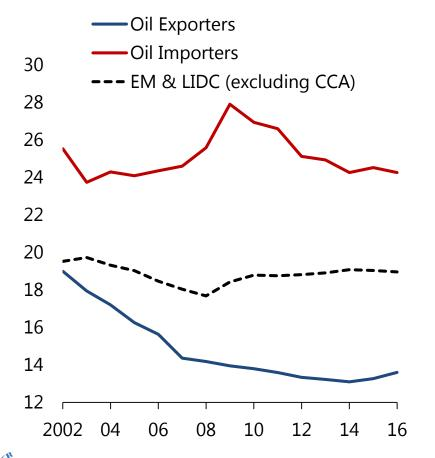
Maintaining Macroeconomic Stability

Securing Higher and More Inclusive Growth

Key Takeaways and IMF's Role

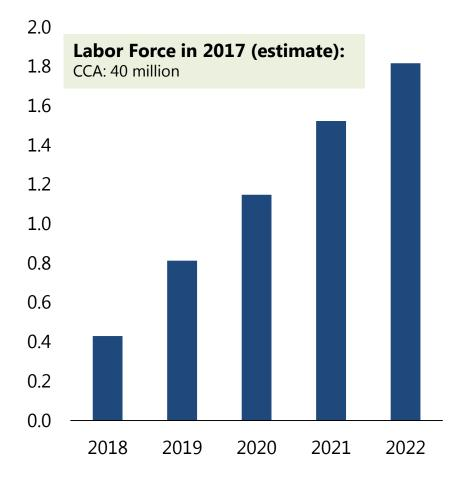
Securing higher and more inclusive growth is critical to the CCA region


Youth Unemployment Rate (average, percent)



Projected Labor Force Increase

(Million of people, cumulative)





Note: CCA = Caucasus and Central Asia; EM = Emerging market economy; and, LIDC= Low-income developing countries.

Multiple policy levers are needed to spur higher and more inclusive growth

Five Pillars of Inclusive Growth

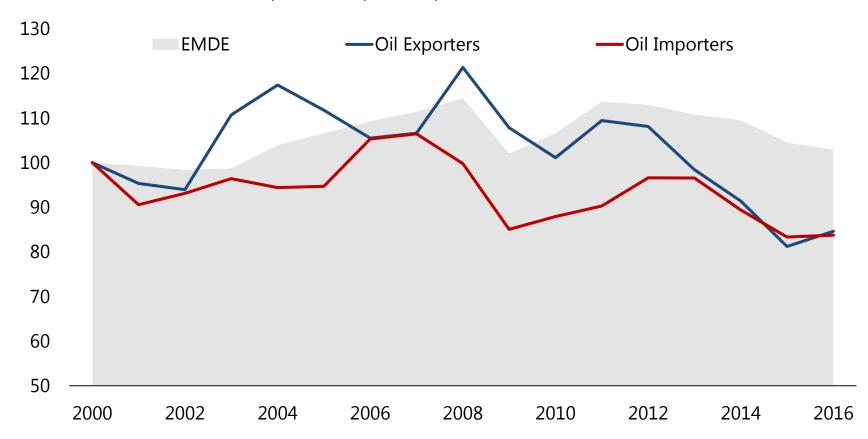




Structural reforms would support trade, leveraging better external conditions ...

Trade Openness

(Index 2000=100 of the sum of exports and imports as a percent of GDP in nominal terms)



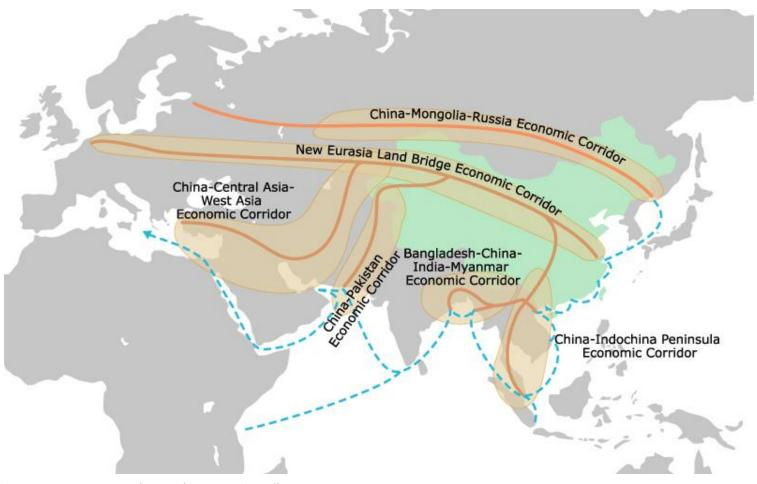


Sources: IMF October 2017 World Economic Outlook; and staff calculations.

Note: Afghanistan uses 2002 as its base year due to data issues. CCA = Caucasus and Central Asia; EMDE = Emerging and developing economies; MENAP = Middle East, North Africa, Afghanistan, and Pakistan.

... and fully capitalize on current integration opportunities

The Belt And Road Initiative: Six Economic Corridors Spanning Asia, Europe, and Africa



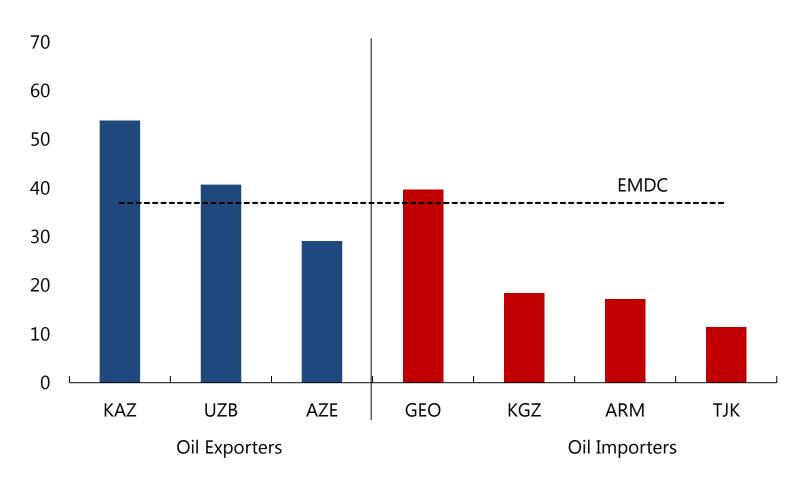


Source: Hong Kong Trade Development Council.

Adopting financial technology would boost growth and inclusiveness, but there are risks

Adults (+15 years old) With Bank Account

(Percent of the population, most recent value)





Source: World Bank.

Roadmap

Outlook, Opportunities, and Challenges

Maintaining Macroeconomic Stability

Securing Higher and More Inclusive Growth

Key Takeaways and IMF's Role

Takeaways

- Recovery continuing, but medium-term growth subdued
- Window of opportunity: better external conditions; Belt and Road Initiative; Uzbekistan; fintech
- > To capitalize on opportunity, countries need to take action:
 - ✓ More growth-friendly fiscal consolidation
 - ✓ Stronger monetary policy frameworks
 - ✓ Financial sector repair
 - ✓ Structural reforms
- Bold action would secure higher, more inclusive growth



IMF's role

Policy Analysis







Bilateral Engagement

- ✓ Monetary Policy Workshop, Joint Vienna Institute
- ✓ Peer-to-Peer Event, IMF Annual Meetings

Regional Cooperation

