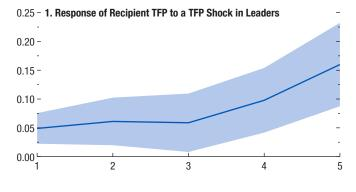
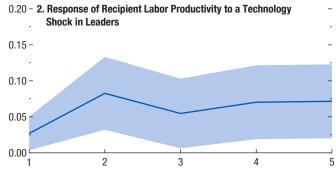
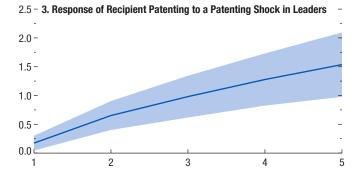
Figure 4.9. The Dynamics of Technology Diffusion (Percent)







Source: IMF staff estimates.

Note: TFP = total factor productivity. Blue shade denotes 90 percent confidence band. Impulse responses to a 1 percent TFP/labor productivity/patent shock estimated using local projections. X-axes denote years; t = 1 is the year of the shock.