

INTERNATIONAL MONETARY FUND

IMF Country Report No. 15/12

REPUBLIC OF MOZAMBIQUE

January 2015

THIRD REVIEW UNDER THE POLICY SUPPORT INSTRUMENT—STAFF REPORT AND PRESS RELEASE

In the context of the third review under the Policy Support Instrument, the following documents have been released and are included in this package:

- The Staff Report prepared by a staff team of the IMF for the Executive Board's consideration on a lapse of time basis, following discussions that ended on November 6, 2014, with the officials of Mozambique on economic developments and policies underpinning the IMF arrangement under the Policy Support Instrument.
 Based on information available at the time of these discussions, the staff report was completed on December 12, 2014.
- A Press Release

The documents listed below have been or will be separately released.

Letter of Intent sent to the IMF by the authorities of Mozambique*

Memorandum of Economic and Financial Policies by the authorities of Mozambique*

Technical Memorandum of Understanding*

*Also included in Staff Report

The policy of publication of staff reports and other documents allows for the deletion of market-sensitive information.

Copies of this report are available to the public from

International Monetary Fund • Publication Services
PO Box 92780 • Washington, D.C. 20090
Telephone: (202) 623-7430 • Fax: (202) 623-7201
E-mail: publications@imf.org Web: http://www.imf.org

Price: \$18.00 per printed copy

International Monetary Fund Washington, D.C.

INTERNATIONAL MONETARY FUND

REPUBLIC OF MOZAMBIQUE

December 12, 2014

THIRD REVIEW UNDER THE POLICY SUPPORT INSTRUMENT

KEY ISSUES

Context and policy challenges. Mozambique's macroeconomic performance remains robust, with strong growth and low inflation. In spite of the heightened risks from an uncertain global outlook, growth is expected to be broad-based in the medium term and boosted by the natural resource boom and infrastructure investment.

Short-term policy framework. The main short-term challenge is to maintain the growth momentum while preserving fiscal and debt sustainability. The 2014 fiscal stance is expansionary, and fiscal consolidation needs to be initiated in the 2015 budget to restore prudent fiscal management. While low international prices have dampened inflation, the Bank of Mozambique should stay vigilant and adhere to its medium-term inflation target. Key structural reform priorities include improving VAT and overall tax administration, continuing public financial management reforms, strengthening capacity for transparent public investment management and borrowing, and enhancing the business environment and financial sector development. Completion of the LNG contract negotiations is a critical milestone for the launch of this project, one of the largest in sub-Saharan Africa.

Medium-term reforms. Fiscal adjustment over the medium term will be essential to preserve debt sustainability and macroeconomic stability. This requires measures to contain current spending pressures while bringing investment to a more sustainable level. Structural reforms focusing on public financial management, monetary policy tools and banking supervision, and business facilitation should be implemented vigorously to sustain growth and render it more inclusive. With foreign aid likely to decline over the medium term, increased borrowing can provide additional resources for improving both Mozambique's physical infrastructure and human capital. To ensure the efficiency of investment and borrowing, further strengthening of investment planning and implementation, and debt management are essential.

Staff supports completion of the review. Program performance has been mixed. All but one quantitative assessment criteria for June 2014 were met. There were delays in implementing structural reforms.

Approved By David Robinson and Ranil Salgado

A staff team comprising Ms. Ross (head), Messrs. Inui, Medina, Xiao (all AFR), and Perone (SPR) visited Maputo during October 22-November 6, 2014. The mission met with Ministers Chang (Finance), Cuereneia (Planning and Development), Bias (Natural Resources), Namburete (Energy), Bank of Mozambique Governor Gove and other senior government officials. The mission also met with President-elect Nyusi, the presidential candidates from the two other large parties, development partners and representatives of civil society, and the private sector. It was assisted by Mr. Segura-Ubiergo (Resident Representative), Mr. Simione and Ms. Palacio (resident representative office). Messrs. Tivane (OED), Revilla and Blanco Armas (World Bank) participated in some of the policy discussions.

CONTENTS

BACKGROUND AND RECENT DEVELOPMENTS	4
ECONOMIC OUTLOOK AND POLICY DISCUSSIONS	10
A. Outlook and Risks	10
B. Fiscal Policy and Reforms	
C. Monetary Policy and Financial Sector Reforms	14
D. Investment Planning and Business Environment	16
PROGRAM ISSUES	17
STAFF APPRAISAL	17
вох	
1. GDP Rebasing	6
FIGURES	
1. Impact of Global Developments	7
2. Inflation and Monetary Developments	8
3. Fiscal Developments	9
TABLES	
1. Selected Economic and Financial Indicators, 2011-19	20
2. Government Finances, 2011-15	21
3. Government Finances, 2011-19	22
4. Monetary Survey, 2012-15	
5. Balance of Payments, 2012-19	24
6. Financial Soundness Indicators for Banking Sector, 2008-14	

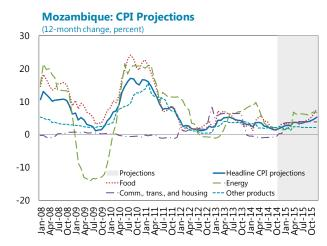
ANNEX

New Sector and Fiscal Laws for the Mining and Hydrocarbon Sectors	50
APPENDIX	
1. Letter of Intent	26
Attachment 1. Memorandum of Economic and Financial Policies	28
Attachment 2. Technical Memorandum of Understanding	47

BACKGROUND AND RECENT DEVELOPMENTS

1. Economic growth continues to be strong while inflation remains low.

Rebased national accounts were issued in July resulting in an 11 percent increase in the level of GDP for 2009, but only modest changes in the sectoral composition (Box 1). Real GDP expanded by 7.2 percent in the first half of 2014, led by the extractive industries, construction, manufacturing, utilities, and financial services. Helped by favorable import prices, including due to the appreciation of the metical against the South African rand, a bumper harvest that held down food prices,



and stability in administered prices (fuels, public transport, and utilities), 12-month consumer price inflation fell to 1.3 percent in October. The real effective exchange rate has been broadly stable since 2012.

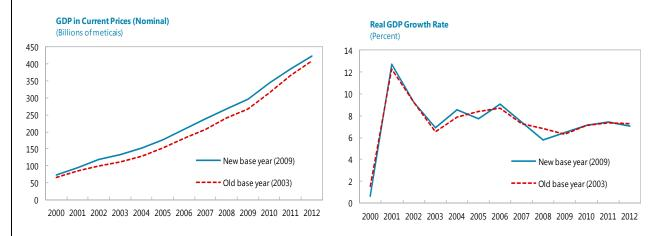


- 2. Budget implementation in the first half of the year was largely as anticipated, but the supplementary budget adopted in July implies a more expansionary fiscal stance than programmed. Staff project total expenditure in 2014 about 0.3 percent of GDP higher than expected during the 2nd PSI review, attributed to a 0.8 percent of GDP increase in current spending (mainly goods and services, and a slight increase in the wage bill), costs of holding the elections, and the political agreement with the main opposition party (Renamo) (see Paragraph 5), offset somewhat by a projected under-execution of investment. Given unchanged revenue projections and lower expected grants, this would result in a need for additional domestic bank financing of 1.1 percent of GDP. Preliminary data through September show revenue slightly lower, relatively low priority spending, and large other spending—likely related to the elections and the truce agreement; with slightly lower and late disbursements in external financing this led to a substantially higher use of domestic financing than programmed.
- 3. In the first half of 2014, the current account deficit narrowed by 15 percent compared with the same period last year, due to a slowing down of the investment activities by megaprojects. Exports revenues fell by 8.4 percent driven by lower commodity prices for both traditional and megaprojects exports, including for aluminum and coal, while imports fell by 7.5 percent. The Bank of Mozambique (BM) continued to strengthen its net international reserves (NIR) position, although its value in dollar terms experienced sizeable valuation losses owing to the strengthening of the U.S. dollar.

- 4. Program performance to date has been mixed.
- All but one assessment criteria (AC) through June were met, but more than half of the indicative targets for September were missed (MEFP Table 1). The targets for reserve money at both end-June and end-September were missed by small margins, but inflation remains in the low single digits and well below the BM's target range. Performance through September 2014 was mixed with 3 of 8 indicative targets (ITs) met, three missed by small margins (reserve money, government revenue and priority spending) and one (NIR) missed due to valuation losses. The target for net credit to government was missed by a significant margin due to slightly lower revenue, spending pressures and lower and delayed foreign financing.
- The structural agenda is advancing, but with delays: only 3 of 7 structural benchmarks (SBs) were met on time. There has been follow-up on three other SBs, but more time is needed to complete them, thus these have been rescheduled by 3-9 months. The June 2014 SB on the Integrated Investment Plan is out of reach in the near future due to deep capacity limitations.
- 5. The ruling party (Frelimo) won the presidential and parliamentary elections in mid-October 2014, but with a significantly reduced margin. President-elect Nyusi's new government is expected to take office in January or February 2015. A truce agreement between Frelimo and the main opposition party (Renamo) was signed in early September 2014, which has improved the security situation by putting an end to the disruptive clashes between the army and Renamo fighters. This agreement is likely to require additional spending to help integrate Renamo troops into the army and police or demobilize them.

Box 1: GDP Rebasing

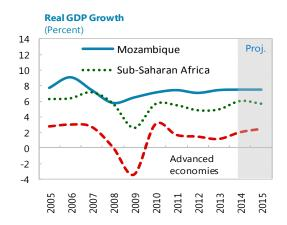
In July 2014, GDP data were revised upward by about 11 percent for 2009 with a switch from 2003 to 2009 as the base year. The changes in the real growth rates in the historical data series were marginal, and there were only modest changes in the sectoral composition. In contrast to large recent revisions in Ghana and Nigeria, the more modest changes in Mozambique are due to the short time lag between the current and previous base years (only 6 years) and the fact that coal production started only in 2011 after the new base year. Also, with the rebasing, the Statistics Institute (INE) adopted a new Classification of Economic Activities consistent with international standards: the changes in sectoral classification include the merger of agriculture and fisheries, a split between coal and natural gas under the category of extractive industry, and a split between transportation and communications. All figures in this report are based on the revised GDP data series.



INE has improved the quality of national accounts data over time, and further refinements are planned. A recent IMF TA mission suggested updating the estimated rates for the intermediate consumption for many products and activities once more data become available, particularly methodological improvements needed in the estimates of the output of the financial services sector and consumption of fixed capital in the government sector. Also, the compilation of quarterly GDP in current prices and based on expenditure approach would be helpful once the relevant data become available. Improvements in data sharing among government authorities, particularly between the Revenue Authority and INE, should be helpful to improve the quality of estimates, especially for industrial and financial sector activity.

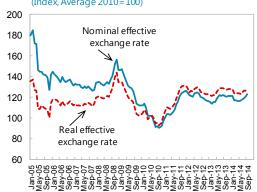
Figure 1. Mozambique: Impact of Global Developments

Despite weak global growth and floods in early 2013, Mozambique's growth outlook remains robust.



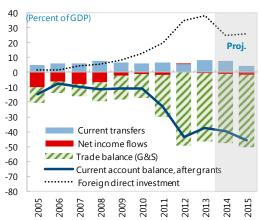
...while the metical has been broadly stable since 2012 in the low-inflation environment.

> **Nominal and Real Effective Exchange Rates** (Index, Average 2010 = 100)



The current account deficit declined somewhat in 2013, but continues to reflect sizeable investment imports by the natural resource sector since 2011-12.

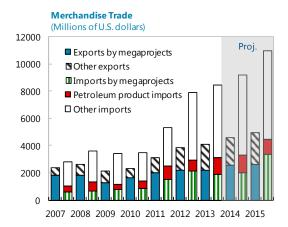
Current Account Balance and Foreign Direct Investment



Terms of trade gains reversed since 2012 due to weakening international commodity prices...



Megaprojects' strong export growth was counterbalanced by investment-related and fuel imports.



In the face of strong private capital inflows and import growth, the reserve cover was maintained at about 4 month of projected non-megaproject imports since 2010.

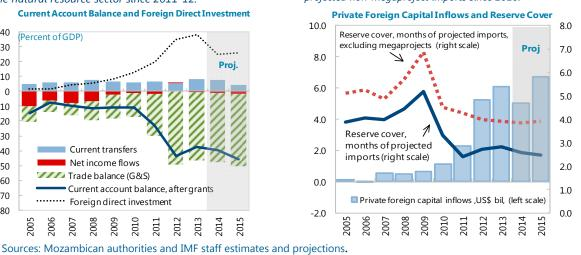
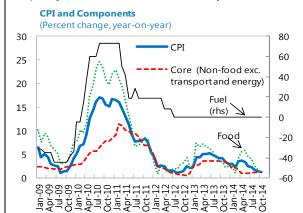


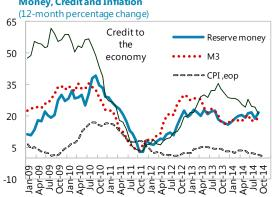
Figure 2. Mozambique: Inflation and Monetary Developments

Inflation has remained low since 2012, despite a temporary rise related to the floods in early 2013.



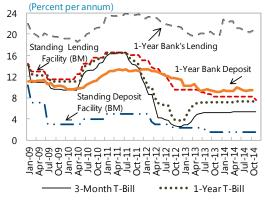
Slowing velocity and strong private sector credit signal financial deepening, but looser money growth since 2012 may generate some inflationary pressures.

Money, Credit and Inflation



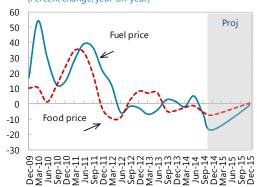
The BM's policy rates and the T-bill rates have been stable, but banks' lending rate remains very high.

Interest Rates



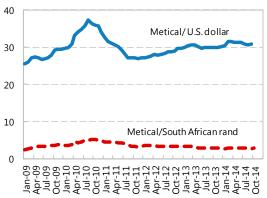
Low inflation was helped by favorable developments in international prices.

International Food and Fuel Price Change (Percent change, year-on-year)



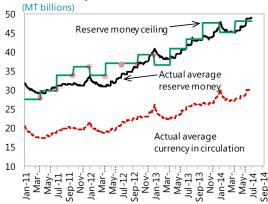
The Mt/\$ exchange rate has depreciated somewhat since mid-2011, while the rate against the rand has appreciated slightly.

Bilateral Exchange Rates



Reserve money exceeded its program targets slightly in June 2014 as currency in circulation picked up.

Reserve Money

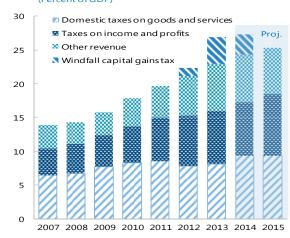


Sources: Mozambican authorities and IMF staff estimates and projections

Figure 3. Mozambique: Fiscal Developments

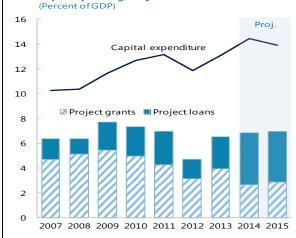
Windfall capital gains tax receipts in 2012-14 added to buoyant revenue collections but are not expected to continue.

> **Revenue Collection** (Percent of GDP)



External loans are gradually replacing grants for the financing of capital spending.

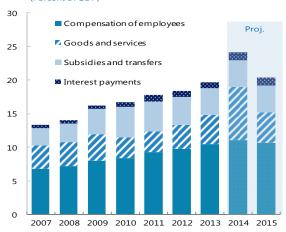
Capital Spending, Project Grants and Loans



Sources: Mozambican authorities and IMF staff estimates and projections.

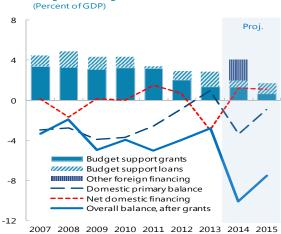
Election and other one-off expenses are major drivers of higher current spending in 2014.

> **Domestic Current Expenditures** (Percent of GDP)



The swing in the domestic primary balance (and net domestic financing) reflects windfall revenues in 2013-14.

Budget Financing



ECONOMIC OUTLOOK AND POLICY DISCUSSIONS

A. Outlook and Risks

- 6. Mozambique's economic outlook remains favorable. In the medium term, growth is projected to be broad-based and remain at 7½-8 percent. Although coal production is expected to stay flat in 2015, growth is projected to be led by construction of megaprojects and infrastructure investments, transport and communications, large-scale agriculture, and financial services. Inflation is projected to remain within the BM's target range of 5-6 percent. The large investments in natural resource projects financed by foreign direct investment (FDI) and private funding will continue to dominate the balance of payments, further widening the current account deficit to 50 percent of GDP over the next 4-5 years with the construction of the gas liquefaction plants.
- 7. Mozambique's medium-term policy agenda remains focused on maintaining macroeconomic stability, investing in infrastructure and social sectors, fostering inclusive growth and capacity building. Preparations for a successful transition to a resource-rich era will need to shift into higher gear under the new government. At the same time, improvements in the business climate to facilitate the development of non-resource sectors such as agriculture will be important for increasing agricultural productivity and job creation in the private sector as currently 80 percent of the labor force work in agriculture and population growth is high. A new household survey is underway with results expected in the second half of 2015 that should provide a strong basis for a new poverty reduction and medium-term development strategy to be formulated by the new government.
- 8. Economic risks remain moderate, but downward risks have risen. Lower-thanexpected international coal prices and high transport costs have caused mining companies to suffer losses on their exports. Unless coal prices recover and costs are contained, production expansions originally planned after the new Nacala railway becomes operational in early 2015 may be postponed. A further weakening in the outlook for international gas prices could also affect other major megaproject plans. In August 2014 the government obtained parliamentary authorization to negotiate, by end-2014, with the gas companies the fiscal and other contractual terms of the Rovuma basin LNG project associated with concession contracts for oil and gas exploration and development. This is a private investment project financed by FDI and project finance instruments, and includes production sharing with ENH, the public hydrocarbon company. At a cost of at least \$40 billion (or 2.5 times estimated 2014 GDP) for the first phase of the project, which could be expanded to \$100 billion later on, it is one of the largest projects in sub-Saharan Africa. As LNG production is expected to start only in 2020 and government mining revenue will remain small for the next decade, these short-term developments have little effect on the budget in the near term. If the broader risks to growth materialize, fiscal consolidation would become more difficult, but the risk of debt distress would likely remain moderate.

9. In view of recent program performance and the economic outlook, staff and the authorities updated understandings on the macroeconomic policy mix for 2015. The main objectives are to slow



the recent rapid expansion of government expenditure in order to maintain fiscal sustainability, preserve a low-inflation environment while facilitating private economic activity and access to credit, and reinvigorating the structural reform agenda.

B. Fiscal Policy and Reforms

10. The authorities and staff reached an understanding that the 2015 budget needs to reverse the 2014 expansion and return to a more prudent policy stance. The draft 2015 budget envisages lowering current spending by 1.1 percentage points of GDP compared to 2014 projections (excluding one-off spending in 2014 related to the elections and EMATUM) and reducing the (still high) level of domestically financed investment. This expenditure containment, coupled with continued efforts to broaden the revenue base, would reduce the domestic primary deficit in 2015 by 2 percentage points of GDP and the overall fiscal deficit after grants by 3 percent. This should be achievable in a manner that protects social spending such as basic health and education and social assistance programs.

Tax Revenue

11. Total revenue is projected to reach 25.4 percent of GDP in 2015. This increase is consistent with Mozambique's past performance which averaged an annual increase of tax revenues of

MEFP ¶28-30

1¼ percentage points of GDP during 2010-14. The authorities plan to achieve continued revenue

growth through broadening the taxpayer base, improving efficiency, and audits. Ongoing efforts include registering taxpayers in the electronic tax payment (e-Tax) system and expanding e-Tax beyond the value added tax (VAT) and the simplified small tax payer regime, and modernizing the organizational structure of the Tax Authority to improve its efficiency. The revised fiscal regime for the new mining and hydrocarbon laws have been approved by parliament in

Mozambique: Key Fiscal Indicators

	2011	2012	2013		2014		2015					
				CR	IMF Revised	IMF						
	Act.	Act.	Act.	14/148	Proj.	Neutral ¹	Proj.					
	(Percent of GDP, unless otherwise stated)											
Total revenue	19.7	22.4	26.9	27.3	27.3	24.3	25.4					
of which capital gain tax	0.0	1.2	3.9	3.0	3.1	0.0	0.0					
Total expenditure and net lending	31.9	31.4	34.9	41.6	41.9	39.0	36.4					
of which current expenditures	17.8	18.5	19.7	23.3	24.1	21.2	20.4					
Overall balance, before grants	-12.4	-9.1	-8.1	-14.3	-14.5	-14.7	-11.1					
Grants	7.4	5.2	5.3	5.2	4.0	4.0	3.6					
Overall balance after grants	-5.0	-4.0	-2.8	-9.2	-10.6	-10.8	-7.5					
Net external financing	3.5	3.3	5.8	9.2	9.4	7.3	6.4					
Net domestic financing	1.5	0.7	-3.0	-0.1	1.2	3.5	1.1					
Memorandum items:												
Domestic primary balance	-2.8	-1.0	0.9	-3.0	-2.9	-3.7	-0.9					
Real GDP growth (percent)	7.4	7.1	7.4	8.3	7.5	7.5	7.5					
Average CPI inflation (percent)	10.4	2.1	4.2	4.6	2.6	2.6	5.0					

Sources: Mozambican authorities and IMF staff estimates and projections.

August 2014, albeit some provisions do not reflect best international practice (Annex 1).

¹ IMF Neutral adjusts for one-off receipts and expenses. Revenues exclude USD 520 million windfall (Mt 16,064 million), while expenditures exclude EMATUM (Mt 10,920 million), and a portion of election-related expenditures (Mt 4,209 million).

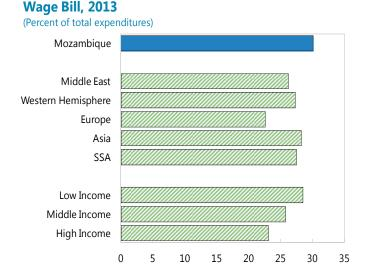
- 12. The authorities continue to strengthen tax administration, especially on the management of VAT refunds, which has become a serious concern to the private sector. The 2015 VAT collection will be administrated on a net (of refund requests) basis. The authorities, in consultation with the private sector, are preparing the securitization of the stock of unpaid VAT refund requests, projected at \$250-300 million by end-2014. A private placement covering the whole refund backlog is expected in the first quarter of 2015.
- 13. The authorities and staff reached an understanding to include an ex-ante rule for the use of windfall revenue in the draft 2015 Budget Law. Staff reiterated past advice to establish an explicit budget rule for the use of above-budget revenue. Without such an explicit rule in place, the windfall capital gains tax receipts in 2013-14 were quickly allocated to expenditures, and partially on recurrent spending. The authorities agreed to include in the 2015 budget document an explicit commitment to spend additional windfall revenue on infrastructure investments (consistent with implementation capacity) and debt reduction, although they emphasized the need for an exit clause for national emergencies or cash flow difficulties associated with temporary shortfalls in external budget support. Staff also stressed the importance of developing an effective medium-term fiscal framework to define a fiscal anchor and guide the allocation of resources.

Expenditure

- 14. Total expenditure in the draft 2015 budget is 4.5 percentage points of GDP lower than in 2014. The consolidation is achieved through several factors.
- One-off spending in 2014 related to bringing on-budget the quasi-fiscal operations of EMATUM (1.9 percent of GDP) and to the elections (0.6 percent of GDP) would not continue in 2015.
- The government plans to reduce the wage bill by 0.4 percentage points of GDP through a deceleration in the pace of new hiring; payment of wages via direct bank transfer in order to prevent circumvention of the salary fund; enhancing the control of overtime pay; and verification of the civil servants registry (e-CAF) in 2015.
- Public investment projects will be subject to a more rigorous assessment process to limit
 investment spending and the associated external borrowing, while enhancing investment
 efficiency. This would reduce investment spending and net lending by 1.8 percentage points
 of GDP (of which 0.7 percent is domestically financed) to a level of 16 percent, which is still
 high by international comparison.

15. Mozambique's public sector wage policy needs to be reformed to ensure sustainability in the medium term. Staff noted that the government wage bill has been growing at more than 20 percent per year on average for the last 5 years and is projected to reach 11.1 percent of GDP in 2014, high by international comparison. The authorities noted that this is partly due to substantial hiring in the social sectors and wage increases before the elections. They agreed on the need to gradually reduce the relative size of the wage bill over time.

16.

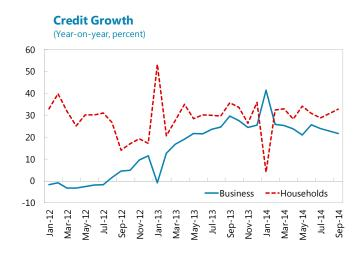


The authorities are strengthening their supervision of public enterprises. The Ministry of Finance will submit a report covering all 14 fully state-owned enterprises (SOEs) to the Council of Ministers by end-December 2014. These reports have been largely descriptive in the past, and staff have recommended to strengthen their analytical content, but the authorities noted capacity constraints. Four of the six largest SOEs already published MEFP ¶35 their 2013 annual reports and the remaining two large are finalizing them. For the about 120 public corporations supervised by the State Shareholding Management Institute (IGEPE), a draft Law on the Corporate Sector of the State (SEE) was prepared. The government plans to consolidate its participation in enterprises over the medium term, including through privatization and liquidation. EMATUM, while an SEE, is subject to the stricter financial controls of the SOE framework; in July 2014 it submitted quarterly operating and financial reports to the Ministries of Finance and Fisheries. The government commissioned an external audit of EMATUM's 2013 accounts by an international audit firm, which is to be published (by end-2014) as will future audited annual reports.

17. The authorities are taking steps to strengthen the management of fiscal risks. The recent fiscal transparency assessment highlighted the presence of considerable fiscal risks stemming from reliance on donor support for external financing, susceptibility to exogenous shocks from natural disasters, activities of public enterprises, major and multi-annual contracts for infrastructure, guarantees granted, contingent MEFP ¶25 liabilities and quasi-fiscal activities. To address these vulnerabilities, a World Bank mission in November 2014 provided assistance in the design of a Fiscal Risk Unit (FRU) in the MF, which is to be set up by March 2015. The FRU will be tasked with preparing a comprehensive statement on fiscal risks for inclusion in the annual budget documents, but will need time and significant training to become operational.

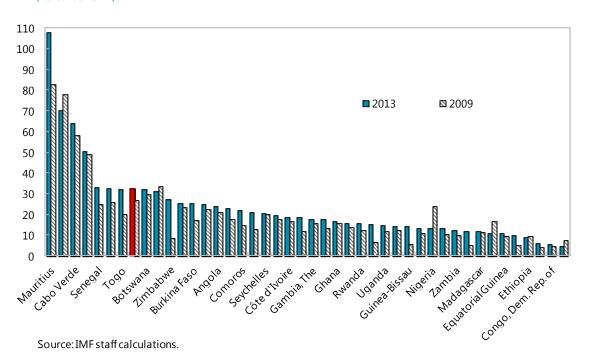
C. Monetary Policy and Financial Sector Reforms

18. The BM's policy stance in 2015 aims at safeguarding a low inflation environment while lowering private sector borrowing costs. With a favorable inflation outlook, the BM will target a slightly slower reserve money growth in 2015 than in 2014, which should bring about some moderation in broad money and credit growth. Staff suggested that, following several years of rapid credit expansion, private sector credit as a share of GDP stands among the highest in Sub-Saharan Africa. Staff

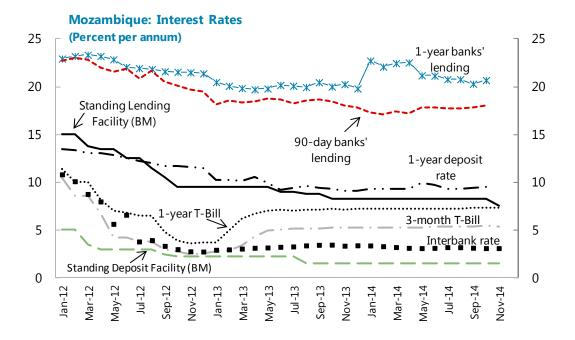


noted that the limited access to credit by small and medium-sized enterprises (SMEs) and the high borrowing costs are mainly due to structural rigidities, and reforms to promote competition, transparency, and financial literacy such as the establishment of private credit registries, should help lower the credit risk to banks and the cost to borrowers over time. The BM reiterated its priority of promoting access of credit by SMEs, but agreed to stay vigilant and stand ready to dampen monetary expansion should exogenous factors push inflation above its medium-term target of 5-6 percent.

Credit to Private Sector in Sub-Saharan African Countries (Percent of GDP)



19. The BM continues to strengthen its inflation analysis and forecasting capacity, and enhance the monetary policy operations framework. It has made good progress in developing a new inflation forecasting model. The BM cut its standing lending facility (FPC) rate by 75 basis points to 7½ percent in early November, narrowing the corridor between the FPC and the standing deposit facility (FPD) rates (to a still wide 600 basis points) in an effort to enhance its influence on the interbank market. The reform towards allowing T-bonds as collateral in money market operations has experienced lengthy delays. Staff noted the importance of this step in developing domestic financial markets, and the BM and the Stock Exchange committed to resolving the remaining legal and IT issues and complete this reform by September 2015.



20. The banking sector remains overall healthy and reforms are continuing to strengthen bank supervision and crisis management tools. Bank soundness indicators suggest that banks are well capitalized and stress tests also suggest that the banking system is resilient, with credit portfolio concentration remaining the main source of risk. The definition of non-performing loans (NPLs) was aligned to international standards as of January 2014, and recent data based on the new definition show only marginally higher levels of NPLs. The BM performs regular home-host supervisions with partner authorities to monitor contagion risks.. A simulation exercise of the Financial Sector Contingency Plan is planned for early 2015 with the support of the World Bank, while the operationalization of the Deposit Insurance Fund has experienced further delays over its appropriate size and the contribution mechanism.

21. The implementation of the 2013-22 Financial Sector Development Strategy (FSDS)

has had a slow start. The BM and the stock exchange have now launched education programs to promote financial literacy, which includes broadcasts on TV and radio and lectures throughout the

MEFP ¶47, 48

country. The BM drafted several regulations aiming at promoting access to banking services and protecting mobile banking customers and is formulating a National Financial Inclusion Strategy. The Law on the Creation of Private Credit Registry Bureaus was submitted to the Parliament in February and is awaiting approval. The drafting of a Movable Collateral Bill, which will be key to facilitating access to credit by SMEs, has been delayed due to a lack of experience in this area. The implementing regulation of the Law on AML/CFT, was approved by the Council of Ministers in August 2014 and the BM's Directive for commercial banks on AML/CFT is expected to be approved by March 2015.

D. Investment Planning and Business Environment

- **22.** Capacity development in investment planning and project evaluation is an urgent priority. The structural benchmark on refining the Integrated Investment Program (IIP) by end-June 2014 was missed due to difficulties in collecting and processing information from a large pool of investment projects from line ministries, reflecting capacity constraints as well as delayed technical assistance. As a first step to improve the decision making process on investment, the government agreed to strengthen the Investment Evaluation Committee, which has been inactive to date, and mandate a technical assessment by this Committee for any new public investment project to be considered for or included in the 2016 and subsequent budgets of a value of \$50 million or more.
- 23. Steps to strengthen public debt management are also being taken. The government prepared an update of the DSA in October 2014 and expanded the coverage of the DSA and public debt and budget execution reports to include government guarantees; weaknesses include the quality of debt data, internal consistency and analysis. The government acknowledged the need to monitor and assess the probability and impact of potential default of these guarantees. The Debt Management Strategy will be reviewed by end-June 2015. Staff stressed the need to strengthen the institutional coordination between public investment planning and debt management.
- 24. The business climate is improving slowly, although there is still a lot of room for enhancing the enabling environment for private business activity.

 Mozambique improved its ranking from 142nd in 2014 to 127th (out of 189) in the World Bank's "Doing Business 2015" index, the largest gain by Mozambique in recent years. This is the result of improvements in the areas of starting a business, construction permits and registering property. Going forward, the authorities are implementing the Business Environment Improvement Strategy (2013-17), which aims to speed

up the registration and licensing of economic activities, with an electronic platform for registration and licensing services of new businesses already launched and a unified website for all information related to legislation, procedures, required documents, and complementary services planned in 2015. Further improvements will be essential in access to credit, contract enforcement, resolving insolvency and access to electricity.

PROGRAM ISSUES

- 25. A waiver is requested for the non-observance of one assessment criterion for June 2014 and modifications are proposed for three ACs and one IT for December 2014, to reflect recent developments. A waiver for the non-observance of the assessment criterion on reserve money at end-June 2014 is requested on the basis that the deviation was minor and has not harmed the achievement of the program's objectives.
- 26. It is also proposed to reschedule three SBs, and replace the missed end-June SB with an alternative measure to achieve the same objective.
- The end-October 2014 SB on finalizing and operationalizing the IT application for tax payments through banks for VAT and ISPC is proposed to be rescheduled to June 2015 and broadened. The authorities are making progress in piloting tax payments through banks with several tax offices and commercial banks, and have decided to broaden the scope of the IT application to include payments of income taxes.
- The end-December 2014 SB on the payment or securitization of the stock of valid VAT reimbursement requests submitted up to end-2013 is proposed to be rescheduled to end-March 2015 as the authorities are making progress in designing the securitization operation with external technical assistance and have decided to broaden the scope to all VAT reimbursement requests submitted up to end-2014.
- The end-December 2014 SB on establishing a movable collateral registry is proposed to be rescheduled to September 2015 as technical work has started with external assistance but more time will be needed due to the complexity of the subject.
- The missed SB on the IIP is proposed to be replaced by a remedial action as described in paragraph 22.
- 27. ACs (for end-June 2015), ITs and SBs through end-2015 are proposed (MEFP Tables 2 and 4).

STAFF APPRAISAL

28. Mozambique's economy remains strong and resilient, but performance under the PSI-supported program has been mixed. The government's policies have been able to support growth while maintaining low inflation. All but one assessment criteria for June 2014 were met, and while the target on reserve money was missed by a small margin, inflation has remained well below the BM's target range. Developments in the third quarter were more mixed, due to fiscal slippages. The implementation of the structural reform agenda has experienced delays and should be reinvigorated, including by completing the re-phased structural reforms on a timely basis in order to make steady progress on the key objectives of the program.

- **29. Mozambique's economic outlook remains strong and growth is broad-based, yet downward risks have risen.** Lower-than-expected international coal prices and high transport costs may postpone the coal sector's production expansion plans, and a substantial weakening of global gas markets could affect the planned massive LNG investments. As mining revenue is currently still small, these developments have little effect on the budget in the near term, and the risk of debt distress is likely to remain moderate. The most important challenge remains making growth more inclusive through enhancing agricultural productivity and job creation in the private sector.
- **30.** After the spending surge leading up to the elections, fiscal policy needs to return to a more prudent stance in 2015. The draft budget contains appropriate revenue efforts and expenditure restraint, but it will need to be endorsed by the new government in early 2015 and approved by parliament.
- 31. The monetary policy stance aims to promote private sector credit in a low inflation environment and was helped by external factors in 2014, but the BM needs to stay vigilant to keep inflation to its medium-term target and build foreign reserves to maintain an adequate import cover. Staff welcome the recent narrowing of the interest rate spread between the BM's lending and deposit facilities as a step in the right direction. The authorities, including the BM, should step up the implementation of measures needed to remove the structural obstacles that inhibit the development of financial markets.
- 32. The authorities achieved commendable improvements in the "Doing Business 2015" indicators, but the room for further improvements remains significant and the implementation of structural reforms across a broad spectrum of areas needs to be invigorated. This includes in particular ongoing PFM reforms and the identification of fiscal risks, revenue administration (in particular clearing the VAT refund backlog), supervising public enterprises, deepening money and capital markets, and strengthening the authorities' banking supervision and financial contingency framework. Building institutional capacity will be important to prepare for managing the future LNG boom.
- **33.** Capacity development in investment planning and project evaluation is an urgent priority. The expected gradual move from traditional donor financing to other borrowing requires the authorities to take charge of project analysis and selection, and monitor project implementation closely to ensure value-for-money. Transparency of decision making and adherence to due process in investment planning, selection and financing based on the country's

economic and social priorities need to be strengthened, and the authorities should closely monitor the related debt dynamics and preserve debt sustainability.

34. Staff recommends the completion of the third PSI review. Program performance has been mixed recently, but with the envisaged fiscal adjustment in 2015 and renewed vigor in structural reforms the economic outlook remains strong. The attached MEFP outlines the macroeconomic objectives and policies for the period ahead. Staff supports a waiver for the nonobservance of the assessment criterion on reserve money at end-June 2014 on the basis that the deviation was minor and has not harmed the achievement of the program's objectives. Other structural reforms are ongoing, albeit with slower progress than anticipated. Staff also supports the authorities' request to modify the end-December assessment criteria and indicative target as these would be consistent with the achievement of the program's objectives.

	2011	2012	2013		2014		2015	2016	2017	2018	20:
	Act.	Act.	CR 14/148	Est.	CR 14/148	Proj.		Р	rojections		
			(Annua	l percen	tage change, ι	unless oth	erwise inc	dicated)			
National income and prices											
Nominal GDP (MT billion)	385	424	461	470	528	526	595	680	774	882	10
Nominal GDP growth	11.5	10.2	13.0	10.9	14.4	11.9	13.1	14.1	13.8	14.0	1
Real GDP growth	7.4	7.1	7.1	7.4	8.3	7.5	7.5	8.1	7.8	8.0	
GDP per capita (US\$)	539	590	593	605	645	637	694	752	817	891	
GDP deflator	3.8	2.9	5.5	3.2	5.6	4.1	5.2	5.6	5.6	5.6	
Consumer price index (annual average)	10.4	2.1	4.2	4.2	4.6	2.6	5.0	5.6	5.6	5.6	
Consumer price index (end of period)	5.5	2.2	3.0	3.0	6.0	3.0	5.5	5.6	5.6	5.6	
Exchange rate, MT per US dollar, eop	27.3	29.8	29.9	30.1							
Exchange rate, MT per US dollar, per.avg.	29.1	28.5	30.1	30.1		•					
xternal sector											
Merchandise exports	33.6	23.6	8.4	6.9	17.7	11.8	7.5	8.2	26.3	17.1	
Merchandise exports, excluding megaprojects	65.8	48.4	12.4	17.6	0.4	4.2	13.8	7.7	10.5	10.3	
Merchandise imports	52.8	47.2	8.5	7.3	15.6	8.5	19.2	12.5	4.8	20.0	
Merchandise imports, excluding megaprojects	46.2	50.8	8.6	13.6	8.7	9.5	5.5	8.8	8.8	8.3	
Terms of trade	2.8	-5.7	-9.2	-9.0	-2.6	-3.3	1.5	-0.7	-1.2	-0.2	
Nominal effective exchange rate (annual average)	12.4	7.6	•••	-1.7		•••		•••	•••		
Real effective exchange rate (annual average)	19.8	5.5	•••	-0.4	•••	•••			•••		
			(Annua	ıl percen	tage change, ı	unless oth	erwise ind	dicated)			
Money and credit											
Reserve money	8.5	19.7	15.7	15.7	17.0	19.0	18.5	15.6	15.6	15.4	
M3 (Broad Money)	9.4	29.4	16.3	16.3	18.5	18.1	19.0	15.9	15.4	15.6	
Credit to the economy	6.4	19.9	28.7	28.7	20.7	21.2	18.0	15.0	15.0	14.9	
(Percent of GDP)	25.5	27.8	32.9	32.2	34.7	34.9	36.4	36.7	37.1	37.4	
					(Percent o	of GDP)					
nvestment and saving	24.7		F0.1	40.5	40.0	40.0		4	55.3	62.0	
Gross domestic investment	31.7	51.4	50.1	49.5	49.8	49.0	54.1	57.4	55.3	63.8	
Government	14.1	12.9	15.5	15.2	18.3	17.8	16.0	16.0	15.7	15.4	
Other sectors	17.6	38.5	34.5	34.3	31.5	31.2	38.1	41.4	39.6	48.3	
Gross domestic savings (excluding grants)	2.1 1.9	4.1 3.9	7.5 7.4	8.8 7.2	-0.5 4.0	6.8 3.2	6.0 5.0	7.6 5.4	10.0 6.1	7.4 6.8	
Government	0.2		0.1			3.6			3.8	0.6	
Other sectors	-29.6	0.2 -47.2	-42.6	1.6 -40.7	-4.5 -50.3	-42.2	1.1 -48.1	2.2 -49.8	-45.4	-56.4	
External current account, before grants External current account, after grants	-29.6	-47.2	-42.6	-40.7	-30.3 -46.9	-39.4	-46.1 -45.7	-49.6 -47.6	-43.4	-54.5	
External carrent account after grains	20.2	15.0	33.3	377	10.5	33	.5.,		15.5	33	
Government budget											
Total revenue ¹	19.7	22.4	27.5	26.9	27.3	27.3	25.4	25.5	25.6	25.7	
Total expenditure and net lending	31.9	31.4	35.6	34.9	41.6	41.9	36.4	36.0	35.2	34.3	
Overall balance, before grants	-12.4	-9.1	-8.3	-8.1	-14.3	-14.1 4.0	-11.1	-10.6	-9.6	-8.7 2.9	
Total grants	7.4	5.2	5.4	5.3	5.2		3.6	3.3	3.1		
Overall balance, after grants Domestic primary balance, before grants	-5.0 -2.8	-4.0 -1.0	-2.8 0.9	-2.8 0.9	-9.2 -3.0	-10.1 -2.9	-7.5 -0.9	-7.3 0.1	-6.5 0.7	-5.8 1.1	
External financing (incl. debt relief)	3.5	3.3	7.0	5.8	9.2	9.4	6.4	6.1	5.6	5.1	
Net domestic financing	1.5	0.7	-3.0	-3.0	-0.1	1.2	1.1	1.2	0.8	0.7	
Privatization	0.0	0.0	0.0	0.0	0.0	0.0	0.0	0.0	0.0	0.0	
- Trodization											
Total public debt ²	37.5	41.1	53.1	52.3	56.5	56.8	60.9	61.8	61.5	60.3	
Of which: external Of which: domestic	31.2 6.3	35.5 5.6	44.2 8.9	43.5 8.8	49.2 7.3	48.4 8.4	51.1 9.8	52.0 9.8	52.1 9.4	51.4 9.0	
of which, domestic	0.5	5.0							5.4	5.0	
advantal comment account to force and	2.000	7.000			J.S. dollars, un				10.500	14.070	
xternal current account, before grants	-3,922	-7,023	-6,523	-6,352	-8,592	-7,119	-9,043	-10,409			-10
external current account, after grants	-3,059	-6,484	-6,048	-5,893	-8,007	-6,655	-8,599	-9,947	-10,082	-14,175	-10
Overall balance of payments	323	177	390	396	400	120	249	375	671	91	
Net international reserves (end of period) ³	2,239	2,605	2,996	2,996	3,397	3,117	3,367	3,742	4,413	4,504	
iross international reserves (end of period) ³	2,428	2,799	3,192	3,192	3,591	3,310	3,524	3,863	4,497	4,552	!
Months of projected imports of goods and nonfactor services	2.4	2.7	2.5	2.8	2.6	2.6	2.5	2.5	2.3	2.1	
Months of projected imports of goods and nonfactor	3.0	4.0	4.2	3.9	4.4	3.8	3.9	3.9	4.2	4.0	

Sources: Mozambican authorities; and IMF staff estimates and projections.

 $^{^{1}\,\}mathrm{Net}$ of verified VAT refund requests.

² Consistent with DSA definition, the nonconcessional Portuguese credit line is included under the external debt. Domestic debt projections include planned securitization of VAT refund backlog in the amount of MT 8 billion in 2015. 3 Includes disbursements of IMF resources under the ESF and August 2009 SDR allocation.

Table 2. Mozambique: Government Finances, 2011-15

(Billions of Meticais)

	2011	2012	2013	201	2015	
_					· .	
	Act.	Act.	Act.	2nd Rev. CR14/148	Proj.	Proj.
Fotal revenue ¹	75.8	94.8	126.6	144.0	144.0	1517
Tax revenue	66.2	80.9	126.6 107.6	123.1	123.2	151.0 128.6
Income and profits	24.9	36.8	55.8	57.2	57.2	54.0
Capital gain tax	0.0	5.0	18.6	16.1	16.2	0.0
Others	24.9	31.7	37.3	41.2	41.1	54.0
Goods and services ¹	33.0	33.3	38.3	49.4	49.4	55.8
Of which: on petroleum products	4.7	1.3	2.2	2.5	2.5	33.0
International trade	6.7	7.6	10.0	10.8	10.8	12.2
Other	1.5	3.2	3.5	5.7	5.7	6.6
Nontax revenue	9.6	14.0	19.0	20.8	20.8	22.4
Total expenditure and net lending	122.8	133.1	164.2	219.5	220.6	216.9
Current expenditure	68.5	78.3	92.6	123.1	126.9	121.4
Compensation to employees	35.7	41.5	49.5	57.9	58.4	63.4
Goods and services ¹ Of which: Maritme security	12.1 	15.1 	20.4	37.4 10.2	41.6 10.2	27.3
Interest on public debt	3.6	4.1	4.0	7.0	6.1	6.9
Domestic	2.6	2.9	2.2	3.7	3.5	4.2
External	1.0	1.2	1.7	3.3	2.6	2.7
Transfer payments	17.2	17.5	18.8	20.7	20.8	23.7
Capital expenditure	50.6	50.4	61.6	83.8	76.1	82.7
Domestically financed	20.3	24.7	33.6	43.1	40.0	41.2
Externally financed	30.3	25.6	28.0	40.7	36.1	41.5
Net lending	3.7	4.5	10.0	12.7	17.5	12.8
Domestically financed	0.4	-0.4	-0.3	8.0	0.8	0.9
Externally financed loans to public enterprises	3.3	4.9	10.3	11.8	16.7	11.9
Unallocated revenue (+)/expenditure (-) ²	-0.8	-0.4	-0.5	0.0	0.0	0.0
Domestic primary balance, before grants, above the li	-10.7	-4.1	4.2	-16.0	-15.2	-5.5
Overall balance, before grants	-47.8	-38.7	-38.1	-75.6	-76.6	-65.9
Grants received	28.6	21.9	24.9	27.2	20.9	21.2
Project support	16.4	13.3	18.5	18.8	14.0	17.2
Budget support	12.3	8.7	6.4	8.4	6.9	4.0
Overall balance, after grants	-19.2	-16.8	-13.1	-48.4	-55.7	-44.7
Net external financing	13.5	13.8	27.1	48.8	49.3	38.3
Disbursements	14.6	15.4	29.6	52.6	53.2	42.4
Project	10.5	6.7	12.2	21.6	22.1	24.
Nonproject support	4.1	8.7	17.5	20.1	20.1	18.3
Cash amortization	-1.1	-1.6	-2.5	-3.9	-3.9	-4.:
Net domestic financing	5.7	2.9	-13.9	-0.4	6.4	6.4
Memorandum items:						
Overall balance excluding windfall receipt	-19.2	-21.8	-31.7	-64.5	-71.8	-44.
Gross aid flows	41.7	35.1	48.3	58.1	50.2	58.5
Budget support	13.1	12.5	13.6	16.6	10.4	10.2
Nonbudget support	28.6	22.6	40.1	50.3	48.7	51.0
Project support	26.9	20.0	30.7	40.4	36.1	41.5
Concessional loans to public enterprises	1.8	2.6	9.4	9.9	12.6	9.5

Sources: Mozambican authorities; and IMF staff estimates and projections. ¹VAT presented on a net basis (collection minus requested VAT refunds).

 $^{^{2}\}mbox{Residual}$ discrepancy between identified sources and uses of funds.

Table 3. Mozambique: Government Finances, 2011-19

(Percent of GDP)

	2011	2012	2013	20	14	2015	2016	2017	2018	2019
	Act.	Act.	Act.	2nd Rev. CR14/148	Proj.			Project	ions	
					(Percent o					
Total revenue ¹	19.7	22.4	26.9	27.3	27.3	25.4	25.5	25.6	25.7	25.9
Tax revenue Nontax revenue	17.2 2.5	19.1 3.3	22.9	23.3 3.9	23.4 4.0	21.6 3.8	21.7	21.8 3.8	21.9 3.8	22.
Nortax revenue	2.5	3.3	4.0	5.9	4.0	3.0	3.8	3.0	3.0	3.
Total expenditure and net lending	31.9	31.4	34.9	41.6	41.9	36.4	36.0	35.2	34.3	33.
Current expenditure	17.8	18.5	19.7	23.3	24.1	20.4	20.0	19.5	18.9	18.
Compensation to employees	9.3	9.8	10.5	11.0	11.1	10.7	10.2	9.8	9.5	9.
Goods and services ¹	3.1	3.6	4.3	7.1	7.9	4.6	4.4	4.1	3.8	3.
Of which: Maritme security	0.0	0.0	0.0	1.9	1.9	0.0				
Interest on public debt	0.9	1.0	8.0	1.3	1.2	1.2	1.5	1.6	1.6	1.
Transfer payments	4.5	4.1	4.0	3.9	4.0	4.0	4.0	4.0	4.0	4.
Capital expenditure	13.1	11.9	13.1	15.9	14.5	13.9	13.4	12.2	12.1	11.
Domestically financed	5.3	5.8	7.1	8.2	7.6	6.9	6.7	6.9	7.2	7.
Externally financed	7.9	6.0	6.0	7.7	6.9	7.0	6.7	5.3	4.9	4.
,										
Net lending	1.0	1.1	2.1	2.4	3.3	2.1	2.6	3.5	3.4	3.
Domestically financed	0.1	-0.1	-0.1	0.2	0.2	0.2	0.2	0.1	0.1	0.
Externally financed loans to public enterprises	0.8	1.1	2.2	2.2	3.2	2.0	2.5	3.3	3.2	3.
Unallocated revenue (+)/expenditure (-) ²	-0.2	-0.1	-0.1	0.0	0.0	0.0	0.0	0.0	0.0	0.0
Domestic primary balance, before grants, above the line	-2.8	-1.0	0.9	-3.0	-2.9	-0.9	0.1	0.7	1.1	1.
Overall balance, before grants	-12.4	-9.1	-8.1	-14.3	-14.5	-11.1	-10.6	-9.6	-8.7	-7.
Grants received	7.4	5.2	5.3	5.2	4.0	3.6	3.3	3.1	2.9	2.
Project	4.3	3.1	3.9	3.6	2.7	2.9	2.7	2.5	2.3	2.
Investment projects	1.7	1.7	2.1	1.7	1.4	1.4	1.3	1.2	1.1	1.
Special programs	2.5	1.4	1.8	1.8	1.2	1.5	1.4	1.3	1.3	1.
Budget support	3.2	2.0	1.4	1.6	1.3	0.7	0.6	0.6	0.5	0.
Overall balance, after grants	-5.0	-4.0	-2.8	-9.2	-10.6	-7.5	-7.3	-6.5	-5.8	-5.
Net external financing	3.5	3.3	5.8	9.2	9.4	6.4	6.1	5.6	5.1	4.
Disbursements	3.8	3.6	6.3	10.0	10.1	7.1	7.4	7.1	6.6	6.
Project	2.7	1.6	2.6	4.1	4.2	4.1	4.0	2.8	2.5	2.
Nonproject support	1.1	2.1	3.7	3.8	3.8	3.0	3.4	4.3	4.1	4.
Loans to public enterprises	0.8	1.1	2.2	2.2	3.2	2.0	2.5	3.3	3.2	3.
Budget support	0.2	0.9	1.5	1.6	0.7	1.0	1.0	0.9	8.0	0.
Other disbursement	0.0	0.0	0.0	2.1	2.1	0.0				
Cash amortization	-0.3	-0.4	-0.5	-0.7	-0.7	-0.7	-1.4	-1.4	-1.5	-1.
Net domestic financing	1.5	0.7	-3.0	-0.1	1.2	1.1	1.2	0.8	0.7	0.
Memorandum items:										
Overall balance excluding windfall receipt	-5.0	-5.1	-6.7	-12.2	-13.6	-7.5				
Gross aid flows	11.2	8.4	10.3	11.0	9.5	9.8	9.1	7.8	7.2	6.
Budget support	3.4	3.0	2.9	3.1	2.0	1.7	1.6	1.5	1.4	1.
Nonbudget support	7.8	5.4	8.5	9.5	9.2	8.6	8.2	6.7	6.2	5.
Project support	7.0	4.7	6.5	7.7	6.9	7.0	6.7	5.3	4.9	4.
Concessional loans to public enterprises	0.8	0.7	2.0	1.9	2.4	1.6	1.5	1.4	1.3	1.
Nominal GDP	385	424	470	528	526	595	680	774	882	100

Sources: Mozambican authorities; and IMF staff estimates and projections.

 $^{^{1}\}mbox{VAT}$ presented on a net basis (collection minus requested VAT refunds).

 $^{^{\}rm 2}\,{\rm Residual}$ discrepancy between identified sources and uses of funds.

Table 4. Mozambique: Monetary Survey, 2012-15

(Billions of Meticais, unless otherwise specified)

	2012	2013			2014				201		
	Act.	Act.	Q1 Act.	Q2 Act.	Q3 Act.	Q4 CR14/148	Proj.	Q1 Proj.	Q2 Proj.	Q3 Proj.	Q4 Pr
ank of Mozambique											
Net foreign assets (US\$ billions)	73.1 2.5	85.7 2.8	95.6 3.0	94.8 3.0	91.3 2.9	103.1 3.3	92.5 3.0	88.9 2.8	91.4 2.9	96.8 3.0	103
Net international reserves	77.5	90.1	100.5	99.6	96.3	107.7	97.1	93.8	96.3	101.9	10
(US\$ billions)	2.6	3.0	3.2	3.2	3.1	3.4	3.1	3.0	3.0	3.2	
Net domestic assets	-32.0 -27.6	-38.1 -45.7	-50.3	-45.0	-38.5 -52.7	-47.5 -48.6	-35.9	-35.0 -49.0	-31.6 -55.0	-33.7 -58.8	-3
Credit to government (net) Credit to banks (net)	-27.6 -12.7	-45.7 -10.0	-63.1 -3.0	-60.8 -0.5	-52.7 -6.9	2.0	-45.7 -8.1	-49.0 -2.3	-55.0 8.0	-58.8 6.0	-4
Credit to the economy	1.3	1.3	1.4	1.7	1.5	1.3	1.3	1.4	1.7	1.5	
Other items (net; assets +)	6.9	16.2	14.4	14.6	19.7	-2.1	16.5	14.8	13.7	17.6	1
Reserve money	41.1	47.5	45.3	49.8	52.8	55.6	56.6	53.9	59.9	63.1	6
Currency in circulation	26.2	30.4	27.3	31.3	33.4	36.1	36.0	32.4	37.2	39.8	4
Currency outside banks	19.7	22.7	21.4	25.0	26.7	27.4	26.5	25.0	29.2	30.9	3
Currency in Banks (Cash in Vault) Bank deposits in BM	6.6 14.8	7.6 17.2	5.9 18.0	6.3 18.5	6.8 19.4	8.8 21.0	9.5 20.6	7.5 21.4	8.1 22.6	9.0 23.3	1 2
bank deposits in bivi	14.0	17.2	10.0	10.5	13.4	21.0	20.0	21.4	22.0	23.3	_
ommercial Banks											
Net foreign assets	21.3	14.3	11.4	12.4	11.8	21.2	20.7	21.1	21.5	20.5	3
(Millions of U.S. dollars)	0.7	0.5	0.4	0.4	0.4	0.7	0.7	0.7	0.7	0.6	
Net domestic assets	143.9	178.1	182.8	191.2	198.1	207.9	208.6	210.1	220.5	230.7	24
Banks' reserves	22.2	24.3	23.3	23.4	26.6	207.9	30.1	28.9	30.7	32.2	3
Credit to BM (net)	12.3	10.1	3.2	23.4	3.9	-2.0	8.1	28.9	-8.0	-6.0	3
Credit to BM (net) Credit to government (net)	27.5	31.7	37.6	37.3	35.7	22.9	25.6	33.0	30.5	33.0	3
Credit to the economy	116.5	150.3	156.7	168.0	173.4	180.3	181.6	188.2	200.4	206.1	21
Other items (net; assets +)	-34.5	-38.3	-37.9	-40.2	-41.4	-23.0	-36.7	-42.2	-33.1	-34.6	-4
Deposits Demand and savings deposits	165.3 108.4	192.4 122.0	194.1	203.5	209.9 137.3	229.1 145.0	229.2	231.1 142.5	242.0 154.6	251.2 159.6	27 17
Demand and savings deposits Time deposits	56.8	70.4	121.3 72.9	131.7 70.5	72.7	84.2	145.3 83.9	88.6	87.5	91.6	10
onetary Survey											
Net foreign assets (US\$ billions)	94.4 3.2	100.0 3.3	107.0 3.4	107.1 3.4	103.2 3.3	124.3 3.9	113.1 3.6	110.0 3.5	112.9 3.6	117.3 3.7	13
Net domestic assets	91.6	116.5	109.4	121.7	134.6	132.2	142.6	146.1	158.3	164.7	16
Domestic credit	117.7	137.6	132.5	146.2	157.9	157.3	162.8	173.5	177.6	181.8	20
Credit to government (net)	-0.1	-14.0	-25.5	-23.4	-17.0	-25.8	-20.1	-16.0	-24.5	-25.8	-1
Credit to the economy	117.8	151.7	158.0	169.6	174.9	183.1	182.9	189.5	202.1	207.6	21
Cred. economy in foreign currency	28.8	34.4	34.2	35.5	34.1	37.9	37.9	40.9	41.9	45.7	_
Other items (net; assets +)	-26.1	-21.2	-23.1	-24.5	-23.2	-25.2	-20.2	-27.4	-19.4	-17.0	-3
Money and quasi money (M3)	186.0	216.4	216.3	228.8	237.8	256.5	255.7	256.1	271.2	282.0	30
Foreign currency deposits	53.3	55.6	56.1	55.7	56.1	65.1	64.9	65.6	65.2	65.7	7
(US\$ billions)	1.8	1.8	1.8	1.8	1.8	2.1	2.1	2.1	2.1	2.1	
M2	132.7	160.8	160.2	173.1	181.7	191.4	190.8	201.8	214.6	226.8	25
Currency outside banks	19.7	22.7	21.4	25.0	26.4	27.4	26.5	25.0	29.2	30.9	3
Domestic currency deposits	113.1	138.1	138.9	148.1	155.3	164.0	164.3	176.8	185.4	196.0	22
demorandum Items											
Avg daily reserve money in 3rd month of quarter	40.3	46.5	45.0	48.9	52.7	54.4	55.3	53.6	58.9	62.9	6
12-month percent change	21.1	15.4	18.3	20.2	22.1	17.0	19.0	19.0	20.3	19.4	1
Avg daily currency in 3rd month of quarter	25.0	28.9	27.1	30.1	32.5	34.4	34.3	32.2	35.8	38.7	4
12-month percent change	18.0	15.7	22.4	22.8	26.4	19.0	18.6	18.9	19.0	19.0	1
NCG stock (prog def.)	-9.8	-27.2	-40.4	-35.5	-31.6	-30.2	-24.6	-20.5	-26.5	-30.3	-1
NCG flow (prog def.) cum from end-year	2.9	-17.4	-13.2	-8.2	-4.4	-3.0	2.6	4.1	-1.9	-5.7	
12-month percent change											
Reserve money	19.7	15.7	20.2	21.1	21.7	17.0	19.0	19.0	20.3	19.4	1
Currency in circulation	19.8	15.7	22.4	22.8	26.4	19.0	18.6	18.9	19.0	19.0	1
Currency outside banks	12.5	15.5	22.1	23.5	30.3	20.4	16.5	16.7	16.9	15.6	1
Currency in banks	48.8	16.1	23.5	20.3	13.0	14.7	24.9	26.5	27.3	32.5	2
Bank reserves	19.6	15.8	16.9	18.2	14.3	22.1	19.7	19.2	22.5	20.0	1
M2	19.6 25.6	21.2	24.5	25.4	14.3 24.8	19.0	18.6	19.2 18.9	19.0	19.0	1
Domestic deposits	28.1	22.2	24.9	25.8	24.2	18.8	19.0	19.2	19.3	19.4	1
M3	29.4	16.3	17.7	20.5	18.4	18.5	18.1	18.4	18.5	18.6	1
Credit to the economy	19.9	28.7	27.4	27.8	20.8	20.7	20.6	19.9	19.2	18.7	1
Money multiplier (M2/reserve money)	3.23	3.38	3.54	3.48	3.44	3.44	3.37	3.54	3.44	3.43	3
Velocity (GDP/M2)	3.20	2.93				2.76	2.76				2
Nominal GDP	424	470	526	526	526	528	526	595	595	595	
Nominal GDP growth	10.2	10.9	11.9	11.9	11.9	14.4	11.9	13.1	13.1	13.1	1
Policy lending rate (end-of-period)	9.5	8.3	8.3	8.3	8.3						
,ang rate (end or period)	ر.ر	5.2	5.2	5.3	5.4						

Table 5. Mozambique: Balance of Payments, 2012-19

(Millions of U.S. dollars, unless otherwise specified)

	2012	2013	3	2014		2015	2016	2017	2018	2019
	Act.	CR/14/148	Est.	CR/14/148	Proj.		P	rojections		
Current account balance	-6,484	-6,048	-5,892	-8,007	-6,655	-8,596	-9,776	-9,901	-13,988	-15.89
Trade balance for goods	-4.048	-4,393	-4,357	-4,990	-4,594	-6,010	-6,800	-5,967	-7,373	-8.09
Of which: Megaprojects	75	110	267	-40	567	-733	-1,201	-5,507 79	-884	-1,17
Exports, f.o.b.	3,856	4,179	4,123	4,920	4,610	4,958	5,367	6,780	7,940	8,43
Megaprojects	2,219	2,430	2,201	3,071	2,604	2,675	2,908	4,061	4,941	5,13
Other	1.637	1,749	1.922	1.849	2,004	2,284	2,300	2,718	2,999	3,29
Imports, f.o.b.	-7,903	-8,572	-8,480	-9,910	-9,204	-10,969	-12,167	-12,747	-15,313	-16,53
Megaprojects	-2.143	-2,319	-1.934	-3,111	-2.037	-3,407	-4.109	-3,982	-5,825	-6.31
Other	-5,760	-6,252	-6,546	-6,799	-7,167	-7,562	-8,059	-8,765	-9,488	-10,2
Trade balance for services	-3,273	-2,969	-2,802	-3,950	-3,230	-3,196	-3,390	-3,831	-6,156	-6,99
Income balance	-5,275 7	-2,909	-2,602	-3,930	-3,230	-3,196	-3,390 -474	-1,030	-1,431	-1,82
	0	-6	-52 -1	-1/6	-102	-246	-474	-1,030 -718	-1,431 -978	-1,02
Of which: Dividend payments by megaprojects Current transfers balance	829	1,300	1,319	1,109	1,331	-135 857	-293 888	-718 926	-978 971	1,02
Of which: External grants	538	475	460	585	464	444	462	480	496	51
Capital and financial account balance	6,748	6,388	6,240	8,407	6,805	8,846	10,151	10,561	14,051	16,65
Capital account balance	456	371	486	583	560	611	661	717	774	83
Financial account balance	6,292	6,017	5,754	7,824	6,245	8,234	9,490	9,844	13,277	15,83
Net foreign direct investment	5,215	5,055	5,935	4,883	4,230	4,833	4,952	5,015	5,962	7,85
Net foreign borrowing by the general government	546	1,017	1,055	1,776	1,673	1,162	1,150	1,184	1,145	1,2
Net foreign borrowing by the nonfin private sector	516	-99	148	902	411	1,845	2,902	3,396	5,810	6,20
Other ¹	14	44	-1,385	264	-69	395	486	251	360	50
Net errors and omissions	-87	50	49	0	0	0	0	0	0	
Overall balance	177	390	396	400	150	250	375	660	64	75
External financing	-177	-390	-396	-400	-150	-250	-375	-660	-64	-75
Reserve assets ¹	-273	-387	-393	-397	-147	-214	-338	-623	-27	-72
Net use of credit	-4.3	-3.0	-3.0	-3.0	-3.0	-36.0	-37.2	-36.7	-36.3	-35
Of which: Net use of Fund credit	-2.2	-3.0	-3.0	-3.0	-3.0	-36.0	-37.2	-36.7	-36.3	-35
Memorandum items:										
Current account balance (percent of GDP)	-43.6	-39.5	-37.7	-46.9	-39.4	-45.7	-46.8	-42.5	-53.8	-54
Excluding external grants	-47.2	-42.6	-40.7	-50.3	-42.2	-48.0	-49.0	-44.6	-55.7	-56
Excluding Mega-Projects	-22.6	-3.8	-25.5	-4.4	-30.7	-31.1	-27.6	-27.1	-26.1	-24
Net foreign assets	2,349	2,739	2,745	2,221	2,056	2,305	2,680	3,340	3,404	4,16
Net international reserves ¹	2,605	2,996	2,996	3,397	3,147	3,398	3,773	4,433	4,496	5,25
Gross international reserves 1,2	2,799	3,192	3,192	3,591	3,340	3,555	3,893	4,516	4,544	5,26
Months of projected imports of goods and nonfactor services	2.7	2.5	2.8	2.6	2.6	2.5	2.6	2.3	2.1	2
Months of projected G&S imports (excl. megaproject imports)	4.0	4.2	3.9	4.4	3.9	4.0	4.0	4.3	4.0	4.
Percent of broad money (M2)	62.7	59.4	59.7	59.5	54.5	50.3	49.1	50.5	45.1	46.

Sources: Data from Government of Mozambique and projections by IMF staff.

 $^{^{\}rm 1}$ Includes net portfolio investment and other investment assets.

 $^{^2}$ The ratio to short term debt is not presented due to availability of the data.

	2008	2009	2010	2011	2012	2013	Jun 201				
Capital adequacy											
Regulatory capital to risk-weighted assets	13.9	15.1	14.4	17.1	17.9	16.9	15				
Regulatory Tier I capital to risk-weighted assets	12.4	13.0	13.7	16.1	16.9	16.0	14				
Capital (net worth) to assets	7.5	7.7	8.0	9.0	9.5	9.5	10				
Asset composition and quality											
Foreign exchange loans to total loans	32.8	32.4	29.5	25.1	28.1	21.9	22				
Nonperforming loans to gross loans 1	1.9	1.8	1.9	2.6	3.2	2.9	3				
Nonperforming loans net of provisions to capital ¹	2.5	5.9	5.6	6.6	6.8	4.5	6				
Earnings and profitability											
Return on assets	3.5	3.0	2.6	2.5	1.9	2.0	:				
Return on equity	44.7	36.6	32.9	26.5	19,.6	21.0	2				
Interest margin to gross income	58.8	55.7	59.4	64.9	58.9	55.6	5				
Noninterest expenses to gross income	58.7	58.4	59.7	61.3	66.1	65.3	6				
Personnel expenses to noninterest expenses	45.1	45.9	45.5	47.1	49.1	47.6	48				
Trading and fee income to gross income	40.5	44.3	23.8	17.2	19.5	17.0	1				
Funding and liquidity											
Liquid assets to total assets ²	36.2	27.9	22.4	27.8	33.4	30.7	2				
Customer deposits to total (non-interbank) loans	165.7	138.2	131.2	131.6	143.8	132.5	12				

Source: Bank of Mozambique (BM).

¹ Prior to 2014, nonperforming loans are defined according to Mozambican accounting standards (they include only part of the past-due loans).

² Includes deposits at parent banks.

Appendix I. Letter of Intent

Maputo, Mozambique December 12, 2014

Ms. Christine Lagarde
Managing Director
International Monetary Fund
Washington, D.C. 20431
U.S.A.

Dear Ms. Lagarde:

The Government of Mozambique requests the completion of the third review under the Policy Support Instrument (PSI) and the modification of three assessment criteria and one indicative target for December 2014 to reflect the continuation of trends observed in September: increased demand for cash in circulation, valuation changes on reserves, and additional government financing needs related, among other factors, to the Agreement for a Permanent Cessation of Military Hostilities in September 2014. We also request (i) to set assessment criteria and indicative targets for end-June 2015, and indicative targets for end-March, end-September, and end-December 2015; (ii) to reschedule existing structural benchmarks and set new structural benchmarks for 2015, in part reflecting delays in the implementation of earlier benchmarks. In support of this request, we are transmitting the attached Memorandum of Economic and Financial Policies (MEFP), which reviews the implementation of the program supported by the current PSI and establishes policy objectives and assessment criteria and indicative targets for the short and medium term.

The Government's economic program aims to maintain macroeconomic stability, promote inclusive growth through public investment and the promotion of productive employment, and reduce poverty.

The Government is of the view that the policies outlined in the MEFP are adequate to achieve the objectives of the PSI-supported program. We stand ready to take any additional measures necessary to achieve our policy objectives.

The Government will consult with the IMF on the adoption of these measures—at its own initiative or whenever the Managing Director requests such a consultation—in advance of any revision to the policies contained in the MEFP, in accordance with the Fund's policies on such consultation.

The Government will provide the IMF with such information as the IMF may request to be able to assess the progress made in implementing the economic and financial policies and achieving the objectives of the program.

The Government authorizes the publication of this Letter of Intent, its attachments and the associated staff report.

Sincerely yours,

/s/

/s/

Manuel Chang Minister of Finance Ernesto Gouveia Gove Governor Bank of Mozambique

Attachments: Memorandum of Economic and Financial Policies
Technical Memorandum of Understanding

Attachment 1. Memorandum of Economic and Financial Policies (MEFP)

December 12, 2014

1. This MEFP (i) describes recent developments and performance of the Government's economic program under the three-year Policy Support instrument (PSI) to date, and (ii) elaborates on economic and structural policy intentions. It builds on the MEFP underlying the Second PSI Review of April 2014.

I. RECENT ECONOMIC DEVELOPMENTS AND PERFORMANCE UNDER THE PROGRAM

- 2. The Mozambican economy remains strong and was little affected so far by the weak global economy.
- **Economic growth** remains high. During the first half of 2014, growth was estimated at 7.2 percent compared with the same period of the previous year, moderated by slightly lower-than-projected performance in extractive industries (coal production), and transport due to some constraints in the railway system, though the extractive industry was among the sectors with highest growth rates. Other main growth sectors were financial services, manufacturing, and restaurants and hotels.
- Inflation and monetary policy. Inflation remained low along the year with an annual rate of 1.3 percent in October, well below the same period last year. Factors that contributed were unchanged administered prices, an increase in domestic food supply and the decline in international commodity prices. Notwithstanding the overshooting of the reserve money target for June 2014 largely due to unexpected movements in currency in circulation, there was a noticeable slowdown in the year-on-year credit expansion from 35.4 percent in September 2013 to 20.8 percent in September 2014.
- **Exchange rate:** The real effective exchange rate of the Metical remained overall stable throughout 2014, despite a slight nominal depreciation against the US Dollar and appreciation against the Rand. This stability was due to a greater availability of foreign currency in the market. The Bank of Mozambique (BM) continued to ensure the availability of foreign exchange for essential imports such as fuel, and to smoothen temporary exchange rate volatilities.
- External current account: In the first half of 2014, the current account deficit declined by 15 percent to \$2.6 billion (in comparison with the same period last year), due to the substantial reduction of imports (7.5 percent) in line with the slowing of the investment activities by megaprojects. At the same time, exports revenues fell by 8.4 percent to \$1.8 billion (of which \$1.1 billion from megaprojects), driven by lower commodity prices for both traditional and megaprojects exports, including for aluminum (9 percent) and coal (16 percent).

Budget Implementation

- Revenue collections in the first 9 months of 2014 reached 20.8 percent of GDP, over 4 percentage points of GDP higher than a year ago. In addition to the capital gain tax collected in March (\$523 million, about 3.1 percent of GDP), most categories performed better relative to GDP than a year ago. Nonetheless, the program's indicative target was missed by a small margin.
- Expenditures up to September of 2014 amounted 26.8 percent of GDP, 2.6 percentage points higher than a year ago, with current expenditures leading the acceleration, mainly through increases in the wage bill and outlays on goods and services. Even though capital expenditure performance surpassed that of 2013, reaching 1.4 percent of projected 2014 GDP, it was mostly domestically financed investment as lower-than-programmed foreign financing kept the execution rates of externally financed capital expenditure and net lending below those of 2013.
- The fiscal deficit before grants stood at 5.3 percent of GDP by end-September, financed through a combination of grants (3.2 percent of GDP) and external financing (2.8 percent of GDP), enabling the government to constitute (net) deposits (0.7 percent of GDP).
- FDI, aid/loan disbursements, reserves. FDI flows into the country more than doubled in the first six months of 2014, compared with the same period of previous year, mainly related to the ongoing investment in the mining industry, particularly of gas and coal. Furthermore, the country benefited from windfall revenues from the sale of shares of companies in the natural gas sector. This boosted the international reserves to historically high levels of \$3.1 billion at end-September 2014 (about 4.4 months of current imports of goods and non-factor services excluding mega projects).

3. Program Performance

- All but one assessment criteria (AC) through June were met (Table 1). The AC for reserve money was missed by a small margin, largely due to a larger-than-programmed rise in currency in circulation.
- Performance of the September indicative targets (IT) was mixed with 3 of 8 indicative targets met (Table 1). Three targets were missed by small margins: reserve money due to persistent large rise in currency in circulation, priority spending and government revenues were slightly below target. One target was missed for technical reasons: The strengthening of the US dollar against some non-dollar components of the NIR basket caused valuation losses and the nonobservance of this indicative target, while the underlying reserve accumulation path remained on track. One target was missed by a significant margin: net credit to the government due to extra unexpected spending required in order to implement the peace and political stability agreement signed in September 2014, higher-than-expected election-related spending with goods and services, and increases in wages and current transfers.

 Performance on the structural benchmarks (SBs) was mixed with only 3 of 7 SBs met on time. Three others needed to be rescheduled by 3-9 months, and one SB no longer attainable (Table 3). As explained in para. 17 below, the SBs on the Integrated Investment Program cannot be attained in the near future due to both technical assistance constraints and limited capacity; we have suggested remedial actions. The SBs on tax payment through banks, the clearance of VAT refund backlog, and the establishment of a movable collateral registry need to be rescheduled.

II. MACROECONOMIC POLICIES

A. Economic Objectives

- **4. Economic outlook for 2014-19.** We expect strong economic growth in the medium term reflecting large investments in infrastructure and the boom in the mining and the hydrocarbon sector, supported by the recovery of the world economy and commodity markets. However, there is a downside risk if the current weakness in global commodity markets persists.
- **5. GDP growth.** The economy is expected to grow by 7.5 percent in 2014 and 7.7 per-cent in 2015 as a result of strong growth in financial services, electricity, construction, and transport and communications sectors. The expected increase in agriculture production for the 2014/2015 harvest is subject to climate risks such as drought and above-normal rainfall. The completion of new transport investments by 2015, including the Nacala railway, Nampula airport and upgraded Sena railway, would allow an increase in coal production and exports during the next few years, assuming world market conditions for coal improve. Over the medium term, the implementation of other infrastructure projects, the development of natural gas liquefaction, the related activity in transport and communications and construction, and a continued strong performance in other sectors are projected to keep economic growth at an average of 7-8 percent a year.
- **6. Inflation.** In light of the low inflation recorded so far this year, average and year-on-year inflation rates of 2.6 and 3.0 percent are expected. In 2015-17 inflation is expected to rise somewhat to our medium-term objective of an average annual inflation of 5-6 percent per annum.
- **7. External current account.** Balance of payments developments in coming years (2015–19) will continue to be driven by large investments in natural resource projects. The current account deficit is expected to deteriorate on account of imports of machinery, equipment and services by megaprojects. Thus we expect a reserve cover ratio of about 2.4 and 4.0 months of projected imports of goods and services, including and excluding megaprojects, respectively.

B. Macroeconomic Policy Mix

8. We will seek to maintain macroeconomic stability and promote sustainable and inclusive economic growth by reducing the after-grants fiscal deficit gradually to around 5 percent of GDP in 2019. Revenues should average some 25.6 percent of GDP per annum during 2015-2019, in the absence of further windfall revenue from capital gains taxes. In the medium term, it is expected that the growth of current expenditure will slow and investment expenditures will fall from its current high level with the forecast reduction in external financing (mainly grants). We expect to parallel the continued revenue effort with increased rigor and rationality of public expenditure. Fiscal policy will be geared towards maintaining debt at sustainable levels, gradually reduce dependence on external financing, as well as minimizing the exposure of the debt portfolio to currency risk. In addition to assuring price stability, monetary policy will create an environment conducive to high growth of credit to the private sector in order to support investment and production.

C. Monetary and Exchange Rate Policy

- **9.** The monetary policy stance for 2015 will be moderated. The Bank of Mozambique (BM) will continue to intervene in the money and foreign exchange markets in order to ensure reserve money growth consistent with our price stability objective. The BM will seek to keep base money growth to 18.5 percent in 2015, and monitoring risks and stand ready to tighten monetary policy if inflation significantly exceeds the medium-term target.
- **10. We remain committed to a flexible exchange rate regime.** The BM will allow the exchange rate to adjust freely to evolving patterns of trade and financial flows and closely monitor developments in the real effective exchange rate vis-à-vis a broad basket of currencies, with a view to ensuring external competitiveness and a comfortable level of international reserves.
- 11. The Mozambican authorities remain committed to their obligations under Article VIII, sections 2, 3, and 4 of the Fund's Articles of Agreement. The BM will continue to monitor the implementation of the new foreign exchange regulations, its implementation norms, as well as the functioning of the foreign exchange market, with a view to avoiding practices that could turn out to be inconsistent with Article VIII principles. We will keep IMF staff informed of any developments that could potentially run against those principles.

D. Fiscal Policy

12. Fiscal Stance and 2015 Outlook. The fiscal stance for 2014 is expansionary with an overall fiscal deficit after grants that is expected to increase from 2.8 percent of GDP in 2013 to 10.6 percent of GDP in 2014, reflecting significant spending increases both on the wage bill and goods and services and on investment. As a continuation of this fiscal stance could create problems in the future, a consolidation effort will be required in 2015. The adjustment to a fiscal deficit after grants to 7.5 percent of GDP in 2015 will be made through a combination of revenue efforts and expenditure restraint.

13. Revised 2014 budget

- The Budget Law for 2014 was amended after the approval of the new Electoral Law by the
 Parliament. This required additional expenditures to finance the October 15 elections (bringing
 the total budgeted cost of the elections to around \$136 million). Additional spending was also
 required to complete investment projects that lost foreign support in 2013 (\$25 million), and
 parliament allocated an additional \$100 million to priority sectors.
- After the 2014 budget amendment, Parliament approved Law 29/2014 on the Definitive
 Cessation of Military Hostilities that affected the country, requiring extra expenditure of \$15
 million. We will take measures to contain other spending and stay within the overall limits set
 by the state budget.
- **14. Revenue outlook for 2015.** We are committed to continuing our efforts to strengthen revenue collections gradually, continuing our trajectory of improving revenue administration in the medium term.
- **15. Expenditure policy for 2015.** The 2015 budget will contribute to poverty reduction by prioritizing the allocation of resources to the economic and social infrastructure, human capital, expansion and diversification of public goods and services and public sector reforms. Nonetheless, some reduction in spending relative to GDP will be needed.
- **Wage bill policy.** We expect to reduce the weight of the wage bill slightly through (i) a deceleration in the pace of new hiring and in the creation of new institutions in Public Administration; (ii) payment of wages via direct bank transfer in order to prevent circumvention of the salary fund; (iii) enhancing the rigor of the institutions in the payment of allowances related to extra hours; and (iv) verification of the civil servants registry (e-CAF) in 2015.
- **Strengthening social protection**. Continuous implementation of the Basic Social Protection program in 2015 will require an amount of MT 3.522, 3 million, of which MT 2.339, 9 will be raised domestically and MT 1.182,4 from external financing. The number of beneficiaries his expected to increase by 25 percent from 439.144 in 2014 to 550.000 in 2015.
- **Subsidies for petroleum products**. The Government currently subsidizes only diesel prices for general consumption (other than megaprojects, construction, public works and other large consumers), but not other fuels. The full diesel price is charged to megaprojects, construction companies, and roads and railway companies. The amount of compensation paid to fuel importers in 2013 was 0.6 percent of GDP related to fuel sales in 2012; the amount due and paid in 2014 (mainly on fuel sales during 2013) was 0.05 percent of GDP. We expect that the recent drop in international fuel prices will contain the amount of compensation due to fuel importers in 2015 (on fuels sales during 2014).
- **Other subsidies.** The Government continues to subsidize the price of bread flour, public transportation, and school feeding programs. The subsidy cost is expected to reach 0.1 percent of GDP at end-December 2014. The draft 2015 budget envisages their continuation. Subsidies

- for public transportation and wheat flour are intended to hold down the cost of living, while the school feeding program increases student attendance and quality of school learning.
- **Electricity tariffs**. While not a direct budgetary expense, low electricity tariff have required the government in the past to forgive debt owed to it by the electricity company (EDM). A tariff study was completed and submitted to the Cabinet, but approval of its recommendations depends on the Cabinet agenda. EDM's performance contract is currently under negotiation and expected to be signed during the 1st quarter of 2015.
- **16. Deficit and financing**. The budget deficit for 2015 before grants is forecast at 11.1 percent of GDP to be financed by domestic credit of 1.1 percent of GDP, and foreign credit of 6.4 percent of GDP, as well as by grants of 3.6 percent of GDP. The domestic primary deficit is projected to narrow to 0.9 percent of GDP.

III. PUBLIC FINANCE STRUCTURAL REFORMS

Investment Planning and Debt Management

- **17**. Public Investment Management. The structural benchmark on refining the Integrated Investment Program (IIP) by end-June 2014 was missed due to both unanticipated constraints in implementation of the initial time schedule for technical assistance and to limited capacity and difficulties in collecting and processing information from a large pool of investment projects of line ministries. We will prepare a detailed report on the main weaknesses identified with a roadmap to implement this reform. A revised version of the IIP was prepared in October 2014 that provides more financial information for investment projects in which funding has been secured, albeit still too partial to adequately inform the DSA and the Medium-Term Fiscal Framework (MTFF). Going forward, the government will strengthen the investment planning process as part of implementation of the Framework for Planning and Budget System (SPO) over the next few years, drawing on ongoing work to develop instruments for design and project selection to include in the IIP. Furthermore, under the upcoming review of the entire planning and budgeting system, we plan to conduct an assessment of the status of the linkages between various instruments, including how IIP fits in the system. As a first step to improve the decision making process on investment, we will include in the budget guidelines to be issued by May 2015 the requirement of a mandatory technical assessment by the Investment Evaluation Committee for any new public investment project to be considered for or included in the 2016 and subsequent budgets of a value of \$50 million or more (structural benchmark).
- **18. Strengthening public debt management**. We updated the DSA in October 2014 (including scenarios for future borrowing and sensitivity analysis). All key indicators remain below the critical thresholds in the baseline scenario, but are vulnerable to shocks such as FDI and the exchange rate. We expanded the coverage of the DSA, the annual and quarterly public debt and budget execution reports this year to include government guarantees. We have reconciled the stock of public external debt with creditors and upgraded our debt management software (CSDRMS2000+). We will work with an IMF technical assistance mission in December on debt reconciliation and projecting debt

service and loan disbursement profiles. We plan to revise the Debt Management Strategy by end-June 2015.

Guarantee management policy. With the 2013 public debt report published in May 2014 **19**. we started to disclose all government debt guarantees and their beneficiaries. We are developing capacity to assess the probability and impact of potential default of this exposure. The projects that benefit from such guarantees are regularly monitored by the Ministry of Finance to minimize the risk of default.

Public Financial Management (PFM)

- To refocus the PFM reform process, we plan to establish a PFM User Forum including 20. representatives of line ministries, provinces, private sector and development partners. The PFM User Forum would provide oversight, give strategic direction and monitor reform progress, and ensure consultation on user needs and priorities. We are also working to strengthen the staffing of the technical team dedicated to PFM reform coordination (CEDSIF), which will coordinate the PFM User Forum.
- 21. Expenditure Coverage and Tracking. Substantial efforts have been made to increase the coverage of the integrated financial management system (e-SISTAFE). We are committed to increasing the share of expenditures paid through e-SISTAFE directly to the beneficiary, and expect to meet the end-2014 target of reaching 65 percent of total spending. The system is expected to reach 70 percent in 2015 and 75 percent in 2016, which requires completion by end-2015 of the system's geographical roll out, technical conditions permitting. A major reform will be to start using e-SISTAFE also to record real-time expenditure commitments and verifications. We have successfully tested this in the area of public debt service, and plan to expand this to salaries paid through e-Folha by end-December 2015. The roll-out will require substantial training, minor adjustments in our current rules, and the development of our cash management techniques.
- 22. Wage bill management. The government wage bill has risen to around 11 percent of GDP due to substantial hiring in the social sectors and for the elections and the recent real wage increases granted. The government is considering ways to gradually reduce the relative size of the wage bill. We continue to improve the management and transparency of the wage bill. As a result of the reforms introduced last year, 85 percent of civil servants registered in the civil service registry (e-CAF) now receive their salary directly in their bank account. We plan a proof-of-life audit for all registered civil servants in 2015. The Government remains committed to expanding the electronic salary processing system (e-Folha). By end-October 2014, 70 percent of registered civil servants were paid through e-Folha. We plan to increase coverage to 95 percent by end-2015.
- 23. **Cash Management.** Extending the use of the treasury single account (CUT) remains a high priority. The administrative order to reduce the number of bank accounts outside the CUT (Circular No. 02/GAB-MF/2014) needs to be complemented by additional instructions to ensure enforcement

¹ 71 percent of spending units (UGBs) currently have direct access to the system.

in the financial sector. We plan to complete a mapping of all government bank accounts outside the CUT by end-March 2015. To increase the use of the CUT, we will transfer all revenues into the CUT regardless of their classification.

- **24. We are clarifying the scope of the public sector**. We are in the process of identifying (i) public funds, autonomous entities, and other bodies of public law with legal, administrative and financial autonomy ("equiparados"), (ii) public enterprises and corporations owned and/or controlled by the State, (iii) minority state shareholdings in private companies, and (iv) indirect shareholdings of the State, via other public entities. The statute of public funds and autonomous entities has been drafted and is expected to be approved in 2015.
- **25. Fiscal Risk Management**. A World Bank mission in November 2014 is expected to provide assistance in the design of a fiscal risk unit in the Ministry of Finance. This unit will be set up by end-March 2015. This will enable the Government to produce an initial description of fiscal risks for inclusion in the 2016 budget documentation by October 2015.
- **26. Fiscal Rule for Windfall Revenue.** We have benefited from substantial capital gain taxes associated with transactions involving transfers of ownership stakes in large natural resource projects (especially in the gas sector). These transactions provided cumulative one-off tax receipts of about 8.1 percent of GDP in 2012-14. While the large and regular influx of natural resource revenue from LNG is expected to start only in a decade, it is possible that additional transfers of ownership could generate additional capital gains taxes in the next few years. To ensure the use of these resources only for public investment, debt repayment, and national emergencies², the Draft 2015 Budget Law includes an ex-ante rule for the use of windfall revenue **(structural benchmark)**.

Revenue administration

- **27. VAT administration.** We have made some progress in preparing the securitization of the stock of unpaid VAT refund requests, which we estimate at \$250-300 million by end-2014. It is expected that a private placement covering the whole stock of arrears takes place in the first quarter of 2015 **(structural benchmark)**. The 2015 budget proposal includes VAT revenue on a net (of refund requests) basis.
- **28. Implementation of e-Tax.** We have made some progress in registering taxpayers into the new electronic system; 51 percent of VAT taxpayers and 100 percent of the small taxpayers subject to the simplified tax (ISPC) have now updated their data in e-tax (e-tributacao). We have successfully piloted e-tax to collect VAT and ISPC taxes in two tax offices and we are preparing a roll-out plan to further expand this system to all tax offices, starting in November 2014. Our intention is to collect VAT and ISPC taxes through e-tax by end-2015, technical conditions permitting. In parallel, we will pilot income taxes in this new system by end-2015. The on-line taxpayers' portal connected to e-tax will be developed by end-September 2015.

² In case of temporary severe cash constraints generated by unexpected shortfalls in budget support, windfall deposits could be used on a temporary basis.

- 29. Tax Payment through Banks. Given the fact that the full implementation of e-tax will take until end-2016, during the transition phase we have created an IT application outside e-tax, which can be used to pay all taxes through banks (including VAT, ISPC (simplified tax for small taxpayers), corporate income tax, and personal income tax). This IT functionality allows for both on-line submission and electronic payment of tax assessments. We are currently testing this IT application in collaboration with two commercial banks. A pilot will be conducted in December 2014 and will involve several tax offices and banks. We intend to expand this application throughout the country to make it fully operational by end-June 2015 (structural benchmark).
- **30. Modernizing the Revenue Authority (AT) to improve revenue collection.** For 2015, the AT will revamp its organizational structure with IMF technical assistance. A taskforce has been created to assess the current organization structure with a view to improving managerial practices. Part of the efforts to adapt the AT to the new challenges will include (i) enhancing management of large taxpayers, (ii) improving management capability, (iii) strengthening the audit function, and (iv) developing expertise in natural resource revenue collection.

Natural Resource Management

- 31. Extractive Industry Transparency Initiative (EITI). The fifth report on transparency initiative related to 2012 is being drafted according to the new EITI principles and is expected to be finalized end-December 2014. The mining cadaster is now accessible online; also available on the Government website are the contracts, legislation and regulations, reports and publications from the extractive sector. A public education campaign is ongoing and the Secretariat of the Coordination Committee is continuously improving the implementation of EITI in the country. We are also taking actions to disseminate the reports and interpretation of the new principles of the EITI for the benefit of all stakeholders, aiming to cover the whole country. Besides the natural means of dissemination, we also promote TV and radio debates on the EITI and reports.
- **32. Mining and Hydrocarbon Legislation.** The Mining and Hydrocarbon Laws have been approved by Parliament in August 2014, and currently we are drafting the respective regulations to be subject to consultation with line ministries and stakeholders before submission for approval of the Cabinet in the first quarter of 2015.
- **33. Strengthening the Mining and Hydrocarbon Tax Regime**. The revised Mining and Hydrocarbon Fiscal Laws have been approved by Parliament in August 2014. We are preparing the respective regulations for submission to the Cabinet by end-2014.
- **34. Development of natural gas liquefaction.** The Law authorizing the Government to establish a special regime for the LNG project was approved by Parliament in August 2014 to facilitate the implementation of the LNG Project of the Rovuma Basin, areas 1 and 4. The Decree-Law for the special LNG regime is being finalized and is expected to be approved by the Council of Ministers by end-December 2014.

Public Enterprises

- **35. We are strengthening our supervision of public enterprises** as described in paragraphs 22-23 of the MEFP of April 13, 2014.
- The 14 fully state-owned enterprises (SOEs) monitored by the Ministry of Finance are subject to special controls. In particular, four of the six largest SOEs already published their 2013 reports and accounts, the remaining two large SOEs are in the process of finalizing their reports. We expect to submit a report about all 14 SOEs to the Council of Ministers by end-December 2014. We monitor and supervise the fiscal risks of SOEs as their indebtedness is subject to authorization by the Ministry of Finance based on a case-by-case analysis of an enterprise's financial sustainability.
- For the public corporations supervised by IGEPE, we prepared a draft law on the Corporate Sector of the State (SEE), and consulted with stakeholders, including the donor community. Currently, the recommendations for improvement are being incorporated and the draft is being vetted by the Legal Office. We expect to submit it to the Council of Ministers before the end of 2014. The draft law is an effort to improve transparency and aims to consolidate and clarify existing legislation that currently applies to the SEE and fills a gap in the regulation of public corporations created under the commercial law/regime.
- The Government plans to consolidate its portfolio of enterprises over the medium term, including through privatization and liquidation. Since January 2014, we reduced the portfolio by 2 enterprises (4 were sold and 2 new, including EMATUM, were incorporated) to a total of 117 public corporations. We aim to sell all shares in non-strategic companies where government participation is below 20 percent. With some technical assistance from the World Bank, we are (i) preparing a financial assessment of the portfolio of state shareholdings in companies; (ii) compiling information on indirect participation of the State; (iii) training public managers in matters of governance; (iv) consolidating financial statements; (v) standardizing the remuneration of state enterprise managers; and (vi) improving the control of indirect state holdings through assessing business plans, attending all general meetings and discuss the financial and operational performance of the company concerned.
- **36. EMATUM** is subject to strict financial controls in line with the framework that applies **to SOEs.** The company has in July 2014 submitted quarterly operating and financial reports to the Ministries of Finance (MF) and Fisheries. The government requested an external audit of EMATUM's 2013 accounts by an international audit firm, which will be published by end-2014. Starting with the 2013 accounts EMATUM will publish its audited annual reports.

IV. FINANCIAL SECTOR POLICIES

Strengthen Monetary Policy Formulation and Implementation

- **37. Monetary policy framework.** The BM will continue to strengthen the monetary policy framework and to improve the analytical capacity and communication in the monetary policy decision-making process, including by improving its inflation forecast model with technical assistance from IMF.
- The basic model structure has been set up and calibrated for the Mozambican economy; and a shadow forecast process has been initiated since September 2014, while the model continues to be improved.
- Following the conclusion of the forecasting system, the BM intends to introduce improvements in the forward-looking component of the Monetary Policy Committee press release and in the Monetary Policy Report in order to enhance transparency.
- **38.** The BM has made considerable progress towards improving its liquidity management framework. However, there is the need to improve the forecasts of currency in circulation and government cash flow, as well as deepening the money markets.
- **39. Information sharing and coordination between MF) and BM**. Progress has been achieved in the coordination between the MF and BM in recent years to improve liquidity management. Under the MoU between BM and MF, the latter has been sharing, on a weekly basis, relevant short-term statistics on government operations with BM. The MF will provide the BM with historical information on classifications of payments to help improve its forecasting accuracy.
- **40. Liquidity forecasting.** The data collection mechanism is under review. With IMF technical assistance, work is ongoing to improve the currency and government operations forecasting framework, including by lengthening the horizon of high frequency liquidity forecasts to one month, or a full quarter.
- **41. Money market management.** The BM is moving toward relying more on repo operations in its liquidity management. The reform towards allowing T-bonds as collateral in money market operations is underway. The BM, MF, and the Stock Exchange are working to resolve the remaining legal and IT issues with a view to completing this reform by September 2015 **(structural benchmark)**.

Financial Sector Surveillance

- 42. The BM remains committed to strengthening of banking system supervision and crisis management.
- **43. Stress testing and non-performing loans (NPLs).** Stress testing has been carried out on a quarterly basis and the BM continues to strengthen the data collection process, which remains the main obstacle to effective stress testing. The June 2014 stress test report was produced and

submitted to the Board of BM. While the results show low risk of financial sector distress, they point to credit concentration as the largest source of risk. The stress test reporting for the second half of 2014 is under preparation. The adoption of the revised NPL definition starting in January 2014 increased the NPL ratio slightly, but the average ratio remains low at 3.5 percent at end-June 2014.

- **44. Risk-based supervision and Basel II adoption**. All banks have submitted to the BM their risk management programs. The BM continues to conduct on-site inspections based on each bank's risk profile. Four banks with high and medium systemic relevance have been the objects of inspection in 2014 and the goal is to gradually cover the whole banking system. The draft regulation on concentration limits, including investment abroad, has been revised based on IMF technical assistance and BM Board inputs. A study is ongoing based on data from June 2014 to assess the compatibility of the draft regulation with the Basel II principles. The revision is expected to be completed by end-June 2015.
- **45. Financial Sector Contingency Plan.** The BM Board approved the terms of reference requesting technical assistance from the World Bank to support the implementation of the Financial Sector Contingency Plan. The technical assistance work started in November 2014 and an action plan for the simulation exercise was approval by the BM board in late-November 2014. The simulation exercise is expected to be initiated in the first quarter of 2015.
- **46. Deposit Insurance Fund (DIF).** The Executive Board of DIF has completed the report on the implementation process which was submitted to the BM Board in October 2014 for consideration. Discussions between DIF, MF and BM are in the final stage, focusing on some key aspects, such as (i) the deposits coverage, (ii) effective starting date for the DIF and (iii) annual premium to be paid by banks. The DIF Board has benefited from KfW's technical expertise in DIFs and is discussing with KfW its financial support. The Government is expecting to make its initial contribution to the DIF in 2015.

Financial Sector Development

- **47.** The Government and the relevant agencies have begun to implement the Financial Sector Development Strategy (FSDS) 2013-2022. The main objectives are to: (i) maintain financial sector stability; (ii) increase access to financial services and products, eliminating structural constraints in the economy, specifically those that limit financial intermediation and access to financial services; and (iii) increase the supply of private capital to support private sector development. The first semester 2014 progress report is being prepared by an inter-agency working group by end-2014.
- **Promoting financial inclusion.** Consistent with the FSDS, we will prepare by end-December 2015 the National Financial Inclusion Strategy (ENIF); diagnostic work on this is under way. Meanwhile, the BM launched the Financial Literacy Program in October 2014, which includes financial education broadcasts on TV and radio and financial lectures throughout the country. Following the Government's approval in June of the Decree 30/2014 that allows the creation of banking agents, particularly in rural areas, to perform certain banking services, the BM will approve the related regulation by end-March 2015.
- **Establishing credit registry bureaus** (CRB). The proposal of Law on the creation of private credit registry bureaus was submitted to Parliament in February 2014, but has not been

- approved yet due to a very heavy parliamentary agenda in 2014. Nevertheless, the respective regulation is being prepared and will be approved within six months of the approval of the Law.
- **Promotion of mobile banking.** We plan to approve new electronic money regulation by June 2015. The regulation will protect the users of mobile banking services by ensuring a clear separation of funds deposited in the mobile operator's trust account from the operator's other accounts.
- Promotion of competition within the banking sector. The Bank Notice 01/GBM/2014 on the regulation of bank cards was approved in June and was published. The board of the BM approved in July a draft revision of Notice 05/GBM/2009 aiming at promoting the transparency of prices and commissions for financial services and products; we are consulting commercial banks on it and expect final approval in June 2015.
- Capital Market Development. During 2014, the Stock Exchange's financial education program was implemented including (i) the launch of the National Capital Market Conference to promote and disseminate the capital market and Stock Exchange in Mozambique; (ii) visits to 4 provinces targeted to Government officials, public entities and enterprises, private companies and other market stakeholders. This dissemination envisages to raise awareness of the benefits of the capital market as a vehicle through which businesses and other institutions are able to obtain financing.
- Centralizing the registry of security holdings. The technological and operational conditions for the full operation of the Central Securities Depository (CSD) were established in June 2014: (i) approval of the legal framework related to the CSD operations; (ii) user training of brokers and custodians to familiarize them with the CSD functionalities. The process of Data Verification and Migration has started as one the first activities of the CSD, which was followed by the registrations of new securities, in the 4th quarter of the year.
- **Movable collateral framework.** The first phase of the diagnostic study on establishing a movable collateral registry bureau was completed in October. It aimed at collecting international experiences on the subject, mapping existing assets used as collateral, and reviewing current collateral execution mechanisms. The second phase--preparation of the draft collateral law--is currently underway with technical assistance in November. The submission of the Law to the Council of Minister envisaged for December 2014 (structural benchmark) will be delayed due to the complexity of the subject and scarcity of relevant international experience, but we are now envisaging it in September 2015 (structural benchmark) with technical assistance from GIZ.
- 48. **AML/CFT Framework.** The regulation of the Law on AML/CFT was approved by the Cabinet in August 2014 and is now awaiting publication in the State Gazette. The BM's guidelines for commercial banks on AML/CFT are expected to be approved in March 2015.

Payment System

49. **Reforms in the Payment System**

- **Enhancing BM oversight practices**. The first annual oversight report was completed in October 2014 (structural benchmark for November). Based on the methodology approved by the BIS in 2001 on core principles for systemically important payment system, the first annual report shows that in general the national payment system has made significant improvements in terms of compliance with the best practices at national and international standards, but the areas of liquidity management and credit risk in the system are slightly lagging behind. With regard to mobile operators, the Payment System Oversight Unit undertook an ad-hoc inspection of *Mkesh* in October 2014. The onsite inspection of *M-pesa* has been postponed to the first semester of 2015 in order to benefit from the MEFMI technical assistance mission scheduled for March 2015 on the implementation of the BIS Principles for Financial Market Infrastructure of 2012.
- **Developing the retail payments network (SIMO).** Seventeen ATM's and seventeen POS from three major banks and one medium-sized bank are connected to SIMO. The connection for the remaining banks is expected to take place gradually, and we are working with individual operators to establish a schedule.

Good Governance and Business Environment

50. Anti-Corruption Package. Parliament approved the new Penal Code in July 2014 after much discussion, but approval of the Penal Procedural Code is still pending. The draft Action Plan for the effective implementation of the 5-law anti-corruption package is under discussion and it is expected to be submitted to the Council of Ministers by end-2014.

51. The implementation of the Business Environment Improvement Strategy (EMAN II 2013-2017) is underway.

- The registration and licensing of economic activities is speeding up. Following the approval of the Single Form in December 2013, which harmonizes procedures for registering companies, the pilot phase is being implemented in the City of Maputo, Xai-Xai, Inhambane, Beira, Nampula and Pemba. In addition, we are monitoring and evaluating the transition to electronic means (e-BAÚ). The Single Form is being implemented in the same provinces where e-BAÚ will be introduced. This allows a smooth integration of the Single Form into the e-BAÚ platform.
- An electronic platform for registration and licensing services of new businesses (e-BAÚ) was launched in August 2014, and is operating in the city of Maputo (Balcão de Atendimento da Cidade de Maputo), bringing together all units related to the process of licensing of economic activities. e-BAÚ enabled the registration of property within 2 days rather than the 10 day legal limit and decreased travel and time costs for economic agents. e-BAÚ is now being expanded to the provinces of Maputo, Cabo Delgado, Nampula, Sofala, Inhambane and Gaza,

REPUBLIC OF MOZAMBIQUE

and we expect to cover the whole country in 2015. We also expect to launch in 2015 a website (www.portaldocidadão.gov.mz) as a tool for the private sector for disclosure of all information related to procedures, required documents, time, cost, legislation, licensing and complementary services.

Program Monitoring

The proposed assessment criteria and indicative targets up to December 2015 are **52**. shown in Table 2. Table 4 shows a list of proposed structural benchmarks. The 4th PSI review is expected to be completed by end-June 2015 (as specified in the MEFP date April 23, 2014) and the 5th review by end-December 2015.

Table 1. Mozambique: Quantitative Assessment Criteria and Indicative Targets for ${\bf 2014}^1$

(Millions of meticais, unless otherwise specified)

	-				-	2014	1		·			
	End-March Indicative Target			End-June Assessment Criteria			End-Sept Indicative Target					
-	Prog.	Adj.	Act.	Status	Prog.	Adj.	Act.	Status	Prog.	Adj.	Act.	Status
Assessment Criteria for end-June/December												
Net credit to the central government (cumulative ceiling)	889	-14,249	-13,192	NM	-7,985	-7,985	-8,247	М	-13,721	-13,721	-4,425	NM
Stock of reserve money (ceiling)	45,100	45,100	45,007	М	48,023	48,023	48,933	NM	50,689	50,689	52,713	NM
Stock of net international reserves of the BM (floor, US\$ millions)	2,961	3,452	3,192	NM	3,107	3,107	3,182	М	3,188	3,188	3,100	NM
New nonconcessional external debt contracted or guaranteed by the central government or the BM or selected state-owned enterprises with maturity of one year or more (cumulative ceiling over the duration of the program, US\$ millions) ²	1,200	1,200	926	М	1,500	1,500	978	М	1,500	1,500	1,298	М
Stock of short-term external debt contracted or guaranteed by the central government $(ceiling)^2$	0	0	0	М	0	0	0	М	0	0	0	М
External payments arrears of the central government (ceiling, US\$ millions) ²	0	0	0	М	0	0	0	М	0	0	0	М
indicative targets												
Government revenue (cumulative floor)	25,519	41,583	41,193	NM	75,365	75,365	75,552	М	112,616	112,616	109,976	NM
Priority spending (cumulative floor)	20,686	20,686	21,664	М	46,299	46,299	47,652	М	80,738	80,738	78,986	NM

Sources: Mozambican authorities and IMF staff estimates.

²Assessed on a continuous basis

¹ For definition and adjustors, see the Program Monitoring Section of the Memorandum of Economic and Financial Policies and the Technical Memorandum of Understanding.

Table 2. Mozambique: Quantitative Assessment Criteria and Indicative Targets for 2014-15¹

(Millions of meticais, unless otherwise specified)

	2014					
	End-Dec Assessment Criteria		End-Mar Indicative Target	End-June Assessment Criteria	End-Sept Indicative Target	End-Dec Indicative Target
	Prog.	Proposed	Proposed	Proposed	Proposed	Proposed
Assessment Criteria for end-June/December						
Net credit to the central government (cumulative ceiling)	-2,954	2,594	4,146	-1,902	-5,675	6,391
Stock of reserve money (ceiling)	54,370	55,299	53,559	58,866	62,940	65,529
Stock of net international reserves of the BM (floor, US\$ millions)	3.397	3,147	2,990	3,048	3,201	3,398
New nonconcessional external debt contracted or guaranteed by the central government or the BM or selected state-owned enterprises with maturity of one year or more (cumulative ceiling over the duration of the program, US\$ millions) ²	1,500	1,500	1,500	1,500	1,500	1,500
Stock of short-term external debt contracted or guaranteed by the central government (ceiling) ²	0	0	0	0	0	C
External payments arrears of the central government (ceiling, US\$ millions) ²	0	0	0	0	0	0
ndicative targets						
Government revenue (cumulative floor)	143,957	143,957	30,200	69,460	110,230	151,000
Priority spending (cumulative floor) ³	121,294	119,000				

Sources: Mozambican authorities and IMF staff estimates.

¹ For definition and adjustors, see the Program Monitoring Section of the Memorandum of Economic and Financial Policies and the Technical Memorandum of Understanding.

² Assessed on a continuous basis.

 $^{^{\}scriptscriptstyle 3}$ Targets for 2015 are to be redefined with the new government during the 4th PSI review.

Table 3. Mozambique: Structural Benchmarks for 2014

Structural Benchmarks	Date of Implementation	Status		
The Ministry of Planning and Development will approve, and share with IMF staff, a revised IIP with financial information for projects for which financing has been secured and summary project information to inform the DSA, MTEF and the budget. (¶14 of the MEFP date April 23, 2014)	End-June 2014	Not met (proposed to be reformulated)		
The Government will present VAT collections on a net basis in the 2015 budget proposal documents. (¶16 of the MEFP date April 23, 2014)	End-October 2014	Met		
The Government will finalize and fully operationalize the IT application for tax payments through banks for VAT and ISPC. (¶16 of the MEFP date April 23, 2014)	End-October 2014	Not met (proposed to be rescheduled to June 2015 and broadened)		
The Board of BM will approve the action plan for the simulation exercise pertaining to the Financial Sector Contingency Plan. (¶27 of the MEFP date April 23, 2014)	End-November 2014	Met		
The BM will issue the first annual payments systems oversight report. (¶30 of the MEFP date April 23, 2014)	End-November 2014	Met		
The government will either pay or securitize the stock of valid VAT reimbursement requests submitted up to end-2013. (¶16 of the MEFP date April 23, 2014)	End-December 2014	Not met (proposed to be rescheduled to March 2015 and broadened)		
The Government will establish a movable collateral registry. (¶28 of the MEFP date April 23, 2014)	End-December 2014	Not met (proposed to be rescheduled to end-Sept. 2015)		

Source: IMF staff and the Mozambique authorities

Table 4. Mozambique: Proposed Structural Benchmarks for Dec. 2014-2015

Date of Structural Benchmarks Imple- mentation		Comment	Macroeconomic Relevance
The Government will issue budget guidelines requiring a mandatory technical assessment by the Investment Evaluation Committee for new public investment projects to be included in the 2016 and subsequent budgets of a value of \$50 million or more. (¶17 of this MEFP)	End-May 2015	Proposed remedial action to missed June 2014 IIP SBM	Strengthening public investment management
The government will either pay or securitize the stock of valid VAT reimbursement requests submitted up to end-2014. (¶ 27 of this MEFP)	End-March 2015	Proposed to be rescheduled and broadened from end-Dec. 2014	Strengthening tax administration
The Government will finalize and fully operationalize the IT application for payments of VAT, ISPC, and corporate and personal income taxes through banks. (¶16 of the MEFP date April 23, 2014 and ¶29 of this MEFP)	End-June 2015	Proposed to be rescheduled and broadened from end-Oct. 2014	Strengthening tax administration
The use of T-bonds as collateral in money market operations will become operational. (¶41 of this MEFP)	End- September 2015	Proposed	Deepening capital markets
The Government will include in the draft 2015 budget a fiscal rule on the use of windfall revenue only for investment spending, debt reduction and exceptional needs. (¶26 of this MEFP	End-June 2015	Proposed	Ensuring fiscal sustainability
The Government will establish a movable collateral registry. (¶28 of the MEFP date April 23, 2014, ¶47 of this MEFP)	End- September 2015	Proposed to be rescheduled from end-Dec. 2014	Deepening financial markets

Sources: IMF staff and the Mozambique authorities

Attachment 2. Technical Memorandum of Understanding

December 12, 2014

1. This Technical Memorandum of Understanding (TMU) dated April 23, 2014 remains in effect except for the updates below on the adjustors for net international reserves and net credit to central government, and Tables 1-2.

ADJUSTERS

A. Net international reserves

- 2. The quantitative targets (floors) for net international reserves (NIR) will be adjusted:
- downward by the shortfall in external program aid less debt service payments (up to US\$200 million), compared to the program baseline (Table 1);
- upward by any windfall capital gain tax receipts (beyond the programmed amounts) in excess of US\$30 million collected during the program period, less (i) payments beyond those programmed on outstanding VAT refund requests, and (ii) any other debt reduction operations vis-à-vis the domestic nonbank sector (Table 2);
- downward/upward for any revision made to the end-year figures corresponding to the previous year; and
- downward to accommodate higher external outlays because of natural disasters, up to US\$20 million.

B. Net credit to central government

- 3. The quantitative targets (ceilings) for net credit to the central government (NCG) will be adjusted:
- upward by the shortfall in the MT value of external program aid receipts less debt service payments (up to the MT equivalent of US\$200 million at exchange rates prevailing at the respective test dates), compared to the program baseline (Table 1);
- downward by any windfall capital gain tax receipts (beyond the programmed amounts) in excess of US\$ 30 million collected during the program period, less (i) payments beyond those programmed on outstanding VAT refund requests, and (ii) any other debt reduction operations vis-à-vis the domestic nonbank sector (Table 2);
- downward by privatization proceeds in excess of those envisaged in the program, unless these
 proceeds are deposited in the government's savings accounts abroad;
- downward (upward) for any increase (decrease) in domestic financing from the nonfinancial private sector; (Table 2) and

• upward to accommodate the higher locally-financed outlays because of natural disasters, up to the MT equivalent of US\$20 million at exchange rates prevailing at the respective test dates.

TMU Table 1. Mozambique: Net Foreign Assistance, 2014-15

	2014		2015			
_	Q4	Q1	Q2	Q3	Q4	
	Proj.	Proj.	Proj.	Proj.	Proj.	
Net foreign program assistance (US\$ mn)	55	-18	85	12	26	
Gross foreign program assistance	115	11	154	96	61	
Program grants	5	11	54	36	24	
Program loans	110	0	100	60	38	
External debt service	61	29	69	84	35	
Cumulative net foreign program assistance in US dollars	103	-18	67	79	105	
Gross foreign program assistance	333	11	165	261	322	
External debt service	229	29	98	182	217	
Net foreign program assistance (MT mn)	1,698	-550	2,670	389	831	
Gross foreign program assistance	3,587	357	4,842	3,057	1,955	
Program grants	162	357	1,689	1,158	752	
Program loans	3,425	0	3,153	1,899	1,203	
External debt service	1,889	906	2,172	2,668	1,124	
Cumulative Net foreign program assistance in MTN millions	3,174	-550	2,120	2,509	3,340	
Gross foreign program assistance	10,351	357	5,198	8,256	10,211	
External debt service	7,178	906	3,079	5,746	6,871	

Source: Mozambican authorities and IMF staff estimates.

TMU Table 2. Mozambique - Programmed VAT Requests and Refunds, 2014

	Q1	Q2	Q3	Q4	Total
Windfall capital gains tax, in millions of meticais	16,161	0	0	0	16,161
Windfall capital gains tax, in millions of dollars	523	0	0	0	523
Budgeted VAT refund payments, in millions of meticais	1,125	1,125	1,125	1,125	4,500
Budgeted VAT refund payments, in millions of dollars	36	36	37	36	144
Reduction of VAT arrears, in millions of meticais	0	0	0	0	0
Reduction of VAT arrears, in millions of dollars	0	0	0	0	0

Annex I. New Sector and Fiscal Laws for the Mining and Hydrocarbon Sectors

In August 2014 the Mozambican parliament approved four new natural resource laws—sectoral laws for mining and hydrocarbons, and corresponding fiscal regime laws. These represent an improvement over existing legislation. The authorities found TA from the Fund on the fiscal regimes useful and have taken on board a number of recommendations, though the laws fall short of best international practice in some respects. Parliament also authorized the government to prepare a decree law for the large liquefied natural gas (LNG) projects offshore in the Rovuma basin (Northern Mozambique), which are not covered appropriately by existing/the new legislation.

On the positive side, the new sector laws will improve transparency. This is achieved through (i) requirements for publication of the main elements of all exploration and production contracts; (ii) strengthening reporting obligations from companies in extractive industries, in line with EITI; (iii) clear consultation rules between the government, the companies and local communities in extractive areas, and (iv) requirements for public tenders to award contracts rather than direct negotiation between government officials and specific companies.

However, the sector laws introduce provisions that are problematic. For example, the new hydrocarbon law earmarks a 25 percent share of production for the domestic market, and mandates that some goods and services should be provided exclusively by Mozambican companies. While these clauses could promote greater local content, they could also lead to inefficiencies if there is an implicit subsidy in the price used for the domestic market. Another difficulty could arise if domestic suppliers are not up to international quality standards or are too small to meet the requirements of these huge projects. The hydrocarbon law also encourages the government and the private sector to expand their participation in projects beyond their respective current 10-15 percent stakes; at the same time it is not clear how the government will finance its share. The new institutional set-up introduced by these laws, including the creation of an Extractive Industries High Authority and a new National Mining Institute, will also generate coordination challenges with overlapping mandates and limited institutional capacity.

The related fiscal regimes also represent an improvement over existing legislation. They consolidate into a single document extractive industry taxation rules, including royalties, specific income tax rules, such as depreciation schedules and ring-fencing provisions, fiscal benefits, capital gains taxes and other. This will help provide a more consistent tax treatment, and help simplify tax

¹ This could become a source of fiscal risk if the government or the National Hydrocarbon company (ENH) finances its participation through new borrowing. Participation of Mozambican nationals through the local bond market will also be challenging, as the bond market is shallow relative to the financing needs of mining and petroleum projects.

² The cost of the envisaged investment is about \$40 billion, close to 2.5 times 2014 GDP, assuming construction of four onshore liquefaction trains. The total investment amount would vary if the number of trains is increased/decreased, or if floating liquefaction facilities are constructed.

administration over time, reducing the administrative burden associated with multiple contractspecific clauses and *ad hoc* rules. The new fiscal regimes also improve transparency as the companies are required to present annual financial accounts certified by an independent auditor.

The new fiscal regimes seek to increase natural resource revenues, responding to concerns that large ("mega") projects had in the past benefited from relatively generous fiscal provisions—a fact that has been recently criticized aggressively by civil society organizations. The new fiscal regime maintains traditional charges (such as the royalty and the corporate income tax) and includes a tax on "super profits" that will allow the government to capture a higher share of revenues when the rate of return of a project exceeds a particular threshold. This is achieved through a resource rent tax for the mining sector, and a production sharing mechanism for hydrocarbons that allows the government's share of profits to increase as the projects become more profitable. Rules for capital gains taxes that were previously ambiguous have also been clarified.

Certain key aspects of the fiscal regimes remain problematic. As approved, the new mining fiscal law still contains some serious flaws, including lower royalty rates for the domestic market (which is equivalent to an export tax and will generate tax leakage and complicate tax administration), mineral valuation rules, assessment of royalties on production (rather than sales), and the non-deductibility of royalties for the assessment of the corporate income tax.

Press Release No. 15/01 FOR IMMEDIATE RELEASE

International Monetary Fund Washington, D.C. 20431 USA

January 5, 2015

IMF Executive Board Completes Third PSI Review for Mozambique

The Executive Board of the International Monetary Fund (IMF) today completed the third review of Mozambique's economic performance under the program supported by the Policy Support Instrument (PSI). The Board's decision was taken on a lapse of time basis. 2

The PSI for Mozambique was approved by the Executive Board on June 24, 2013 (see <u>Press</u> Release No. 13/231)

Mozambique's macroeconomic performance remains robust. Growth is forecast at 7.5 percent for 2014 with low inflation (12-month Maputo average through November was 2.4 percent) despite an expansionary and higher than programmed fiscal stance and reserve money running modestly above target. Performance under the PSI-supported program has been mixed—while all but one of the quantitative assessment criteria were met at end-June, there were some slippages during the second half of the year and some delays in implementing structural reforms.

The main short-term challenge is to maintain the growth momentum while preserving fiscal and debt sustainability. Fiscal consolidation needs to be initiated in the 2015 budget to restore prudent fiscal management. While low import prices have dampened inflation, the Bank of Mozambique should stay vigilant and adhere to its medium-term inflation target. Key structural reform priorities include improving VAT and overall tax administration, continuing public financial management reforms, strengthening institutional capacity to ensure transparent public investment management and borrowing, and enhancing the business environment and financial sector development. Completion of the contract negotiations for the production of liquefied natural gas (LNG) is a critical milestone for the launch of this project, one of the largest in sub-Saharan Africa.

¹ The PSI is an instrument of the IMF designed for countries that do not need balance of payments financial support. The PSI helps countries design effective economic programs that, once approved by the IMF's Executive Board, signal to donors, multilateral development banks, and markets the Fund's endorsement of a member's policies (see http://www.imf.org/external/np/exr/facts/psi.htm). Details on Mozambique's PSI program are available at http://www.imf.org/mozambique.

² The Executive Board takes decisions under its lapse of time procedure when it is agreed by the Board that a proposal can be considered without convening formal discussions.

Despite the heightened risks from an uncertain global outlook, growth is expected to remain strong and be broad-based in the medium term, boosted by the natural resource boom and infrastructure investment. Fiscal adjustment over the medium term will be essential to preserve debt sustainability and macroeconomic stability. This requires measures to contain current spending pressures while bringing investment to a more sustainable level. With foreign aid likely to decline over the medium term, Mozambique will need to borrow in order to provide additional resources for achieving targeted improvements in physical infrastructure and human capital. To ensure the efficiency of investment and borrowing, it is essential to further strengthen investment planning and implementation, as well as debt management. Structural reforms focusing on public financial management, monetary policy tools, banking supervision, and business facilitation should be implemented vigorously to sustain growth and render it more inclusive.