## Kingdom of Swaziland: Staff Monitored Program—Staff Report; Staff Supplement

In the context of the Kingdom of Swaziland - 2011 Staff Report for the Staff Monitored Program, the following documents have been released and are included in this package:

- The staff report for the Kingdom of Swaziland 2011 Staff Report for the Staff Monitored Program, prepared by a staff team of the IMF, following discussions that ended on March 2, 2011, with the officials of the Kingdom of Swaziland on economic developments and policies. Based on information available at the time of these discussions, the staff report was completed on April 4, 2011. The views expressed in the staff report are those of the staff team and do not necessarily reflect the views of the Executive Board of the IMF.
- An Informational Annex to the Staff Report of April 4, 2011.

The document listed below has been or will be separately released.

Letter of Intent, Memorandum of Economic and Financial Policies, and the Technical Memorandum of Understanding, sent to the IMF by the authorities of the Kingdom of Swaziland\*

\*Also included in Staff Report

The policy of publication of staff reports and other documents allows for the deletion of market-sensitive information

Copies of this report are available to the public from

International Monetary Fund • Publication Services 700 19<sup>th</sup> Street, N.W. • Washington, D.C. 20431 Telephone: (202) 623-7430 • Telefax: (202) 623-7201 E-mail: publications@imf.org Internet: http://www.imf.org

International Monetary Fund Washington, D.C.

#### INTERNATIONAL MONETARY FUND

#### KINGDOM OF SWAZILAND

Staff–Monitored Program

Prepared by the African Department in consultation with Other Departments

Approved by Sharmini Coorey and Jan Kees Martijn

April 4, 2011

Mission. A staff team—J. Mongardini (head), O. Basdevant, J. Karangwa, and B. Mircheva (all AFR)—visited Mbabane from February 16 to March 2, 2011 to discuss a Staff-Monitored Program (SMP) with the Kingdom of Swaziland. The mission met with Prime Minister B. Dlamini, Finance Minister M. Sithole, Economic Planning and Development Minister Prince Hlangusempi, Central Bank Governor M. Dlamini, other senior officials, and representatives of the donor community, labor unions, parliamentarians, and the press. It presented the mission's findings to the government in a cabinet meeting on March 1, 2011. The mission was joined by representatives of the African Development Bank (AfDB) and the World Bank (WB).

Past advice. The last Article IV consultation was concluded on January 10, 2011. Directors stressed the need to restore fiscal sustainability, improve competitiveness, and strengthen financial supervision. They called for additional measures in the 2011/12 budget to compensate for recent increases in non-priority spending and continued low revenue transfers from the Southern African Customs Union (SACU). They also called for stepped up efforts to improve the business environment, including by reviving the government's privatization program, reducing the cost of doing business, and keeping labor costs in line with those in the region.

**SMP.** In the attached Letter of Intent, dated March 29, 2011, the authorities request an SMP covering the period January 2011–June 2011. The objective of the SMP is to build a strong track record of fiscal consolidation and structural reforms to support the authorities' possible request for a formal Fund arrangement in late 2011.

**Exchange system**. Conventional peg. Swaziland maintains one exchange restriction subject to approval under Article VIII. This arises from the 33.33 percent limit for advance payments for the import of certain capital goods.

**Outreach.** The mission attended the budget speech in parliament on February 18, made two presentations during an open seminar on the budget organized by the Minister of Finance on Wednesday, February 23, gave a press conference to the local media, and visited a local school.

Main Authors: J. Mongardini, O. Basdevant, J. Karangwa, and B. Mircheva.

Contents	Page
Glossary	3
Executive Summary	4
I. Recent Economic Developments and Short-Term Outlook	5
II. The Staff-Monitored Program A. Fiscal Policy B. Monetary and Financial Policy C. Structural Reforms	10 13
III. Objectives and Risks to the Implementation of the SMP	14
IV. Staff Appraisal	15
TABLES  1. Selected Economic Indicators, 2009–16	18 19 20
Figures  1. Recent Economic Developments and Regional Comparison	7 8 9
Boxes  1. Fiscal Measures in the 2011/12 Budget	11
APPENDIXES  1. Letter of Intent	22
ATTACHMENTS  1. Memorandum of Economic and Financial Policies	

#### **GLOSSARY**

AfDB African Development Bank

AIDS Acquired Immunodeficiency Syndrome
BLNS Botswana, Lesotho, Namibia, and Swaziland

CBS Central Bank of Swaziland

CGER Consultative Group on Exchange Rates

CMA Common Monetary Area
CPI Consumer price index
CTA Central Transport Authority
DSA Debt Sustainability Analysis

EVERS Enhanced Voluntary Early Retirement Scheme

ES External Sustainability

FAR Fiscal Adjustment Roadmap

FDI Foreign Direct Investments

HIV Human Immunodeficiency Virus

MOF Ministry of Finance

MB Macroeconomic Balance

MDGs
NBFI
Nonbank Financial Institutions
PFM
Public Financial Management
PPPs
Public Private Partnerships
REER
Real Effective Exchange Rate
SACU
Southern African Customs Union
SARB
South African Reserve Bank

SMEs Small- and Medium-sized Enterprises

SMP Staff-Monitored Program
SRA Swaziland Revenue Authority

TA Technical Assistance

WB World Bank

#### **EXECUTIVE SUMMARY**

Swaziland is in a full fiscal crisis, which is endangering external stability. Driven by a drop in Southern Africa Customs Union (SACU) revenue, one of the highest wage bills in Sub-Saharan Africa, and weaknesses in expenditure controls, the overall fiscal deficit is expected to reach about 13 percent of GDP in the fiscal year 2010/11 ending in March 2011. In order to finance the deficit, the government has accumulated a large amount of domestic arrears and drained the gross official reserves of the Central Bank of Swaziland, which could call into question the parity of the lilangeni with the South African rand.

In response to the crisis, the government of Swaziland has submitted a conservative 2011/12 budget to parliament framed around its Fiscal Adjustment Roadmap (FAR). The goal of the budget is to reduce the overall fiscal deficit to 7.5 percent of GDP. This significant fiscal adjustment will be achieved through tax increases as well as expenditure cuts. On the revenue front, the fuel levy and taxes on alcohol and tobacco have been increased, while the sales tax will be extended to a number of economic activities, including mobile phone calls. Legislation is currently before parliament to introduce a value added tax by April 2012. The Swaziland Revenue Authority has become operational. The authorities have committed to cutting the wage bill by 5 percent (E240 million) in FY 2011/12. Staff recommended that these cuts be focused on the higher pay scales so as to protect the poorest civil servants.. As a first step, the authorities have cut salaries of cabinet ministers by 10 percent and are negotiating with parliamentarians and trade unions to achieve the targeted reduction. Other nonpriority current and capital expenditure have also been significantly reduced, while expenditure on education and health has been protected. The government has also announced its intentions to privatize Swazi Bank and launch an international tender for a second mobile phone operator license by end-2011.

The authorities have requested that their FAR be monitored by a Staff-Monitored Program (SMP). The main objective of the program is to restore fiscal sustainability by reducing the deficit to below 3 percent of GDP by 2014/15. This should stabilize the debt-to-GDP ratio around 35 percent, while maintaing the gross official reserves of the central bank sufficient to provide full coverage of reserve money plus 50 percent of domestic currency deposits. The SMP aims also to strengthen public finance management. Finally, the program will protect priority expenditure in education and health in order to continue to make progress toward the United Nations Millenium Development Goals and the fight against HIV/AIDS.

The main risks to the program stem from a lack of political and social consensus on the reform agenda, limited administrative capacity, and uncertainties regarding SACU revenue. These risks have been mitigated in the program by a set of prior acitons, the safeguarding of propoor spending, and improved transparency. Additional risks to the program could surface from a change in SACU revenue sharing formula, currently under consideration by SACU members.

### I. RECENT ECONOMIC DEVELOPMENTS AND SHORT-TERM OUTLOOK

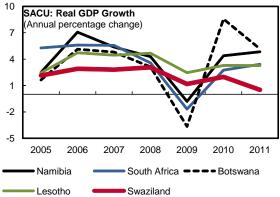
- 1. The Swaziland economy continues to suffer from the global economic crisis and an overvalued real exchange rate. Real GDP growth recovered to an estimated 2 percent in 2010, on the back of a moderate recovery in South Africa. Swaziland, however, continues to be the worst performer in the SACU region, partly reflecting an overvalued exchange rate and the heavy toll of HIV/AIDS on human capital (Figure 1). The large fiscal adjustment in 2011 is projected to dampen real GDP growth to about 0.5 percent. Inflation moderated in 2010, notwithstanding the increase in fuel prices in November 2010. It is, however, expected to rise to about 8 percent in 2011, as higher taxes and the increase in international food and fuel prices pass through to higher consumer prices. The real effective exchange rate appreciated by 5.1 percent in the twelve months to December 2010 (Table 1).
- 2. The fiscal crisis continues to deepen. Following a large decline in SACU imports in 2009, transfers from the SACU revenue pool to Swaziland fell by 11 percent of GDP during the 2010/11 fiscal year.¹ In parallel, the wage bill—one of the largest in Sub-Saharan Africa—increased further, following an unbudgeted 4.5 percent wage increase granted to civil servants in 2010. While capital expenditure commitments have been halved in recent months to offset the impact of lower SACU revenue, this was partly reversed by a supplementary budget in November 2010 to regularize capital expenditure overruns of about E350 million for a new airport project. As a result, the fiscal deficit (commitment basis) is expected to nearly double to about 13 percent of GDP in 2010/11, compared with 7.1 percent in the previous fiscal year. The government has been financing the deficit by issuing government bonds, drawing down its deposits at the central bank, and incurring domestic payment arrears on all expenditure items except for wages and utilities. The latest issuance of a 7-year bond in January 2011 for E750 million was heavily undersubscribed, which led the CBS to provide an emergency credit line of E620 million (2.3 percent of GDP) to the government to enable wage payments to civil servants in February 2011.
- 3. The fiscal crisis is starting to affect external stability (Figure 2 and 3). With an overvalued real exchange rate, weak export growth, and the decline in SACU transfers, the external current account balance widened to about 18½ percent of GDP in 2010. In addition, foreign direct investment and other financial flows remain stagnant. As a result, gross official reserves have been steadily declining since January 2010 and covered only about 250 percent of reserve money and 2½ months of imports at end-February 2011.
- 4. The large current account deficit has led to a contraction in reserve money and a subsequent deflationary impact. In addition, notwithstanding a significant reduction in policy rates throughout 2010, in line with the policy of the South African Reserve Bank, credit to the private sector increased only moderately, suggesting conservative lending policies by the banking system (Figure 4). Monetary aggregates expanded in line with nominal GDP.

-

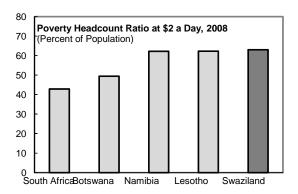
<sup>&</sup>lt;sup>1</sup> The fiscal year starts on April 1 and ends on March 31 of the following year.

Figure 1. Recent Economic Developments and Regional Comparison

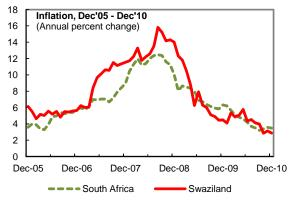
Growth has slowed down with a continuing downward trend...



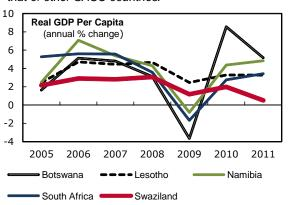
The poverty headcount remains high...



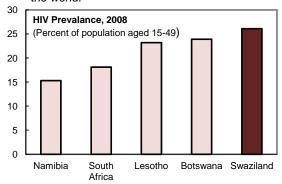
At present, inflation remains moderate in line with South Africa...



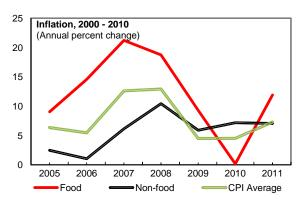
...and the growth performance remains lower than that of other SACU countries.



...with the highest incidence of HIV/AIDS in the world.



... but food prices are on the rise.



Source: Country authorities; World Development Indicators; and Fund staff estimates.

Figure 2. Fiscal Balance, Current Account Balance, and Gross International Reserves, 2006–11

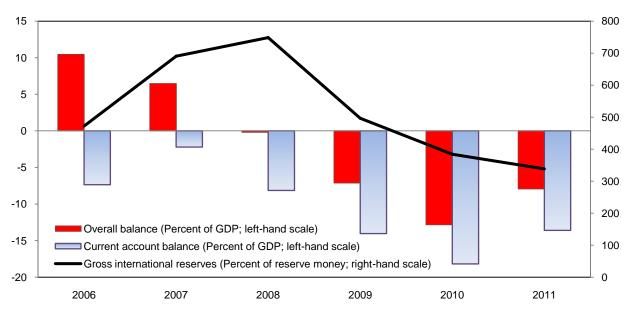
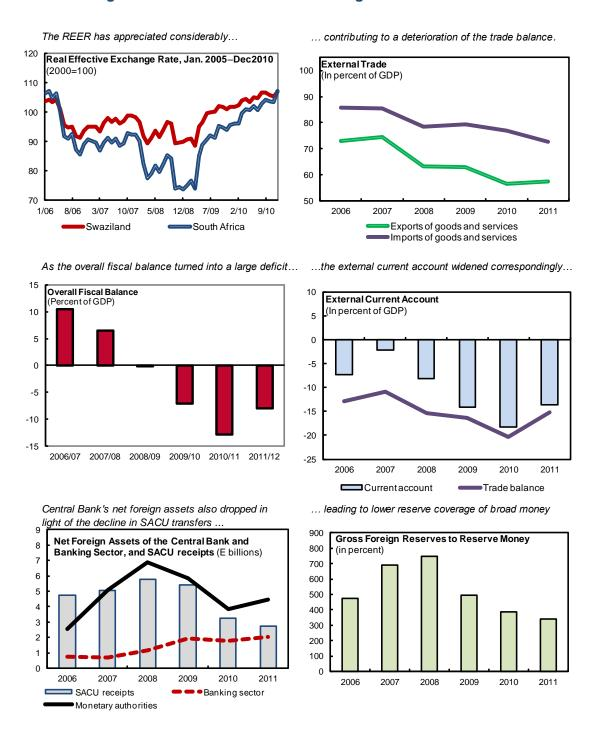


Figure 3. The Fiscal Crisis is Unfolding into an External Crisis

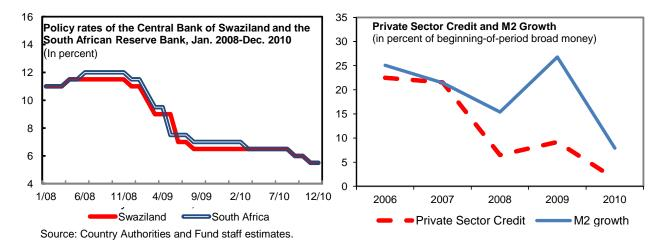


Source: Country Authorities, Information Notice System, and Fund staff estimates

Figure 4 Policy Rate of the Central Bank of Swaziland and Private Sector Developments

Notwithstanding continued monetary easing...

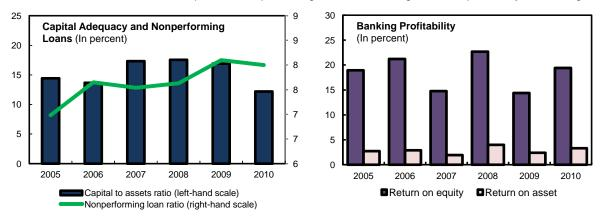
...monetary expansion has been moderate



5. Notwithstanding the fiscal crisis, banks continue to remain well-capitalized and profitable (Figure 5). Capital adequacy has fallen to about 12 percent in 2010, while the share of non-performing loans has declined somewhat to 8 percent. However, several banks are highly exposed directly to the government, and indirectly to civil servants. Further increases in domestic arrears could lead to a significant jump in non-performing loans. At the same time, non-bank financial institutions and their lending activities have been growing rapidly.

Figure 5. The Banking sector is weathering well the financial crisis

Banks remain well-capitalized, non-performing loans are declining, and bank profitability remains high.



Source: Country authorities and Fund staff estimates.

6. Poverty continued to decline over the last decade, albeit at a slow pace. According to the Swaziland Household Income and Expenditure Survey published in February 2011, the headline poverty count decreased by 6 percentage points to 63 percent in the nine years to 2009/10. Poverty remains mainly a rural phenomenon in Swaziland, with 89 percent of the poor living in rural areas.

#### II. THE STAFF-MONITORED PROGRAM

- 7. The authorities' Staff-Monitored Program (SMP) aims to build a strong track record of fiscal consolidation and structural reform to support the authorities' possible request for a formal Fund arrangement in late 2011. The SMP is driven by four main objectives: (i) reduce the deficit to below 3 percent of GDP by 2014/15, which will limit the debt-to-GDP ratio to around 35 percent; (ii) maintain the gross international reserves at a level sufficient to provide full coverage of reserve money plus 50 percent on average of domestic currency deposits in order to safeguard external sustainability; (iii) strengthen public finance management; and (iv) protect priority spending in order to continue to make progress towards achieving the United Nations Millennium Development Goals, including the fight against HIV/AIDS (Memorandum of Economic and Financial Policies (MEFP), ¶5). The SMP is in line with the government's Poverty Reduction Strategy and Action Program (PRSAP).
- 8. The medium term outlook remains broadly unchanged from the one presented in the staff report for the 2010 Article IV consultation. Only moderate growth is expected, averaging about 2 percent over the medium term. Inflation is projected to average 5 percent over the medium term. The external current account deficit is projected to decline in line with the fiscal adjustment path. Accordingly, the gross international reserve position would strengthen to about 5 months of import cover, while remaining above the full coverage of reserve money plus 50 percent of domestic currency deposits.

# A. Fiscal Policy

9. The 2011/12 budget promises to make significant progress in fiscal adjustment while safeguarding priority expenditures (Box 1). The draft budget presented to parliament on February 18, 2011 projects an increase in tax revenue of 23 percent, supported by optimistic assumptions on improvements in tax collections by the newly-established Swaziland Revenue Authority. In order to stick to more prudent assumptions, the authorities agreed to lower revenue projections in the Staff-Monitored Program. In addition, the fuel levy has been increased twice (10 and 15 cents per liter in February and March 2011, respectively; prior action), the sales tax on alcohol and cigarette (from 25 to 30 percent), and the removal of sales tax exemptions on various products and services such as mobile phone services (MEFP, ¶14). On the expenditure side, the adjustment will be mainly in the wage bill (see below). Furthermore, expenditures on goods and services will be reduced by 20 percent and allocations for current transfers and non-priority investment spending will be trimmed down.2 These revenue and expenditure measures will make it possible for the government to reduce the overall fiscal deficit to about 8 percent of GDP on a commitment basis. In addition, the government has committed to repaying all outstanding arrears by end-March 2012, implying that the fiscal deficit on a cash basis will rise to about 12 percent of

<sup>&</sup>lt;sup>2</sup> The increase in subsidies in FY 2011/12 is explained by one-off transfers to the Swaziland Revenue Authority and the Civil Aviation Authority, which are expected to be self-financed starting in FY 2012/13.

#### Box 1. Fiscal Measures in the 2011/12 Budget

The 2011/12 budget is predicated on a deficit of 7.9 percent of GDP (E 2.4 billion). This deficit is expected to be achieved through a set of revenue and expenditure measures. The table below summarizes the main changes compared to the 2010/11 budget.

On the revenue side, measures essentially focus on tax rates increases and removal of tax exemptions. Main tax rate adjustment will consist in a harmonization with rates applied in the region, notably in South Africa (fuel taxes, gambling taxes). Additionally, exemptions will be removed, notably on mobile phone communications, which will be taxed at the regular sales tax rate of 14 percent. Over the medium-term, a mild recovery in SACU transfers is also expected to generate additional revenue of 2 percent of GDP, which would occur once Swaziland has paid the amount due to the SACU pool.

On the expenditure side, the main adjustment will come from the wage bill. In nominal terms the wage bill goes from E4.9 billion to E4.2 billion, because of (i) a nominal wage bill cut of about E240 million, while protecting the poorest civil servants (ii) the end of the provision of E400 million for the EVERS program, which was paid in 2010/11 and is no longer due, and the remaining part (about E60 million) from cuts in other allocations. Overall these cuts, given the GDP increase for 2011/12, generate 3.6 percent of savings, while education and health expenditure is being protected. The continued decline in the subsequent years would largely come from the implementation of the EVERS program, together with a wage and hiring freeze. In addition, the authorities plan to limit the growth of capital spending and transfers, except, for the latter, a one-off increase, largely coming from setting-up the new Swaziland Revenue Administration. Further savings on goods and services will complement the measures on the wage bill.

Text Table 1. Swaziland: Summary of Measures for FY2011/12

Measures	E millions	%GDP	Comments
Revenue measures (+ = increase)	366	1.2	
Fuel tax	88	0.3	+ 25 cents as of December 2010, +10 cents as of Februay, +15 cents as of March 2011
Sales tax	170	0.6	
Mobile phone communications	67	0.2	Introduction of a 14 percent sales tax
Tobacco	5	0.0	Increased from 25 to 30 percent on importe tobacco
Alcohool	5	0.0	Increased from 25 to 30 percent on imported alcohool
Removal of tax exemptions	57	0.2	
Gaming tax	80	0.3	Gaming tax increased from 4.5 to 15 perce
Improvement in income tax compliance	29	0.1	
Expenditure measures (+ = increase)	-404	-1.4	
Goods and services	-198	-0.7	
Transfers and subsidies  Of which:	453	1.5	
Set-up of the revenue administration (SRA)	300	1.0	
Wage bill	-692	-2.3	
EVERS contribution	-400	-1.3	
Wages	-240	-0.8	
Allocations	-52	-0.2	
Capital spending	33	0.1	
Deficit in 2011/12	-2,373	-7.9	
Memorandum items:			
Nominal GDP in 2011/12	29,909	100.0	

GDP. Given the ongoing financing constraints, most of the arrears repayment will take place in the latter part of FY 2011/12, once external financing becomes available.

- The government is taking ambitious measures to cut the wage bill in FY 2011/12 (structural benchmark at end-May 2011). The wage bill will be cut by E240 million (34 percent of GDP) in nominal terms relative to the 2010/11 estimated outturn through a graduated wage cut affecting mainly the top-paid civil servants. While negotiations on the wage cut are still ongoing with parliamentarians and trade unions, the government has already implemented a 10 percent wage cut for cabinet ministers effective April 1, 2011. The government will also implement the Enhanced Voluntary Early Retirement Separation (EVERS) program with the goal of eliminating 7,000 civil service jobs by March 2012 (MEFP, ¶15). The government had already provisioned a one-off expense for the EVERS program of E400 million (1.3 percent of GDP), which will carry over to FY 2011/12. In addition, the government has implemented a wage and hiring freeze, eliminated a number of vacant positions, and stopped notch increases, which are expected to generate E55 million in savings (0.2 percent of GDP). Overall, these measures are expected to reduce the wage bill by about E700 million (2.3 percent of GDP) in FY 2011/12. The resulting fiscal space will be used by the authorities to support economic growth and poverty reduction, including by curbing the spread of HIV/AIDS, improving education, and helping to achieve the Government's objective of halving the poverty rate by 2015 (MEFP, ¶19).
- 11. The projected financing gap for 2011/2012 is expected to be closed with additional external budget support and privatization proceeds. The expected financing gap will be narrowed with the anticipated financial assistance from the African Development Bank, the World Bank, bilateral donors, and a possible Fund arrangement in late 2011. Additional financing is envisaged from the international tender of a second international mobile phone license and the privatization of Swazi Bank for which initial steps have already been taken (MEFP, ¶18). The mission has also advised the authorities to publish a schedule of bond issuances to facilitate the participation of banks, insurance companies and pension funds.<sup>3</sup>
- 12. Improvements in revenue administration by the Swaziland Revenue Authority (SRA) will strengthen revenue collections. The SRA became fully operational on January 1, 2011. Following the recommendations of the FAD technical assistance in January 2011, the SRA is elaborating a taxpayer compliance strategy, based on (i) improvements in the information system (new IT equipments, development of a tax registry, and a unique taxpayer identification number), and (ii) a focus on a "full service" Large Taxpayer Unit. The revenue collection effort will be further strengthened with the implementation of the Automated System for Customs Data (ASYCUDA) in March 2011. The SRA is also making significant progress in the preparations for the implementation of a VAT in April 2012, including by launching a tender for the implementation of the new Integrated Tax Administration Software. These tax administration efforts, together with additional tax measures and the elimination of tax exemptions, are projected to increase tax

<sup>&</sup>lt;sup>3</sup> The large increase in nonbank financing in FY 2011/12 reflects the larger expected participation of insurance companies and pension funds in the government's bond auctions.

revenue collections (excluding SACU receipts) by about 3 percent of GDP over the medium term. In addition, SACU transfers are expected to recover by over 2 percent of GDP over the medium term, absent a change in the SACU revenue-sharing formula. As a result, total revenue is projected to reach 32 percent of GDP by 2016/17, compared with 24.5 percent in 2010/11.

13. Following a second FAD technical assistance mission in February 2011, the authorities' public finance management (PFM) reforms will be based on the following four pillars: (i) Budget reporting and transparency: A cash flow monitoring committee has been established with the responsibilities to project and monitor all cash flows as well as to calculate the available cash balance. The Ministry of Finance website is under development, and the authorities will post on it the budget outlook, annual transparency reports, and the General Auditor reports on the budget starting April 1, 2011; (ii) Expenditure controls: All expenditures will be authorized centrally by the MOF. In this context, the Policy and Budgeting Committee, which divided up control of the budget between three ministries in the past, has been eliminated (prior action). Commitment registers, commitment plans and forecasts of resultant expenditure payments will be introduced: (iii) Budget process: The new Public Finance Management Act, expected to be submitted to Parliament by end-June, 2011, lays out the functions, duties and responsibilities of all budgetary institutions in the implementation of the budget. Additionally, the authorities will commence preparation of the budget earlier in the calendar year, a macro-fiscal unit will be created within the MOF and the coordination capacity of the Budget Directorate will be strengthened. The MOF will also adopt a more output- and performance-based framework for budget formulation; (iv) Overall PFM reform strategy: A high level steering committee will be established to design a Public Financial Management Reform Strategy which will facilitate the implementation of the FAR.

## **B.** Monetary and Financial Policy

- 14. Monetary policy aims at preserving a level of gross official reserves consistent with maintaining the credibility of the exchange rate parity of the lilangeni with the South African Rand. Accordingly, the policy rates will continue to follow those of the South African Reserve Bank (SARB). The central bank will continue to ensure external stability by keeping to an adequate level of gross official reserves in months of import cover and as a ratio to reserve money (MEFP, ¶22).
- 15. While banks are well capitalized, profitable and liquid, non-bank financial institutions (NBFIs) present some vulnerability. The authorities intend to take further measures to strengthen the regulation of non-bank financial institutions and address weaknesses in the supervision of Savings and Credit Cooperatives as well as other NBFI, including pension funds. These measures include the passage of the securities bill in December 2010 and the creation of the Financial Services Regulatory Authority (FSRA) expected to be operational by end-April 2011. These measures should establish a comprehensive regulatory framework for the nonbank financial supervision. The authorities remain vigilant about possible spillover effects of the fiscal crisis onto the financial system.

#### C. Structural Reforms

- 16. The government has resumed its 2004 privatization program, with the goal of attracting additional foreign direct investment into Swaziland and financing the budget. This will commence with the privatization of the sate-owned Swazi Bank expected by end-2011, with technical assistance from donors, and the launch of an international tender for a second mobile phone license. In addition, the government plans to transform the Central Transportation Administration into a state-owned enterprise with an independent budget audited annually, with a view to privatizing the company at a later stage.
- The authorities further plan to take measures to reduce the cost of doing business in Swaziland and improve the business climate. The envisaged public sector wage cuts are likely to put downward pressure on private sector wages, reduce unit labor costs, and thus improve competitiveness. The government is also considering reforms to facilitate the development of the private sector by adopting simpler rules, regulations and procedures to start, operate, and expand a business. The Companies Act passed in 2010 is expected to streamline licensing procedures considerably. The authorities are exploring additional incentives which would attract domestic investment as well as FDI, and are also studying ways to facilitate trade with neighboring countries. In addition, a growth diagnostic study and an economic diversification study will be conducted with assistance from the World Bank and the African Development Bank, respectively, to facilitate the Swaziland Investment Promotion Authority (SIPA)'s drive to promote FDI.

#### III. OBJECTIVES AND RISKS TO THE IMPLEMENTATION OF THE SMP

- 18. The main objective of the SMP is to establish a strong track record for a possible request for a formal Fund arrangement in late 2011. The SMP prepares for upper-credit tranche conditionality, in so far as the authorities will have implemented large revenue measures and a significant cut in recurrent expenditures to reduce the overall fiscal deficit by about 5 percent of GDP in FY 2011/12. The SMP is also going to make progress towards reducing domestic arrears and is expected to give a signal for donors to provide external budgetary support. On structural reforms, the SMP will put in place changes to legislation to improve public financial management, to transform the Central Transport Administration into a proper public enterprise with budget reporting requirements and oversight by the Ministry of Finance, changes in tax laws in line with Fund staff recommendations, and the submission to parliament of the VAT legislation. These measures should all contribute to the authorities' future adjustment efforts.
- 19. The SMP will be monitored through quantitative targets and structural benchmarks (MEFP, ¶31). The quantitative targets include ceilings on the total financing requirement of the central government, the net domestic assets of the central bank, and the stock of domestic and external arrears. They also include floors on the central government social expenditure and the stock of net international reserves of the central bank. The structural benchmarks cover key macrocritical measures. The SMP will have two assessments, one based on end-March 2011 targets and the second one based on end-June 2011 targets.

20. The main risks to the program stem from lack of political and social cohesion around the need for fiscal consolidation, and limited implementation capacity. These risks could result in a slower speed of fiscal adjustment, and accordingly a higher debt to GDP ratio over the medium term. These risks have been mitigated in the program by a set of prior acitons aimed at frontloading the fiscal adjustment while safeguarding pro-poor spending and improving transparency. In addition, the approval of the first assessment of the SMP will be conditional on implementing measures sufficient to achieve the targeted reduction in the wage bill by E240 million. Additional risks to the program could surface from a change in the SACU revenue sharing formula, currently being debated by SACU members. Such changes may require a redesign of the program to take into account revised projections for SACU revenue and the potential need for further fiscal adjustment. Finally, the implementation of recommendations of the forthcoming safeguards assessment mission during the SMP will provide additional assurances that the appropriate controls are in place at the central bank for a possible Fund arrangement.

### IV. STAFF APPRAISAL

- 21. The authorities' program promises to make significant progress towards the necessary fiscal consolidation in Swaziland. The 2011/12 budget demonstrates the resolve to address the fiscal crisis head on with a series of difficult revenue and expenditure measures that will permanently reduce Swaziland's dependence on SACU revenue. While the fiscal adjustment will necessarily have a negative impact on growth in 2011, the authorities' decision to relaunch the 2004 privatization program and improve the business climate will set the stage for a resumption of private-sector led growth over the long term.
- 22. The 2011/12 budget is appropriately ambitious, notwithstanding optmistic revenue assumptions. The goal to reduce the fiscal deficit to less than 8 percent of GDP is commendable. However, to achieve this goal, the authorities would be advised to rely less on improvements in tax administration, which may not materialize, and more on permanent expenditure cuts. In this context, the authorities' decision to move forward with a graduated wage cut is commendable, despite strong political opposition from the trade unions. The wage cut will not only alleviate the fiscal pressure on the budget; it will also strengthen competitiveness over the medium term. The authorities should press ahead to conclude negotiations with parliamentarians and trade unions at the earliest possible opportunity in order to secure the wage bill reduction, while protecting the lowest paid civil servants. The authorities are also encouraged to start their EVERS program as soon as possible, so as to secure additional savings on the wage bill over the medium term. The authorities should use the fiscal space created by these cuts to increase spending on education and health, given the need to curb the spread of HIV/AIDS, improve education, and make progress towards halving the poverty rate by 2015.
- 23. The financing of the budget for the first half of 2011 remains a significant challenge. Commercial banks' willingness to continue to finance the large government financing needs depends critically on the implementation of the government's fiscal adjustment roadmap and the transparency of fiscal operations. The authorities' intention to publish fiscal data on the MOF website on a regular basis will help in this regard. The government and the CBS are also encouraged to announce a yearly schedule of bond auctions with different maturities, which could

help banks, pension funds, and insurance companies to strengthen their participation through appropriate treasury management.

- 24. The staff-monitored program is also supported by measures to strengthen private-sector led growth. The relaunch of the 2004 privatization program is likely to bring in additional foreign direct investment and provide much-needed financing to the budget. The authorities' measures to lower the cost of doing business may provide additional incentives for private investment over the medium term.
- 25. The staff-monitored program provides a comprehensive approach to deal with current fiscal crisis. While there are significant risks to program implementation, those have been mitigated through a series of prior actions. If implemented satisfactorily, the program would establish a strong track record for the authorities' possible request for a formal Fund arrangement in late 2011.

Table 1. Swaziland: Selected Economic Indicators, 2009–16

	2009	2010_	2011	2012	2013 Projec	2014	2015	2016
		(noro	entage cha	ngoo: unl	•		tod)	
National account and prices <sup>1</sup>		(perc	entage cha	anges, uni	ess otherw	rise maica	iea)	
GDP at constant prices	1.2	2.0	0.5	1.5	2.5	2.5	2.5	2.5
GDP per capita at constant prices	1.4	2.4	0.9	1.9	2.9	2.9	2.9	2.9
GDP deflator	5.4	6.2	7.8	6.3	3.3	4.5	4.1	4.1
GDP at market prices								
(Emalangeni millions)	24,995	27,064	29,333	31,637	33,498	35,882	38,267	40,828
Consumer prices (average)	,	,,	,	- 1,	,	,	,	,
Headline	7.5	4.5	7.9	6.1	5.3	5.2	4.8	4.5
Underlying (excluding food)	5.9	7.2	6.8	6.1	5.3	5.2	4.8	4.5
External sector								
Average exchange rate								
(local currency per US\$)	8.4	7.6						
Nominal exchange rate change (– = depreciation) <sup>2</sup>	12.7	5.4						
Real effective exchange rate (– = depreciation) <sup>2</sup>	13.2	5.1						
Gross international reserves								
(months of imports)	3.9	2.6	2.9	3.4	4.1	4.9	5.0	4.9
(percent of reserve money)	496.5	383.8	338.1	264.4	225.6	204.0	207.0	204.8
Money and credit <sup>3</sup>								
Domestic credit to the private sector	10.1	2.0	8.4	7.8	5.9	7.1	6.6	6.7
Reserve money	38.3	-10.2	31.2	50.8	48.2	39.7	6.6	6.7
M2	26.8	7.9	8.4	7.9	5.9	7.1	6.6	6.7
Interest rate (percent) <sup>4</sup>	7.8	5.7						
National accounts				(percent of	of GDP)			
Gross capital formation	14.4	12.4	11.6	12.6	13.3	13.5	14.0	14.0
Government	8.9	7.1	6.3	7.2	7.9	8.1	8.6	8.6
Private	5.5	5.3	5.3	5.4	5.4	5.4	5.4	5.4
National savings	0.3	-5.8	-2.0	2.1	5.4	8.3	9.0	9.0
Government	3.9	-3.4	-1.7	2.8	5.8	7.1	7.9	7.9
Private	-3.6	-2.4	-0.3	-0.7	-0.4	1.2	1.1	1.1
External sector								
Current account balance								
(including official grants)	-14.0	-18.2	-13.6	-10.5	-7.8	-5.2	-5.0	-5.0
(excluding official grants)	-18.1	-18.6	-12.9	-9.6	-7.5	-5.2	-5.2	-5.2
External public debt	12.0	12.1	18.0	23.3	26.5	28.3	29.8	30.4
Central government fiscal operations 5								
Overall balance (commitment basis)	-7.1	-12.8	-7.9	-5.0	-2.9	-2.3	-2.2	-2.2
(excluding grants)	-7.6	-13.9	-8.8	-5.7	-3.6	-3.0	-2.9	-2.9
Revenue	35.7	24.5	25.8	27.1	29.4	30.5	31.6	32.1
Grants	0.5	1.1	0.9	0.7	0.7	0.7	0.7	0.7
Total expenditure and net lending	43.3	38.3	34.6	32.8	33.0	33.5	34.5	35.0
Public debt, gross	12.6	20.6	26.8	30.6	32.9	34.1	35.2	35.2
Public debt, net	-3.5	12.4	19.6	23.9	26.6	28.2	29.7	30.0

<sup>&</sup>lt;sup>1</sup> The official GDP numbers from 1994 to 2006 were significantly revised in 2007, and recently in 2008.

 $<sup>^{\</sup>rm 2}$  IMF Information Notice System trade-weighted; end of period.

 $<sup>^{\</sup>rm 3}$  Percent of beginning-of-period broad money; end-September for 2009.

<sup>&</sup>lt;sup>4</sup> 12-month time deposits rate.

 $<sup>^{\</sup>mbox{\tiny 5}}$  The fiscal year runs from April 1 to March 31.

Table 2. Swaziland: Fiscal Operations of the Central Government, 2009/10–16/17 <sup>1</sup> (Emalangeni millions)

2009/10 2010/11 2011/12 2012/13 2013/14 2014/15 2015/16 2016/17 Prog. Projections 9,222 Total revenue and grants 7,053 7,980 8,927 10,269 11,379 12,593 13,624 Revenue 9,102 6,757 7,715 8,702 10,030 11,124 12,312 13,343 Tax revenue 8,732 6,584 7,528 8,501 9,816 10,895 12,068 13,083 Taxes on income, profits, and capital gains 2,326 2,462 2,880 3,093 3,455 3,879 4,347 2,677 Taxes on goods and services 1,182 1,467 2,696 2,948 3,337 3,559 3,797 1,913 Taxes on international trade 5.209 2.630 2.881 2.865 3.711 4.035 4.556 4.861 of which: SACU receipts 5,192 2,630 2,881 2,865 3,711 4,035 4,556 4,861 Other taxes 15 25 57 61 65 69 74 79 Non-tax 370 173 187 201 214 229 244 260 Grants 120 296 265 225 239 255 281 281 **Budget support** 0 0 0 0 0 0 0 0 Project grants 120 296 265 225 239 255 281 281 Expenditures and net lending 11,038 10,596 10,353 10,534 11,267 12,234 13,433 14,539 Current expenditures 8,699 8,453 8,178 7,687 8,082 8,709 9,462 10,387 Wages and salaries 4,420 4,900 4,208 4,141 4,091 4,231 4,513 4,815 2,343 1,605 Goods and services 1.715 1,517 1.705 1,860 1,984 2.117 Subsides and transfer 1,705 2,006 2,334 2,698 1,723 1,618 2,071 1,445 Interest 213 220 382 496 581 611 630 756 Capital expenditure 2,656 2,143 2,176 2,847 3,186 3,524 3,971 4,153 Foreign financed 2,080 1,202 1,397 1,595 1,685 1,773 1,870 1,870 Domestic financed 576 941 778 1,252 1,500 1,751 2,101 2,283 Net lending -317 0 0 0 0 0 0 0 Exceptional Financing Transactions, Net 0 0 0 0 0 0 0 0 Overall balance (commitment basis) Including grants -1,816 -3,542 -2,373 -1,607 -998 -855 -840 -915 Excluding grants -3,838 -2,638 -1,936 -1,832 -1,237 -1,110 -1,121 -1,196 Accumulation of arrears 0 1,200 -1,200 0 0 0 0 0 Overall balance (cash basis) -1,816 -2,342-3,573-1,607-998 -855 -840 -915 Financing 2 2,342 2,250 610 840 915 1,816 850 855 External financing (net) 2 1,432 625 1,080 981 610 855 840 915 Domestic financing (net) 385 1,718 1,170 -130 0 0 0 0 Monetary Sector 285 1,848 0 0 0 100 0 0 Non-Monetary Sector 100 -130 1,070 -130 0 0 0 0 Privatization proceeds 0 0 0 0 0 0 0 0 Errors and omissions/financing gap 2 0 0 0 0 0 1,324 756 388 Memorandum item: Primary balance, including grants -3,322 -1,603 -1.991-1.111 -417 -244 -210 -159 Central government debt (gross) 2 3,204 9,217 9,836 11,217 12,443 13,700 14,610 4.479

<sup>&</sup>lt;sup>1</sup> The fiscal year runs from April 1 to March 31.

<sup>&</sup>lt;sup>2</sup> Financing gap assumed to be covered through foreign financing, which is included in the calculations of the stock of debt.

Table 3. Swaziland: Fiscal Operations of the Central Government, 2009/10–16/17 <sup>1</sup> (percent of GDP)

2009/10 2010/11 2011/12 2012/13 2013/14 2014/15 2015/16 2016/17 Prog. Projections Total revenue and grants 36.1 25.5 26.7 27.8 30.1 32.4 32.8 31.2 35.7 24.5 25.8 32.1 Revenue 27.1 29.4 30.5 31.6 Tax Revenue 34.2 23.8 25.2 26.5 28.8 29.9 31.0 31.5 Taxes on income, profits, and capital gains 9.1 8.9 10.5 9.0 9.0 9.1 9.5 10.0 Taxes on goods and services 4.6 5.3 6.4 8.4 8.6 9.1 9.1 9.1 Taxes on international trade 20.4 9.5 9.6 8.9 10.9 11.1 11.7 11.7 of which: SACU receipts 20.4 9.5 9.6 8.9 10.9 11.1 11.7 11.7 Other taxes 0.1 0.1 0.2 0.2 0.2 0.2 0.2 0.2 Non-tax 1.5 0.6 0.6 0.6 0.6 0.6 0.6 0.6 Grants 0.5 1.1 0.9 0.7 0.7 0.7 0.7 0.7 0.0 0.0 **Budget support** 0.0 0.0 0.0 0.0 0.0 0.0 Project grants 0.5 1.1 0.9 0.7 0.7 0.7 0.7 0.7 43.3 38.3 33.0 34.5 35.0 Expenditures and net lending 34.6 32.8 33.5 Current expenditures 34.1 30.6 27.3 24.3 25.0 23.9 23.7 23.9 Wages and salaries 17.3 17.7 14.1 12.9 12.0 11.6 11.6 11.6 Goods and services 9.2 6.2 5.0 5.0 5.1 5.1 5.1 5.1 Subsides and transfers 6.8 6.5 5.9 6.9 4.5 5.0 5.5 6.0 Interest 8.0 8.0 1.3 1.5 1.7 1.7 1.6 1.8 Capital expenditure 10.4 7.8 7.3 8.9 9.3 9.7 10.2 10.0 Foreign financed 8.2 4.4 4.7 5.0 4.9 4.9 4.8 4.5 Domestic financed 2.3 3.4 2.6 3.9 4.4 4.8 5.4 5.5 Net lending -1.2 0.0 0.0 0.0 0.0 0.0 0.0 0.0 Exceptional Financing Transactions, Net 0.0 0.0 0.0 0.0 0.0 0.0 0.0 0.0 Overall balance (commitment basis) -2.2 Including grants -7.1 -12.8 -7.9 -5.0 -2.9 -2.3 -22 **Excluding grants** -2.9 -7.6 -13.9 -8.8 -5.7 -3.6 -3.0 -2.9 Accumulation of arrears 0.0 4.3 -4.0 0.0 0.0 0.0 0.0 0.0 Overall balance (cash basis) -7.1 -8.5 -11.9 -2.9 -2.3 -2.2 -2.2 -5.0 Financing <sup>2</sup> 7.1 8.5 7.5 2.3 2.2 2.2 2.6 1.8 External financing (net) 2 5.6 2.3 3.6 1.8 2.3 2.2 2.2 3.1 Domestic financing (net) 1.5 6.2 3.9 -0.4 0.0 0.0 0.0 0.0 Monetary Sector 1.1 6.7 0.3 0.0 0.0 0.0 0.0 0.0 Non-Monetary Sector 0.4 -0.5 3.6 -0.4 0.0 0.0 0.0 0.0 Privatization proceeds 0.0 0.0 0.0 0.0 0.0 0.0 0.0 0.0 Errors and omissions/financing gap 2 0.0 0.0 4.4 2.4 1.1 0.0 0.0 0.0 Memorandum items: -12.0 Primary balance, including grants -6.3 -6.7 -3.5 -1.2 -0.7 -0.5 -0.4 Central government debt (gross) 2 12.6 20.6 26.8 30.6 32.9 34.1 35.2 35.2

<sup>&</sup>lt;sup>1</sup> The fiscal year runs from April 1 to March 31.

<sup>&</sup>lt;sup>2</sup> Financing gap assumed to be covered through foreign financing, which is included in the calculations of the stock of debt.

Table 4. Swaziland: Monetary Accounts, 2009–16 <sup>1</sup> (Emalangeni millions; unless otherwise indicated)

	2009	2010	2011	2012	2013	2014	2015	2016
		_			Projec	tions		
	I. Depository Corporation Survey							
Net foreign assets	7,763	5,629	6,534	7,570	9,276	11,160	12,055	12,744
Net domestic assets	-50	2,693	2,492	2,164	1,031	-119	-280	-182
Claims on central government (net)	-4,238	-2,192	-1,118	-1,068	-1,068	-1,068	-1,068	-1,068
Claims on private sector	6,086	6,207	6,729	7,256	7,682	8,227	8,773	9,360
Other items (net)	-2,323	-2,006	-3,312	-4,324	-5,901	-7,584	-8,311	-8,820
Broad money	7,713	8,323	9,026	9,734	10,307	11,041	11,774	12,563
Currency in circulation <sup>2</sup>	328	358	451	487	515	1,656	1,766	1,884
Deposits	7,386	7,965	8,574	9,248	9,792	9,385	10,008	10,678
			I	I. Cent	ral Bank			
Net foreign assets	5,828	3,840	4,476	5,351	6,926	8,908	9,653	10,182
Gross reserves	6,479	4,496	5,198	6,129	7,750	9,791	10,595	11,187
Net domestic assets	-4,523	-2,668	-2,939	-3,032	-3,490	-4,107	-4,533	-4,720
Claims on central government (net)	-4,107	-2,283	-1,746	-1,721	-1,721	-1,721	-1,721	-1,721
Claims on private sector	12	13	15	15	15	15	15	15
Claims on commercial banks	2	3	5	5	5	5	5	5
Other items (net) <sup>3</sup>	-431	-403	-1,217	-1,336	-1,794	-2,411	-2,837	-3,023
Reserve money	1,305	1,171	1,537	2,318	3,436	4,800	5,119	5,462
Memorandum items:	(12–month percentage change; unless otherwise indicated)					ndicated)		
Reserve money	38.3	-10.2	31.2	50.8	48.2	39.7	6.6	6.7
M2	26.8	7.9	8.4	7.9	5.9	7.1	6.6	6.7
Credit to the private sector	10.1	2.0	8.4	7.8	5.9	7.1	6.6	6.7
M2-to-GDP ratio (in percent)	30.9	30.8	30.8	30.8	30.8	30.8	30.8	30.8
Money multiplier (broad money/reserve money)	5.9	7.1	5.9	4.2	3.0	2.3	2.3	2.3
Credit to the private sector (in percent of GDP)	24.3	22.9	22.9	22.9	22.9	22.9	22.9	22.9
Velocity (GDP/broad money)	3.2	3.3	3.3	3.3	3.3	3.3	3.2	3.2
Gross international reserves to reserve money (in percent)	496.5	383.8	338.1	264.4	225.6	204.0	207.0	204.8
Gross international reserves minus reseve money,								
in percent of domestic currency deposits	70.1	41.7	42.7	41.2	44.1	53.2	54.7	53.6

Sources: Swazi authorities; and Fund staff estimates and projections.

1 End of period.

2 Excludes rand in circulation.

3 Including valuation changes.

Table 5. Swaziland: Balance of Payments, 2009–16 (US\$ millions; unless otherwise indicated)

(	, -				<u>,                                      </u>			
	2009	2010	2011	2012	2013	2014	2015	2016
					Projec	ctions		
Current account	-416.1	-652.1	-493.4	-388.1	-290.8	-198.1	-192.9	-204.6
Trade balance	-121.8	-408.6	-277.3	-208.9	-170.7	-141.9	-137.8	-167.4
Exports, f.o.b.	1,667.2	1,763.5	1,811.0	1,825.7	1,860.0	1,919.5	1,968.9	2,076.5
Imports, f.o.b	-	-2,172.0	-	-2,034.6		-	-2,106.8	-2,243.9
Of which: oil	288.8	372.6	420.4	427.8	437.4	450.7	463.2	480.0
Services (net)	-363.8	-321.9	-271.3	-234.8	-208.4	-165.6	-168.1	-161.4
Income (net)	-123.2	-7.9	8.1	16.5	26.2	36.4	29.2	31.9
Of which: interest on public debt	-21.5	-23.0	-25.8	-36.4	-45.3	-47.8	-52.7	-59.5
Transfers	192.7	86.3	47.1	39.1	62.1	73.0	83.9	92.3
Official transfers	119.3	14.6	-25.4	-34.8	-12.0	-2.6	6.8	10.1
Other transfers	73.4	71.7	72.5	73.9	74.1	75.6	77.1	82.2
Capital and financial account	469.8	389.4	580.2	366.4	441.9	391.0	233.8	195.6
Capital account	-4.0	32.0	40.0	39.0	38.1	37.3	36.7	37.7
Financial account	473.8	357.4	540.1	327.4	403.9	353.6	197.2	157.9
Foreign direct	58.9	84.8	83.4	60.7	60.7	45.2	37.5	39.3
Portfolio investment	116.7	23.8	18.1	18.5	18.5	18.9	19.3	20.6
Other investment	298.2	248.8	438.6	248.2	324.7	289.6	140.4	98.1
Medium and long-term Of which:	293.4	238.5	440.6	249.6	325.6	311.0	160.4	97.4
Public sector (net)	-31.2	-45.4	211.9	72.3	138.8	66.0	13.5	-30.2
Disbursements	0.0	154.9	255.7	127.5	211.9	155.4	118.2	91.4
Amortization	-31.2	-200.3	-43.8	-55.2	-73.1	-89.4	-104.7	-121.6
Short-term	4.8	10.3	-2.0	-1.4	-0.9	-21.4	-20.0	0.7
Errors and omissions	-55.1	0.0	0.0	0.0	0.0	0.0	0.0	0.0
Overall balance	-1.5	-262.6	-66.2	-21.7	151.2	192.9	40.9	-9.0
Financing								
Net international reserves of the monetary authorities (– = increase)	1.5	262.6	-86.8	-108.7	-179.3	-215.0	-81.0	-59.6
Exceptional financing	0.0	0.0	0.0	0.0	0.0	0.0	0.0	0.0
Financing gap	0.0	0.0	152.9	130.4	28.2	22.1	40.0	68.6
Memorandum items:				(percent	of GDP)			
Current account	-14.0	-18.2	-13.6	-10.5	-7.8	-5.2	-5.0	-5.0
Trade balance	-4.1	-11.4	-7.6	-5.7	-4.6	-3.8	-3.6	-4.1
Capital and financial account	0.0	0.0	0.0	0.0	0.0	0.0	0.0	0.0
Overall balance	0.0	-7.3	2.4	2.9	4.8	5.7	2.1	1.4
Official grants	4.0	0.4	-0.7	-0.9	-0.3	-0.1	0.2	0.2
Gross International Reserves			<u> </u>			4	4	=
(US\$ millions) 1	878	596	643	716	857	1,032	1,067	1,127
(months of imports)	3.9	2.6	2.9	3.4	4.1	4.9	5.0	4.9
National currency per US dollar	8.4	7.6						

<sup>&</sup>lt;sup>1</sup> Including the new SDR allocation of US\$ 65.4 million in 2009.

## **Appendix I—Letter of Intent**

Mr. Dominique Strauss-Kahn Managing Director International Monetary Fund (IMF) Washington, DC, USA March 29, 2011

Dear Mr. Strauss-Kahn:

### **RE: LETTER OF INTENT FOR AN IMF STAFF-MONITORED PROGRAMME**

Following several years of improved economic performance, the economy of the Kingdom of Swaziland has been hard-hit by the global economic crisis. Economic activity has slowed owing to a significant reduction in exports. In addition, fiscal pressures have mounted because of a sharp decline in revenues from the Southern African Customs Union (SACU) as well as structural imbalances in the budget. Medium-term prospects remain uncertain. Fiscal consolidation will take time, and our export potential may be negatively affected by possible removal of trade preferences (textile, preferential prices for sugar exports to the European Union), and the accession by Asian countries to similar preferences.

Against this background, Government has adopted policies, described in the attached Memorandum of Economic and Financial Policies (MEFP), for the period January 2011 to June 2011, which will make the first steps towards fiscal consolidation, while preserving developmental and poverty-reduction objectives. These policies complement the recent budget and are in line with our medium-term Fiscal Adjustment Roadmap (FAR), as well as our Poverty Reduction Strategy and Action Program (PRSAP).

In support of these policies, Government hereby requests a six-month Staff-Monitored Program, which could pave the way to a formal Fund arrangement later in 2011. Government will take any additional measure that may become necessary to maintain its fiscal consolidation objectives. Government will consult with IMF staff, at its own initiative or whenever the Managing Director of the IMF requests such a consultation, on the adoption of these measures and in advance of any revisions to the policies contained in the MEFP, in accordance with the IMF's policies on such consultations. Government will provide IMF staff with information related to progress made in implementing the program, as described in the Technical Memorandum of Understanding (TMU). The fiscal program for 2011/12 under the Staff-Monitored Program differs from the budget submitted to Parliament because Government plans a prudent execution of the budget based on available funds and in line with more conservative revenue projections recommended by the IMF. The budget also did not include the planned 5 percent reduction in the wage bill, which will further

reduce the fiscal deficit and the proportion of spending going to the recurrent government Budget.

This letter of intent is signed by the Minister of Finance and the Governor of the Central Bank of Swaziland on behalf of Government after approval by Cabinet. Government authorizes the IMF to publish this letter, the attached MEFP and TMU, and the related staff report, including placement of these documents on the IMF website, subject to Fund policy on the removal of potentially market-sensitive information.

Yours sincerely,

/s/

/s/

Majozi Sithole Minister of Finance Government of Swaziland

Martin G. Dlamini Governor Central Bank of Swaziland

#### Attachment 1 – Memorandum of Economic and Financial Policies

1. This memorandum sets out Swaziland's economic and financial policies for the period January 2011-June 2011, for which Government is seeking a six month IMF Staff-Monitored Program (SMP). The program is anchored on two main objectives: (a) restoring fiscal sustainability and thus external sustainability; and (b) sustaining poverty reduction efforts, including by promoting a private-sector-led growth. The proposed SMP supports these development objectives as follows: (i) it aims to achieve macroeconomic stability through an orderly fiscal adjustment that addresses the permanent reduction in SACU revenues; (ii) it focuses on raising non-SACU revenues and improving public expenditure and financial management to focus the budget on key priority sectors, in particular the education and health sectors; and (iii) it seeks to accelerate structural reforms in order to increase productivity and competiveness which would facilitate higher economic growth. The program also protects the vulnerable by putting a floor on critical social expenditures, including on HIV/AIDS.

#### I. RECENT ECONOMIC DEVELOPMENTS

- 2. Swaziland's recovery from the global economic crisis is being slowed down by the decline of some sectors and macroeconomic imbalances. Real GDP growth in 2010 is estimated to have been higher than in 2009 (2 percent vs. 1½ percent), but remains below the precrisis level (about 3 percent on average). These lower growth performances reflect a marked decline in textile and wood pulp exports and a prolonged drought in 2009. As a result, the external current account is expected to have deteriorated significantly, from about 14 percent of GDP in 2009 to about 18 percent in 2010. Against this background, inflation has dropped from 7½ percent in 2009 to 4½ percent (year-on-year) in 2010, reflecting a moderate increase in food prices and falling international fuel prices.
- 3. The fiscal deficit is projected to reach about 13 percent of GDP in 2010/11 due to the decline in SACU revenues and historically high levels of expenditure. This deterioration can be largely explained by one of the highest public sector wage bills in Sub-Saharan Africa (close to 18 percent of GDP in 2010/11), and a sharp decline in SACU receipts from 20½ percent of GDP in 2009/10 to 9½ percent in 2010/11. Government anticipates this loss to be permanent, on current assumptions. Government has not been in a position to raise enough financing for the 2010/11 budget and has accumulated around E900 million in outstanding domestic payment arrears (3½ percent of GDP) at end-December 2010.
- 4. The major vulnerability to the financial system in Swaziland stems from weakly supervised nonbank financial institutions (NBFIs), but efforts are underway to establish a regulatory system for these institutions. Otherwise, the financial sector has weathered the global economic crisis relatively well, and banks are well capitalized, profitable and liquid.

#### II. POLICIES UNDER THE SMP

### A. Fiscal Policy

- 5. Government has defined several fiscal objectives, in line with its Fiscal Adjustment Roadmap (FAR), which provide a guiding medium-term framework.
  - Objective 1: To reduce the deficit to below 3 percent of GDP by 2014/15.
    Government intends to reduce expenditure over the medium term to a level consistent with a sustainable revenue stream. In this regard, Government will continue to reduce total expenditure (by cutting non-priority spending and the wage bill), and raise revenue through tax adjustments (such as introducing VAT and harmonizing some tax rates with South Africa) and through revenue administration improvements.
  - Objective 2: To maintain the debt-to-GDP ratio at less than 40 percent over the medium term. Beyond this threshold, Swaziland risk of debt distress would rise rapidly.
  - Objective 3: To strengthen public institutions in support of the FAR. By doing
    so, Government initially intends to (i) improve expenditure control, including by
    strengthening the role of the Ministry of Finance (MOF), which will have the core
    responsibilities for elaborating, implementing and monitoring the budget and its
    execution; and (ii) improve the ease and lower the cost of doing business in
    Swaziland.
  - Objective 4: To continue making progress towards development objectives, including the United Nations Millennium Development Goals, and especially in the fight against HIV/AIDS.

### **Measures Taken During the Fiscal Year 2010/11**

- 6. Because the level of expenditure is the main source of fiscal imbalance, Government has reduced in-year expenditure to contain the overall fiscal deficit in 2010/11 to E3.6 billion (13 percent of GDP) including arrears. The measures include:
  - Cutting capital projects by around 30 percent. Capital expenditures have been reduced from E2½ billion to 2 billion.
  - Stopping overtime and introducing a hiring and wage freeze over the next three fiscal years. On the wage bill, Government has terminated non-statutory overtime pay (saving around E10 million) and implemented a hiring and wage freeze.
- 7. All new expenditure commitments have been stopped from November 15, 2010 until the end of the 2010/11 fiscal year, except in the areas of education and health. This measure

is expected to save at least E200 million in the 2010/11 budget (around ¾ percent of GDP). Government has covered the additional cost (E350 million) incurred in November 2010 from the ongoing construction of the new Sikhuphe Airport by reducing commitments in other non-priority investment spending.

- 8. Some tax rates have been increased in line with those in the SACU region, and Government has taken major steps towards strengthening tax administration. The following changes have been adopted: (i) the fuel levy was increased by 50 cents per liter in three stages: first by 25 cents per liter for gasoline and diesel in November 2010; second by 10 cents per liter in February 2011; and third by 15 cents per liter in March 2011. This increase will yield around E100 million (¼ percent of GDP) in additional revenue annually. (ii) Excise duties on alcohol and cigarettes have been raised in line with the SACU region. (iii) The sales tax base has been broadened by removing exemptions on several products and services, including mobile phone services, which will now be taxed at the standard rate of 14 percent. Furthermore, the sales tax on tobacco and alcohol has been increased from 25 to 30 percent. Overall these measures are expected to raise around E150 million (½ percent of GDP). These tax measures are being supported by the establishment of the Swaziland Revenue Authority (SRA) and the introduction of a Large Taxpayer Unit in January 2011.
- 9. Government has initiated the transformation of the Central Transportation Administration (CTA) into a public enterprise with its independent board and finances by June 2011 (structural benchmark). The CTA has become a significant drain on the budget, with transfers of around E400 million (1½ percent of GDP) in 2010/11. Government has reduced this allocation to around E300 million in 2011/12 and intends to strengthen the monitoring of the CTA in the new fiscal year. Government will also submit legislation to Parliament in June 2011 to transform the CTA into a public enterprise (structural benchmark). As such, the CTA will be subject to quarterly reporting, and annual audited reporting. This is expected to improve the financial situation of the company and enhance transparency and accountability.
- 10. Immediate public financial management (PFM) reforms focus on strengthening expenditure controls. The MOF and the Central Bank have established a Cash-Flow Monitoring Committee with the responsibility of projecting and monitoring all cash inflows and outflows, and calculating the cash balance available for expenditures to be authorized centrally by the MOF. This Cash-Flow Monitoring Committee meets on a weekly basis. In addition, a commitment register has been set up in all ministries and departments, and commitments will be reported to the MOF on a monthly basis to help ensure compliance with budget allocations (structural benchmark). Thus, all priority expenditure will be authorized centrally by the MOF. Over the medium term, Government will continue to implement PFM reforms and the MOF will be restructured by establishing units to develop tax policy and to coordinate and improve debt management.
- 11. In addition, the new Public Financial Management Bill will be submitted to Parliament by end-June 2011 (structural benchmark). It lays out the functions, duties, and responsibilities of all budgetary institutions in the implementation of the budget. Proposed measures in the Bill include: adopting the International Public Sector Accounting Standards (IPSAS) across ministries; and consolidating expenditure reporting using IPSAS with the compilation and publication of

quarterly budget execution reports with commentary on changes in revenue and expenditure against the approved budget; and timely production of final accounts (within three months of the end of the fiscal year).

- 12. The budget process has also been strengthened, with the core budget functions centralized with the MOF to ensure that fiscal policy objectives are met. Government has entrusted the MOF with all the powers to effectively design, implement, and monitor the budget process, including the capital budget, by disbanding the Planning and Budget Committee (PBC), as of 15 November, 2010 (prior action). The PBC has been replaced with bilateral discussions between the MOF and line ministries and departments. The Minister of Finance will have sole responsibility for setting binding expenditure ceilings for all line ministries and budget institutions. The Ministry of Economic Planning and Development and the Ministry of Public Service and Information will continue to advise the MOF on the appropriate expenditure allocations, but will not authorize such expenditures.
- 13. **Government is aware of the rapid accumulation of domestic arrears**. In this context, the MOF issued a budgetary circular on November 11, 2010, to instruct all line ministries and departments to begin reporting outstanding invoices to the Ministry of Finance on a monthly basis. Government is committed to clearing all domestic arrears accumulated in 2010/11 by end-March 2012.

## The 2011/12 Budget: the First Full Year of Fiscal Consolidation

- 14. The 2011/12 Budget is a prudent one and makes further progress towards mediumterm targets set in the FAR. The main fiscal objective is to reduce the deficit to less than E2,373 million (around 8 percent of GDP), while preserving expenditure on education and health. It will be achieved through the full-year impact of increases in gambling tax and the fuel levy, the extension of the sales tax to mobile phone (and other) services at a rate of 14 percent, and higher sales tax rates on alcohol and tobacco (increasing from 25 to 30 percent), which will be effective in the first quarter of the fiscal year 2011/12. Transfers from the SACU revenue pool are projected to be E2,881 million. Overall, fiscal revenue, excluding grants is expected to raise around E7,715 million.
- 15. Government is committed to reducing the wage bill by 5 percent annually (E 240 million). The 2011/12 Budget already incorporates the wage and hiring freeze announced earlier, stopping notch increases (saving E25 million), as well as a reduction in allocations for travel and communication allowances (saving E30). Government also intends to reverse the 4.5 percent increase in wages granted in August 2010 through a staggered wage reduction to generate E240 million to the 2011/12 Budget and has engaged politicians and trade unions in negotiations to effect the reversal. As an upfront measure, Government agreed to cut the salaries of Cabinet ministers by 10 percent on March 22, 2011, and has made a public announcement to that effect. This will also reduce allowances for Cabinet ministers, which are a function of basic pay. The outcome of the negotiations with politicians and trade unions will be discussed at the time of the first assessment of the Staff-Monitored Program. The approval of the first assessment will be conditional on implementing measures sufficient to achieve the targeted reduction in the wage bill by E240 million in 2011/12 (structural benchmark for end-May 2011). Together with the steps

already taken in 2010/11, Government expects these measures to reduce the wage bill by nearly E700 million to around E4,200 million (14 percent of GDP). In addition, goods and services and transfers will be rationalized, including through initiating steps to transform the CTA into a public enterprise. Overall, Government spending will be capped at E10,534 million in 2011/12. Over the medium term, the wage and hiring freeze will continue to remain in place, while the Enhanced Voluntary Early Retirement Separation (EVERS) packages will start yielding some positive savings on the wage bill.

- 16. Following the recommendations of the IMF technical assistance on revenue administration, Government will formulate a comprehensive taxpayer compliance strategy by September 30, 2011. To facilitate tax compliance, a comprehensive taxpayer registry will be developed covering all SRA operations with a single taxpayer identification number for each business unit. The SRA will also continue to make preparations for the introduction of the VAT scheduled for 1 April, 2012, including by submitting legislation to Parliament by end-June 2011 (structural benchmark).
- 17. PFM reforms will continue, with the improvement of the MOF website to strengthen fiscal transparency, and the development of a PFM action plan, based on IMF technical assistance recommendations, by June 2011. Government will post the medium-term policy statement, the Treasury Annual Report, the annual report on public enterprises, budget documentation for Parliament and the quarterly Budget Execution Report, starting April, 2011. Government will introduce amendments to the Audit Act by September 30, 2011, which will cover the following areas: (i) expand the Auditor General's auditing activities to include local Governments and public enterprises; (ii) apply the auditing standards of the International Organization of Supreme Audit Institutions (INTOSAI); and (iii) speed up the auditing of accounts to within 6 months following the end of the fiscal year. Government will also adopt an action plan, by September 30, 2011, to implement strategic PFM reforms.
- 18. Government's domestic resources are not expected to be sufficient to cover the overall Government deficit. In particular, the financing gap is expected to be about E1½ billion. Government will seek additional external resources from donors to cover this financing gap. In parallel, exceptional financing may also come from the issuance of a second mobile network license and the privatization of Swazi Bank. Government has already taken steps towards the privatization of Swazi Bank and has approached consulting firms to provide an assessment.
- 19. Fiscal space created by containing spending and identifying new sources of tax revenue will be used to finance programs that best support economic growth and poverty reduction. These resources will be directed at curbing the spread of HIV/AIDS, improving education, and helping to achieve Government's objective of halving the poverty rate by 2015. In this regard, Government has agreed to monitor the level of education and health expenditure under the Staff-Monitored Program, as indicated in the attached Technical Memorandum of Understanding. The efficiency of public spending will also be strengthened by improving the selection of investment projects. This will help underscore Government's commitment to prioritize projects in the areas of education, health, and infrastructure and help fulfill capital commitments in

a timely manner. The implementation rate of capital spending will steadily increase, as project approval becomes dependent on a clear implementation schedule.

#### **Medium-Term Reforms**

- 20. Over the medium term, the expenditure and tax measures envisaged in the FAR are projected to yield savings of around 6 percent of GDP. The projected savings are as follows: (i) a wage and hiring freeze, coupled with a steady reduction in the number of civil servants (2 percent of GDP); (ii) cuts in goods and services (1 percent of GDP); (iii) continued improvements in tax administration (1 percent of GDP); (iv) introducing VAT at a rate of 14 percent, to be implemented in 2012/13 (1 percent of GDP); and (v) revisiting tax policy with the aim of broadening the tax base through the removal of tax exemptions and the introduction of additional taxes (1 percent of GDP).
- 21. Growth will be led by the private sector, with Government providing a stable and attractive economic environment through: (i) sound macroeconomic management; (ii) a conducive investment climate; and (iii) a sound financial system. These measures will complement the Poverty Reduction Strategy and Action Program (PRSAP), adopted in 2007, which defines Government's strategy to halve the poverty rate by 2015.

### B. Monetary, Exchange, and Financial Sector Policies

- 22. Objective 1: Preserving the viability of the fixed exchange rate system with gross reserves covering at least 3 months of imports and 200 percent of reserve money. Swaziland is part of the Common Monetary Area (CMA) with Namibia, Lesotho, and South Africa. The peg of the lilangeni at par to the rand has facilitated transactions with South Africa and helped maintain low inflation, which is expected to stabilize at around 5 percent over the medium term, broadly in line with inflation in South Africa. The Central Bank will maintain its monetary policy in line with that in South Africa in order to avoid any instability in the monetary and financial markets. The objective set on the level of gross international reserves will also go beyond the basic requirement of reserve money coverage. Setting the coverage at a level to cover reserve money fully as well as 50 percent of domestic currency deposits in commercial banks is in line with international best practice and will provide resources for contingencies, should unexpected stress on banks materialize. The coverage is expected to be largely achieved through the fiscal consolidation. However, the Central Bank will consider additional actions on reserve requirements in the event of an immediate and/or temporary need.
- 23. Objective 2: Raising the debt ceiling to provide additional financing resources to the budget and to develop financial markets. Deepening the money and capital markets is a key priority for Government. Indeed, owing to the limited availability of instruments to absorb excess liquidity, the Central Bank introduced Central Bank of Swaziland (CBS) paper with 182 days maturity in January 2011 to complement the existing 28-day and 56-day CBS bills and Government 91-day treasury bills already in the market. Government has amended the law defining the domestic debt ceiling to raise it to 25 percent of GDP from November 15, 2010 (prior action). Bonds will be issued to help finance the budget deficit for the remainder of 2010/11 and 2011/12.

- 24. Objective 3: Strengthening the surveillance of non-bank financial institutions. Government passed the Financial Services Regulatory Authority Bill in 2010 to help address weaknesses in the supervision of savings and credit cooperatives (SACCOs), and other non-bank financial institutions (NBFIs), including pension funds. To maximize its effectiveness, the bill will be implemented swiftly. A separate Securities Act enacted in December 2010 provides guidelines to improve the regulatory framework of the stock market and is expected to boost private sector investment by increasing the number of available investment instruments. Government has also requested assistance from the IMF to strengthen the surveillance of the financial sector.
- 25. Based on the forthcoming IMF safeguard, the Central Bank will develop an action plan to address all necessary measures to strengthen internal control systems. The recommendations of the safeguards assessment of the Central Bank will be the subject of the first assessment under the Staff-Monitored Program scheduled for May 2011.

## C. Improving Productivity and the Business Climate

- 26. In order to strengthen private sector competitiveness, Government is pursuing a National Export Strategy (NES) to: (i) expand the export base with a focus on key areas such as food, forestry, horticulture, tourism and information technology; (ii) enhance market access through product branding and improved quality; (iii) improve trade facilitation through the establishment of strong public-private partnerships (PPPs); and (iv) restart the privatization process.
- 27. Government is committed to improving the business climate in order to attract increased private sector investment and create employment opportunities to reduce the high level of unemployment. To this end, Government is pursuing reforms that will make it easier to start, operate, and expand businesses. Government has already implemented a competition framework through the Competition Act and is in the process of streamlining licensing arrangements. Government is also considering incentives for FDI to enter the domestic market and exploit the comparative advantage held in commercial agriculture (sugar, cassava, cotton) and some niche agricultural areas (canned fruit, juice concentrates, and vegetables). Small claims courts will be established to strengthen investment protection for investors and reduce the backlog in court cases. An independent regulator will be set up to oversee competition in the telecommunications and information technology sector. In light of Swaziland's proximity to South Africa, Government will intensify efforts to take advantage of this large market as a way of developing the manufacturing industry through lower unit labor costs and a favorable investment climate for FDI. Efforts will also be made to further harmonize trade standards with those of South Africa to facilitate trade. The tight monitoring of public wages, as well as a prudent fiscal policy will preserve labor costs and reduce the cost of doing business in Swaziland.
- 28. Government will redouble its efforts to implement the 2004 privatization program. As a first step, preparations will be made to begin privatizing Swazi Bank in late 2011. Government will also shortly offer for sale a second network license to increase competitiveness in the telecommunications sector, reduce the cost of doing business and increase access to communication services for those on the lowest incomes.

29. On the basis of these reforms, the medium-term growth profile is premised on the implementation of macroeconomic and structural reforms aimed at increasing competitiveness and achieving diversification. Real GDP growth is expected to decelerate from a projected 2 percent in 2010 to ½ percent in 2011 on account of the sizeable fiscal adjustment in 2011/12, but then rise to average 2½ percent per annum over the medium term. Growth will be underpinned by an expansion in private sector activities, complemented by public investment in health, education, and infrastructure.

#### III. RISKS AND CONTINGENCY PLANS

30. Although there are signs of a regional and global recovery, some downside risks to the program remain. These risks relate to the pace of the global and regional economic recovery, and, a reduction in tariff rates due to trade liberalization and/or the creation of a SADC customs union as well as possible changes in the SACU revenue sharing formula, which is currently under discussion. If such risks were to materialize, Government, in close consultation with IMF staff, stands ready to take additional measures, while safeguarding social spending to ensure the achievement of a sustainable fiscal position and prevent a destabilizing reduction of gross international reserves.

### IV. PROGRAM MONITORING

- 31. The Staff-Monitored Program will have two assessments, one based on end-March 2011 targets and the second one based on end-June 2011 targets. Completion of the first and second assessments of the Staff-Monitored Program will be based on the observance of quantitative targets (Table 1) through end-March 2011 and end-June 2011, respectively, and a set of prior actions and structural benchmarks (Table 2). All prior actions have been completed. The variables monitored as quantitative targets are defined in the Technical Memorandum of Understanding (TMU).
- 32. Government is committed to ensuring that the program remains on track, and has set up a monitoring team, chaired by the Ministry of Finance, to monitor implementation. The monitoring team includes representatives of the Central Bank, the Swaziland Revenue Authority, and the Treasury.

Table 1. Swaziland: Indicative Targets, 2010-11

	2010							
	Dec.	Mar.	Jun.	Sep.	Dec.			
	Actual	Program		Projectio	ns			
Indicative targets:					_			
		(Emal	angeni millions)					
Ceiling on the total financing			,					
requirement of the central government 1,2	2,633	3,510	584	1,569	2,553			
Ceiling on the net domestic assets								
of the Central Bank of Swaziland <sup>2</sup>	-2,668	-1,796	-1,977	-2,758	-2,938			
Floor on the central government social expenditures <sup>3</sup>	2,118	2,824	770	1,551	2,496			
Ceiling on the stock of domestic arrears	900	1,200	1,200	800	400			
	(US\$ m				millions)			
Floor on the stock of net international								
reserves of the Central Bank of Swaziland <sup>2</sup>	548	437	476	600	639			
Ceiling on the stock of external payments arrears <sup>4</sup>	0	0	0	0	0			
Memorandum items:								
Net disbursements 1,2								
General budget support	0.0	0.0	40.0	75.0	100.0			
Debt service payments	142.5	190.0	52.5	105.0	157.5			
	(Emalangeni millions)							
SACU receipts <sup>1</sup>	2,138	2,630	720	1,440	2,160			

Sources: Ministry of Finance and Development Planning; Central Bank of Swaziland; and Fund staff estimates.

1 Values are cumulative from April 1st (beginning of the fiscal year).

2 Definitions and program adjusters are specified in the TMU.

3 Includes spending on the spending of the

<sup>&</sup>lt;sup>4</sup> Continuous indicative target

Table 2. Swaziland: Prior Actions and Structural Benchmarks under the Staff-Monitored Program

Prior Actions	Macroeconomic Rationale	Status
Tax Increases		
Increase levy on gasoline, and diesel, to generate E 100 million in additional revenue on an annual basis	To achieve immediate revenue increases	Done on March 15, 2011
Expenditure Cuts		
Stop all new budget commitments, except for health and education, for the remainder of 2010/11	To stem expenditure overruns and achieve immediate expenditure cuts	Done on November 16, 2010
Budget process		
Abolish the Planning and Budget Committee.	To give Ministry of Finance the sole responsibility for elaborating, monitoring and executing the budget.	Done on March 7, 2011
Financing		
Change the ceiling of domestic debt from E 1 billion (4 percent of GDP) to 25 percent of GDP (about E 6.7 million)	Reduce liquidity risks	Done on November 15, 2010
Benchmarks	Macroeconomic Rationale	Test Date
Expenditure Cuts		
Implement measures to cut the public wage bill by E240 million in nominal terms for the 2011/12 Budget.	To restore fiscal sustainability	end-May 2011
Public Financial Management Submission to Parliament of the Public Financial	Strengthening PFM processes is key to	end-June 2011
Management Bill	strenghten the control fo the Ministry of Finance over the budget.	
Establish a commitment register in all ministries and departments and report commitments on a monthly basis to the Ministry of Finance (for the current month and within budget allocations).	Improve expenditure controls and limit budget overruns to make progress toward restoring fiscal and debt sustainability.	end-March 2011
Submission to Parliament of legislation to convert the Central Transport Administration into a proper public enterprise with budget reporting requirements and oversight by the Ministry of Finance.	Rationalize expenditures to make progress toward restoring fiscal and debt sustainability	end-June 2011
Tax Policy		
Submission to Parliament of amendments to the Income Tax Order, in line with Fund staff recommendations.	Adjust tax policy to make progress toward restoring fiscal and debt sustainability.	end-April 2011
Submission to Parliament of amendments to the Finance Act, in line with Fund staff recommendations.	Adjust tax policy to make progress toward restoring fiscal and debt sustainability.	end-June 2011
Submission to Parliament of the VAT legislation	Improve efficiency of the tax system to make progress toward restoring fiscal and debt sustainability.	end-June 2011

## Attachment 2 - Technical Memorandum of Understanding

1. This memorandum sets forth the understandings between Government of Swaziland and the IMF staff regarding the definitions of the quantitative targets and benchmarks for the Staff-Monitored Program (SMP), as well as the respective reporting requirements. These targets and benchmarks are reported in Table 1 and 2 of Government's Memorandum of Economic and Financial Policies (MEFP).

### A. Ceiling on the Total Financing Requirement (TFR) of the central Government

- 2. **Definition.** The central Government includes the central administration and all district administrations. The total financing requirement of the central Government is defined as net credit to Government from the banking system (that is, the Central Bank of Swaziland and the commercial banks) plus holdings of treasury bills and other Government securities by the domestic nonbank sector and by foreigners. For program monitoring purposes, the financing requirement will be calculated as the change from end-December 2010 of net credit to Government by the banking system and of holdings of treasury bills and other Government securities by the domestic nonbank sector and by foreigners. In particular, the calculation of the financing requirement shall include changes in (i) balances held in the privatization account or balances of other accounts into which proceeds from the sale of public enterprises are deposited; (ii) the amount of outstanding treasury bills issued by the Central Bank of Swaziland for monetary policy purposes; and (iii) the balance of Government deposit account used by the Central Bank of Swaziland to sterilize reserve money absorbed by monetary policy operations. The calculation of the financing requirement shall exclude changes in balances held in any account into which revenues collected by the customs department are held pending their transfer to the SACU revenue pool. External debt service, amortization, disbursements and external grants will be calculated at an exchange rate of E 7 per US\$.
- 3. **Supporting material**. The Central Bank of Swaziland will provide the monetary survey and other monthly monetary statistics, as well as a table showing the details of all Government financing operations from the nonbank public, both domestic and foreign, on a monthly basis and within 30 days of the end of the month. The following information will be presented as memorandum items in the monetary survey: (i) the outstanding balances in the privatization account or accounts; and (ii) details of any monetary operations with treasury bills and other Government securities, including changes in Government deposits as a result of such operations. The Central Bank of Swaziland will also provide a table showing the details of Government debt by type and holder. The Ministry of Finance will provide detailed monthly budget operation reports and tax arrears reports.

### B. Ceiling on the Stock of Net Domestic Assets of the Central Bank of Swaziland

4. **Definition**. The net domestic assets (NDA) of the Central Bank of Swaziland are defined as the difference between reserve money (currency in circulation plus total bank deposits at the Central Bank) and NFA (as defined in paragraph 5). The NDA thus includes net claims by the Central Bank of Swaziland on Government (loans, treasury bills and other Government securities

purchased less Government deposits), claims on banks, and "other items net" (other assets, other liabilities, and the capital account).

- 5. **Definition**. The net foreign assets (NFA) of the Central Bank of Swaziland are defined as foreign assets minus foreign liabilities, and include all foreign claims and liabilities of the Central Bank. The values of all foreign assets and liabilities will be calculated in U.S. dollars at the end of each quarter using the program exchange rates.
- 6. **Supporting material**. The Central Bank of Swaziland will provide detailed data on its balance sheet on a monthly basis within 30 days of the end of the month. The Central Bank will also provide a table of selected monetary indicators covering the major elements of its balance sheet on a weekly basis.

#### C. Floor on the Stock of Net International Reserves of the Central Bank of Swaziland

- 7. **Definition**. The net international reserves (NIR) are defined as the Central Bank of Swaziland's liquid, convertible foreign assets minus its convertible foreign liabilities. Pledged or otherwise encumbered assets, including, but not limited to, assets used as collateral or as guarantee for third-party external liabilities are excluded from reserve assets. Reserve assets include cash and balances held with banks, bankers' acceptances, investments, foreign notes and coins held by the Central Bank of Swaziland, Swaziland's reserve position in the Fund, and SDR holdings. Reserve liabilities include nonresident deposits at the Central Bank of Swaziland, use of IMF credit, and any other liabilities of the Central Bank to nonresidents. The stock of NIR at the end of each quarter is defined in U.S. dollars and will be calculated using the program exchange rates.<sup>1</sup>
- 8. **Supporting material**. The Central Bank of Swaziland will provide data on its NIR on a monthly basis within one week of the end of the month. The NIR data will be provided in a table showing the currency breakdown of the reserve assets and reserve liabilities of the Central Bank of Swaziland converted into U.S. dollars and lilangeni at the program exchange rates.

## D. Ceiling on the Stock of External Payments Arrears

- 9. **Definition**. During the period of the arrangement, the stock of external payments arrears of the public sector (central Government, Central Bank of Swaziland, and all enterprises with majority state ownership) will continually remain zero. Arrears on external debt-service obligations include any nonpayment of interest and/or principal *in full and on time* falling due to all creditors.
- 10. **Supporting material**. Details of arrears accumulated on interest and principal payments to creditors will be reported within one week from the date of the missed payment.

<sup>&</sup>lt;sup>1</sup> Program cross exchange rates are: South African rand per US\$: 7; US\$ per pound sterling: 1.5; US\$ per euro: 1.3.

## **E.** Ceiling on Domestic Arrears

- 11. **Definition**: Domestic arrears are overdue payment obligations of the central Government other than external payment arrears, including on wages and salaries, pensions, transfers, domestic interest, goods and services, obligations arising from court cases, legally established compensation claims, and tax refunds. Payments on wages and salaries, pensions, transfers, court-established obligations, and compensations are in arrears when they remain unpaid for more than 45 days beyond their due date. Domestic interest payments are in arrears when the payment is not made on the due date. Payments for goods and services are deemed to be in arrears if they have not been made within 30 days of the date of invoice, or—if a grace period has been agreed—within the contractually agreed grace period.
- 12. **Supporting material**: Information regarding domestic arrears is to be compiled in monthly reporting of invoices received and paid by all ministries to the Treasury according to the MOF Budget Circular CF/51. The audits will be completed and data will be submitted to IMF staff within 30 days of the end of each month.

### F. Floor on the Central Government Social Expenditures

- 13. **Definition**: There will be a floor on the central Government social expenditures. The observance of this floor is an indicative target. Social expenditures comprise spending on the following programs: school feeding program, old age pension, and HIV/AIDS. The details of the targets for 2010-11 are indicated in the table below.
- 14. **Supporting material**: Data on social spending will be compiled by the Ministry of Finance and will be provided on a quarterly basis, to be submitted no later than six weeks after the end of each reporting period.

Swaziland: Social Expenditures, 2010-11

Swazilarid: Social Experiorures, 2010–11							
	2010		2011				
	Dec.	Mar.	Jun.	Sep.	Dec.		
	Actual	Est.	Target	Benchma	rks		
	(Emalangeni millions)						
Social Expenditures	2,118	2,824	770	1,551	2,496		
Education	1,500	2,000	480	970	1,625		
Health	525	700	250	500	750		
Other	93	124	40	81	121		

# G. Adjusters

- 15. The quantitative targets specified under the program are subject to the following adjusters:
- Southern African Customs Union Revenues. The program targets for the NIR in any quarter will be adjusted upward by the amount of Southern African Customs Union (SACU)

receipts above Fund staff projections outlined in Table 1 of the MEFP. The program targets for NDA and TFR in any quarter will be adjusted downwards by the amount of SACU receipts above Fund staff projections outlined in Table 1 of the MEFP. **Supporting material**: The Central Bank of Swaziland will provide data on SACU receipts on a quarterly basis within the first month of the quarter.

- Budgetary Support net of Debt Service.<sup>2</sup> The ceilings on NDA and TFR will be adjusted downward (upward) by the full amount of the delayed (advanced) budgetary support, net of debt service, relative to the programmed schedule specified in Table 1 of the MEFP. The floor on the NIR of the Central Bank of Swaziland will be adjusted upward (downward) by the full amount of the delayed (advanced) budgetary support, net of debt service, relative to the programmed schedule specified in Table 1 of the MEFP. Supporting material: Data on budget support and debt service will be compiled by the Ministry of Finance and will be provided on a quarterly basis, to be submitted no later than six weeks after the end of each reporting period.
- Payment of Arrears. The ceilings on NDA and TFR will be adjusted downward (upward) by the full amount of the excess (shortfall) in payments of arrears relative to the programmed stock levels specified in Table 1 of the MEFP. The floor on the NIR of the Central Bank of Swaziland will be adjusted downward (upward) by the full amount of the excess (shortfall) in payment of arrears relative to the programmed stock levels specified in Table 1 of the MEFP. Supporting material: Data on domestic arrears will be compiled by the Ministry of Finance and will be provided on a monthly basis, to be submitted no later than 30 days after the end of each month.

<sup>&</sup>lt;sup>2</sup> General budget support consists of grants and concessional loans received by the central Government for financing its overall policy and budget priorities.

### INTERNATIONAL MONETARY FUND

### KINGDOM OF SWAZILAND

# **Staff-Monitored Program – Informational Annex**

Prepared by the African Department (In consultation with other departments)

April 4, 2011

- **Relations with the Fund.** Describes financial and technical assistance by the IMF and provides information on the exchange rate system.
- **JMAP Bank-Fund Matrix of Actions**. Describes the priorities and main activities of the IMF and the World Bank Group, and areas of cooperation in their work with the Swazi authorities.
- Statistical Issues. Assesses the quality of statistical data.
- Social and Demographic Indicators. Provides an overview of key social indicators.

Contents	Page
I. Relations with the Fund	3
II. Swaziland: Bank–Fund Joint Management Action Plan	7
III. Swaziland: Statistical Issues Appendix	8
IV. Swaziland: Table of Common Indicators Required for Surveillance	9
V. Swaziland: Social and Demographic Indicators	10

#### V. RELATIONS WITH THE FUND

(As of February 28, 2011)

I. Membership Status: Joined: September 22, 1969.		Article VIII
II. General Resources Account:	SDR Million	Percent Quota
Quota	50.70	100.00
Fund holdings of currency (Exchange Rate)	44.15	87.07
Reserve Tranche Position	6.56	12.94
III. SDR Department:	SDR Million	<b>Percent Allocation</b>
Net cumulative allocation	48.28	100.00
Holdings	44.41	91.97

IV. Outstanding Purchases and Loans: None

V. Latest Financial Arrangements: None

VI. Projected Payments to Fund 1/

(SDR Million; based on existing use of resources and present holdings of SDRs):

	Forthcoming				
	2011	2012	2013	2014	2015
Principal					
Charges/Interest	0.01	0.02	0.02	0.02	0.02
Total	0.01	0.02	0.02	0.02	0.02

<sup>&</sup>lt;sup>1/</sup> When a member has overdue financial obligations outstanding for more than three months, the amount of such arrears will be shown in this section.

VII. Implementation of HIPC Initiative: Not Applicable

VIII. Implementation of Multilateral Debt Relief Initiative (MDRI): Not Applicable

IX. Implementation of Post-Catastrophe Debt Relief (PCDR): Not Applicable

## X. Exchange Rate Arrangement

The lilangeni (plural: emalangeni) is pegged at parity to the South African rand, which—alongside the lilangeni—is also legal tender. The intervention currency is the U.S. dollar; exchange rates for the U.S. dollar are based on the floating middle rate of the South African rand against the U.S. dollar. The rate on February 28, 2010 was E1 = US\$0.143599. Swaziland maintains an exchange restriction subject to approval under Article VIII arising from a 33.33 percent limit for advance payments for the import of certain capital goods.

#### XI. Article IV Consultation

The last Article IV consultation was concluded on January 10, 2011. In concluding the consultation, In view of Swaziland's rapidly deteriorating fiscal position, Executive Directors stressed the need for urgent fiscal consolidation along with structural reforms in key areas to help achieve fiscal sustainability over the medium term, boost economic growth, and preserve external stability.

XII. Technical Assistance, 2000–10

Department	Purpose	Date of delivery	Beneficiary Agency
FAD	Revenue administration	February 2011	MoF <sup>6</sup>
	Public Financial Management	February 2011	MoF
	Revenue administration	March 2007	MoF
	Modernizing the Ministry of Finance	May 2009	MoF
LEG	Drafting of legislation on FIU	January 2004	CBS <sup>7</sup>
	Exchange Control Regulations	April 2007	CBS
	Exchange Control Regulations	April 2007	CBS
	Follow up on AML/CFT	December 2007	CBS
LEG/MCM (MFD)	Review legal and supervisory frameworks for AML/CFT	March 2004	CBS
	Follow mission on legislative drafting/FIU	May 2004	CBS
MCM (MFD)	Strengthening the CBS, including monetary and foreign exchange operations, the payment system, and banking supervision	February 2011	CBS
	Strengthening the CBS, including monetary and foreign exchange operations, the payment system, and banking supervision	February 2003	CBS
	Development of the government securities market, and the strengthening monetary and foreign exchange operations	June-July 2003	CBS
	Structure of NBFI supervision under FIRST Initiative-funded TA	October 2003	CBS
	Workshop for Senior Bank Supervisors in East and Central Africa	July 2004	CBS
	Foreign exchange operations and foreign exchange reserves management	January 2005	CBS
MCM(MFD)	Long-term TA on reserves management	Oct. 2005-April 2006	CBS
	Central bank accounting, central bank organization and financial sector supervision	November 2005	CBS
	Supervision of saving and credit cooperatives	April 2007	CBS
	Bank supervision, follow-up	August 2007	CBS
	Insurance and pension funds supervision	September 2007	CBS
	Supervision of insurance companies	November 2007	CBS
	Insurance supervision	January 2008	CBS

<sup>&</sup>lt;sup>6</sup> Ministry of Finance.

<sup>&</sup>lt;sup>7</sup> Central Bank of Swaziland.

Department	Purpose	Date of delivery	Beneficiary Agency
	Review Payment System	March 2008	CBS
	Monetary operations, bank supervision, and forex	April 2008	CBS
	Insurance supervision	April 2008	CBS
	Insurance supervision	June 2008	CBS
	Insurance supervision	July 2008	CBS
	Insurance supervision	November 2008	CBS
	Insurance supervision	February 2009	CBS
	Payments system Regional Advisor	February 2009	CBS
	Insurance supervision	April-May 2009	CBS
STA	Balance of Payment statistics	September 2010	CBS
	Participation in GDDS	July 2002	MoF
	Government Finance Statistics	July 2003	MoF
	Balance of payments statistics/GDDS Project for Anglophone Africa	October 2003	CBS
	Government Finance Statistics/GDDS Project for Anglophone Africa	October 2003	MoF
	Government Finance Statistics/GDDS Project for Anglophone Africa	June 2004	MoF
	National Accounts Statistics/GDDS Project for Anglophone Africa	July 2004	CSO <sup>8</sup>
	Consumer Prices Index/GDDS Project for Anglophone Africa	October 2004	CSO
	Monetary Statistics/GDDS Project for Anglophone Africa	November 2004	CBS
	Consumer Prices Index/GDDS Project for Anglophone Africa	January 2005	CSO
	National accounts statistics/GDDS Project for Anglophone Africa	April 2005	CSO
	Balance of payments statistics/GDDS Project for Anglophone Africa	May 2005	CBS
	Consumer Prices Index/GDDS Project	May 2005	CSO
STA	Consumer Prices Index/GDDS Project for Anglophone Africa	September 2005	CSO
	Balance of payments statistics/GDDS Project for Anglophone Africa	October 2005	CBS
	Government Finance Statistics/GDDS  Project for Anglophone Africa	November 2005	MoF
	National accounts statistics/GDDS Project for Anglophone Africa	October 2006	CSO

\_

<sup>&</sup>lt;sup>8</sup> Central Statistical Office.

Department	Purpose	Date of delivery	Beneficiary Agency
	Balance of payments statistics/GDDS Project for Anglophone Africa	March 2006	CBS
	Consumer Prices Index/GDDS Project for Anglophone Africa	March 2006	CSO
	Monetary Statistics/GDDS Project for Anglophone Africa	March 2006	CBS
	Consumer Prices Index/GDDS Project for Anglophone Africa	July 2006	CSO
	Balance of payments statistics and External Debt/GDDS Project for Anglophone Africa	November 2006	CBS
	Consumer Prices Index	June 2007	CSO
	National accounts statistics/GDDS Project for Anglophone Africa	July 2007	CSO
	Money and Banking Statistics/GDDS Project for Anglophone Africa	November 2007	CBS
	Government Finance Statistics/GDDS Project for Anglophone Africa	July 2008	MoF
	National Accounts Module mission/GDDS Project for Anglophone Africa	October 2008	CSO
	National accounts statistics/GDDS Project for Anglophone Africa	March 2009	CSO
	Money and Banking Statistics/GDDS Project for Anglophone Africa	May 2009	CBS

# VI. SWAZILAND: BANK-FUND JOINT MANAGEMENT ACTION PLAN

Title	Products	Mission Date 1	Delivery Date <sup>1</sup>
	A. Mutual Information on Relevant	t Work Program	
The World Bank work program in the next 12 months	Country Partnership Strategy	Consultation Workshop (Q2 of 2010)	Q3 of 2011
	Development Policy Operation	Identification (Q4 2010)	Q4 of 2011
	Rural Sector Review JSDF-financed rural development pilot project	,	Q3 of 2011 2010-2014
The Fund work			2010-2014
program in the next 12 months	African Department Assessments of the Staff Monitored Program (SMP)  Discussion on a follow-up IMF- supported program Technical Assistance	May-11 Sep-11 Sep-11	Jun-11 Nov-11 Nov-11
	Safeguards Assessment Revenue Administration follow-up	Apr-11 Dec-11	Mar-12
	B. Requests for Work Progra		111011111
Fund request to	Di Roqueste foi Trenk i regit		
Bank	Public Expenditure Review (PER) Update Debt Management Performance Assessment (DePMA) Cooperate on structural reforms in the context of the discussions on an SMP		Q2 of 2012 March-2011
Bank request to Fund	Periodic macro updates Cooperate on SMP design in the context of the discussions on structural reforms		(continuous)
	C. Agreements on Joint Products	and Missions	
Joint products in next 12 months	Bank staff to participate in IMF missions to assess the SMP.		May-11 Sep-11

<sup>&</sup>lt;sup>1</sup> Dates are tentative. Years are calendar years

## VII. SWAZILAND: STATISTICAL ISSUES APPENDIX

(As of December 16, 2010)

#### I. Assessment of Data Adequacy for Surveillance

**General**: Data provision has some shortcomings, but is broadly adequate for surveillance. Staff's analysis was affected by shortcomings in certain areas, including the national accounts and the external sector. The authorities provide available data to the Fund with a lag of one to three months, except for the national accounts, international trade data and the international investment position, which are reported irregularly.

**Real sector statistics**: STA GDDS missions have resulted in significant improvements in the **national accounts**. Current and constant price (base = 2000) GDP estimates are now available from both the production and expenditure approaches. These new estimates have not yet been published, as there are still some shortcomings concerning the treatment of Southern African Customs Union revenue. The authorities are planning the first labor force survey with support from the World Bank/GDDS project.

The **consumer price index** was significantly revised in May 2007 in the context of the GDDS initiative, incorporating improvements in compilation methodology, market basket coverage, flexibility for introducing new pricing outlets and new varieties of products, and enhanced processing capabilities. Four new geographical indices, as well as a national index, with updated market basket weights, are now available. Monthly consumer price data are published by the Central Statistical Office (CSO) with a one-month lag.

Monetary and financial statistics: Although some progress was achieved in the reporting of data on the other depository corporations (ODCs), quality problems remained, particularly in the areas of classification and sectorization. The majority of the ODCs reported various degrees of difficulty in providing accurate data to the Central Bank of Swaziland (CBS). Furthermore, the institutional coverage of the depository corporations' survey is limited, as it covers only the CBS and the commercial banks. Recently the CBS has started to include the Swaziland Building Society into the monetary data backdated to December 2006. The credit and savings cooperatives, representing about 8 percent of the deposits of the commercial banks, are still outside the deposit corporations' survey.

**External sector statistics**: Annual balance of payments statistics are compiled by the CBS according to a methodology consistent with the fifth edition of the *Balance of Payments Manual (BPM5)*. However, shortcomings in the timeliness and availability of trade data impart a certain degree of uncertainty to external sector statistics and surveillance. The CSO publishes data on foreign trade on a quarterly basis, but the lack of sufficient computer resources results in long lags in the production of trade data, especially regarding imports. Further actions are required to improve the accuracy and reliability of external sector data.

## **II. Data Standards and Quality**

Participant in the General Data Dissemination System (GDDS) since February 11, 2003.

No data ROSC is available.

#### III. Reporting to STA

The CBS reports monetary and financial statistics to STA regularly, although the timeliness of data could be improved. Balance of payments and international investment position data are published in *International Financial Statistics (IFS)* and in the *Balance of Payments Yearbook*.

## VIII. SWAZILAND: TABLE OF COMMON INDICATORS REQUIRED FOR SURVEILLANCE

(As of December 20, 2010)

	Date of latest observation	Date received	Frequency of Data <sup>7</sup>	Frequency of Reporting <sup>7</sup>	Frequency of Publication <sup>7</sup>
Exchange Rates	Feb 11	Mar11	М	D	D
International Reserve Assets and Reserve Liabilities of the Monetary Authorities <sup>1</sup>	Dec 10	Feb 11	M	М	М
Reserve/Base Money	Dec 10	Feb 11	М	M	М
Broad Money	Dec 10	Feb 11	М	M	М
Central Bank Balance Sheet	Dec 10	Feb 11	М	M	М
Consolidated Balance Sheet of the Banking System	Dec 10	Feb 11	М	М	М
Interest Rates <sup>2</sup>	Feb 11	Mar11	М	М	D
Consumer Price Index	Feb 11	Mar11	М	M	М
Revenue, Expenditure, Balance and Composition of Financing <sup>3</sup> – Central Government	Jan 11	Mar 11	M	М	М
Stocks of Central Government and Central Government-Guaranteed Debt <sup>5</sup>	Jan 11	Mar 11	А	А	А
External Current Account Balance	2009	Sep 10	А	Α	А
Exports and Imports of Goods and Services	2009	Sep 10	Q	А	А
GDP/GNP	2009	Sep 10	А	A 2/ 3/	А
Gross External Debt	2010	Mar 11	А	А	А
International Investment Position <sup>6</sup>	2006	Nov 09	А	А	А

<sup>&</sup>lt;sup>1</sup>Any reserve assets that are pledged of otherwise encumbered should be specified separately. Also, data should comprise short-term liabilities linked to a foreign currency but settled by other means, as well as the notional values of financial derivatives to pay and to receive foreign currency, including those linked to a foreign currency but settled by other means.

<sup>&</sup>lt;sup>2</sup> Both market-based and officially-determined, including discount rates, money market rates, rates on treasury bills, notes and bonds.

<sup>&</sup>lt;sup>3</sup> Foreign, domestic bank, and domestic nonbank financing.

<sup>&</sup>lt;sup>4</sup> The general government consists of the central government (budgetary funds, extra budgetary funds, and social security funds) and state and local governments.

<sup>&</sup>lt;sup>5</sup> Including currency and maturity composition.

<sup>&</sup>lt;sup>6</sup> Includes external gross financial asset and liability positions vis-à-vis nonresidents.

<sup>&</sup>lt;sup>7</sup> Daily (D), weekly (W), monthly (M), quarterly (Q), annually (A), irregular (I); and not available (NA).

10

IX. SWAZILAND: SOCIAL AND DEMOGRAPHIC INDICATORS

Area (sq. km.)	17,364	Population Density (per sq. km)	65.47
Population		Health	
Total population (million)	1.2		
Population growth rate (percent)	1.5	Population per physician (2000)	5,675
Life expectancy at birth (years)	46	Public health expenditure (percent of GDP)	2.5
Infant mortality rate per thousand	58.8		
Urban Population (percent of total)	24.4	HIV prevalence rate (ages 15-49, 2000)	27.7
Population younger than 15 (percent of total population)	•••		
GDP per capita (US\$)	2,432	Education	
Access to safe water (2000)		Adult literacy rate (percent)	86.5
Percent of total population	59	Primary school enrollment	
Urban		(2005, percent)	75
Rural			
		Poverty Indicators	
Labor Statistics (thousands)			
Labor Force	338	Share of income, lowest 20 percent (percent)	
		GINI Index (2006)	50.4
Formal Employment (2006)	92		
Private Sector	65		
Public Sector	28		

Sources: International Financial Statistics; World Bank, World Development Indicators, April 2009, UNAIDS, 2006, 2006 Report on the Global Aids Epidemic; and national authorities. Data refer to 2008, unless otherwise indicated.